#### **UNITED STATES** SECURITIES AND EXCHANGE COMMISSION

Washington, D.C. 20549

FORM 10-K/A (Amendment No. 1)

■ ANNUAL REPORT PURSUANT TO SECTION 13 OR 15(D) OF THE SECURITIES EXCHANGE ACT OF 1934

For the fiscal year ended December 31, 2021

OR

 $\hfill\Box$  Transition report pursuant to section 13 or 15(d) of the securities exchange act of 1934

For the transition period from

Commission File No. 001-36672

#### KIORA PHARMACEUTICALS, INC.

(Exact Name of Registrant as Specified in Its Charter)

Delaware

(State or other jurisdiction of Incorporation or organization)

98-0443284 (I.R.S. Employer Identification No.)

1371 East 2100 South Suite 200 Salt Lake City, UT 84105
(Address of Principal Executive Offices, including zip code)

(781) 788-8869

(Registrant's telephone number, including area code)

Securities registered pursuant to Section 12(b) of the Act:

Title of each class	Trading symbol(s)	Name of each exchange on	which registered		
Common Stock, \$0.01 par value	KPRX	The Nasdaq Capital	-		
Securities registered pursuant to Section 12(g) of the Act: N	Jone	1 1			
Indicate by check mark if the registrant is a well-known sea		curities Act   Ves   X No			
, ,	,				
Indicate by check mark if the registrant is not required to fi	1 1				
Indicate by check mark whether the registrant (1) has filed preceding 12 months (or for such shorter period that the reg 90 days.   Yes  No					
Indicate by check mark whether the registrant has submitted during the preceding 12 months (or for such shorter period			05 of Regulation S-T		
Indicate by check mark whether the registrant is a large acc company. See the definitions of "large accelerated filer", "a Act.					
Large Accelerated filer		Accelerated filer			
Non-accelerated filer		Smaller reporting company	$\boxtimes$		
		Emerging growth company			
If an emerging growth company, indicate by check mark if financial accounting standards provided pursuant to Section		led transition period for complying with a	iny new or revised		
Indicate by check mark whether the registrant has filed a report on and attestation to its management's assessment of the effectiveness of its internal control over financial reporting under Section 404(b) of the Sarbanes-Oxley Act (15 U.S.C. 7262(b)) by the registered public accounting firm that prepared or issued its audit report					
Indicate by check mark whether the registrant is a shell con	npany (as defined in Rule 12b-2 of the Exchar	nge Act) □ Yes 🖾 No			
The aggregate market value of the voting and non-voting co equity was last sold, or the average bid and asked price of s stock held by each officer and director and each person kno that such persons may be deemed affiliates. This determina	uch common equity, as of June 30, 2021 was own to the registrant to own 10% or more of the	approximately \$45,594,207. Shares of the outstanding voting power of the registr	e registrant's common		
At July 3, 2022, there were 13,067,426 shares of the registr	ant's common stock outstanding.				

# KIORA PHARMACEUTICALS, INC. (formerly EyeGate Pharmaceuticals, Inc.) Table of Contents

# ANNUAL REPORT ON FORM 10-K/A For the Year Ended December 31, 2021

#### **INDEX**

		Page
PART I		
Item 1.	<u>Business</u>	4
Item 1A.	Risk Factors (As Restated)	25
Item 1B.	<u>Unresolved Staff Comments</u>	54
Item 2.	<u>Properties</u>	54
Item 3.	<u>Legal Proceedings</u>	54
Item 4.	Mine Safety Disclosures	54
PART II		
Item 5.	Market for Registrant's Common Equity, Related Stockholder Matters and Issuer Purchases of Equity Securities	55
Item 6.	Selected Financial Data	55
Item 7.	Management's Discussion and Analysis of Financial Condition and Results of Operations (As Restated)	56
Item 7A.	Quantitative and Qualitative Disclosures About Market Risk	64
Item 8.	Consolidated Financial Statements and Supplementary Data (As Restated)	64
Item 9.	Changes in and Disagreements with Accountants on Accounting and Financial Disclosure	64
Item 9A.	Controls and Procedures (As Restated)	64
Item 9B.	Other Information	66
PART III		
<u>Item 10.</u>	<u>Directors, Executive Officers and Corporate Governance</u>	67
Item 11.	Executive Compensation	72
<u>Item 12.</u>	Security Ownership of Certain Beneficial Owners and Management and Related Stockholder Matters	81
<u>Item 13.</u>	Certain Relationships and Related Transactions, and Director Independence	82
<u>Item 14.</u>	Principal Accounting Fees and Services	85
PART IV		
<u>Item 15.</u>	Exhibits, Consolidated Financial Statement Schedules (As Restated)	86
	Index to Consolidated Financial Statements (As Restated)	F-1
<u>Item 16.</u>	Form 10-K/A Summary	80
	<u>Signatures</u>	81

#### **EXPLANATORY NOTE**

References throughout this Amendment No. 1 to the Annual Report on Form 10-K/A to "we," "us," the "Company" or "our company" are to Kiora Pharmaceuticals, Inc., unless the context otherwise indicates.

This Amendment No. 1 ("Amendment No. 1") to the Annual Report on Form 10-K/A amends the Annual Report on Form 10-K of Kiora Pharmaceuticals, Inc. for the fiscal years ended December 31, 2021 and 2020, as filed with the Securities and Exchange Commission ("SEC") on April 15, 2022 (the "Original Report"), the Company's previously issued unaudited condensed consolidated financial statements as of and for the three months ended March 31, 2021, and the three months and year to date periods ended June 30, 2021 and September 30, 2021, which were included in the Company's Quarterly Reports on Form 10-Q as filed with the SEC on May 12, 2021, August 12, 2021 and November 15, 2021, respectively.

As previously disclosed in the Company's Current Report on Form 8-K filed with the SEC on May 20, 2022, as part of preparing its condensed consolidated financial statements as of and for the quarter ended March 31, 2022, the Company identified inadvertent misstatements in the accounting for certain contingent consideration.

On May 20, 2022, management and the Audit Committee of the Board of Directors of the Company, after discussion with the Company's financial and legal advisors, concluded that the previously issued consolidated financial statements of the Company as of and for the years ended December 31, 2021 and 2020, and the quarterly periods ended March 31, 2021, June 30, 2021 and September 30, 2021, (collectively, the "Affected Periods"), should no longer be relied upon. Similarly, the related press releases, the Report of the Independent Registered Public Accounting Firm on the consolidated financial statements as of and for the years ended December 31, 2021 and 2020, and the stockholder communications describing the relevant portions of the Company's consolidated financial statements for the Affected Periods should no longer be relied upon.

The consolidated financial statements of the Company for the affected periods and the financial information contained in this Form 10-K/A have been adjusted to correct the following misstatements and to correct certain inconsequential clerical errors.

In connection with the Company's acquisition of Panoptes Pharma Ges.m.b.H ("Panoptes") in December 2020, shares of the Company's common stock that were held back at closing and that will be issued on the 18-month anniversary of the acquisition, subject to deduction for any indemnification claims, post-closing adjustments and other specified matters (the "Holdback Shares"), were originally accounted for as contingent consideration and recorded as a liability of \$1.353 million. Upon further evaluation, the Company determined that the Holdback Shares should not have been accounted for as contingent consideration and instead recorded as equity as the shares are issuable due to the passage of time. Additionally, upon acquisition, the Company classified an assumed loan payable within contingent consideration that should have been classified as a current liability of \$0.212 million. The Company is correcting these misstatements as of December 18, 2020, the acquisition date, resulting in an increase in additional paid in capital of \$1.500 million, an increase in goodwill of \$0.147 million, and a decrease in contingent consideration of \$1.353 million. The Company will be required to pay the former shareholders of Panoptes cash earnout payments in the event developmental milestones are achieved. Due to the effects of a reevaluation of the probability of success and discount rate for the in-process research and development ("IPR&D") assets acquired, the Company is recording a reduction in the estimated fair value of the contingent consideration for the year ended December 31, 2021, in the amount of \$0.474 million. The fair value of the contingent consideration is re-assessed at each respective balance sheet date with a corresponding adjustment to earnings until the contingency is resolved.

In connection with the Company's acquisition of Jade Therapeutics, Inc. ("Jade") in March 2016, the Company is required to pay the former shareholders of Jade a cash earnout payment in the event any product developed by Jade prior to its acquisition, or derivative of such product, subsequently receives FDA approval. However, since a determination, which was made effective in the fourth quarter of fiscal 2020, the Company's KIO-201 product candidate is now being developed as a drug rather than a device, and the expected development time for KIO-201 has been extended. As a result of that extended timeline, the Company is recording a reduction in the estimated fair value of the contingent consideration for KIO-201 as of December 31, 2020. This reduction in estimated probability weighted fair value resulted in a change in the carrying value of the liability and correspondingly to the change in fair value of contingent consideration as of and for each of the years ended December 31, 2021 and 2020 in the amount of \$0.100 million and \$1.230 million respectively. The fair value of the contingency is resolved. In addition, the Company is re-establishing the fair value of IPR&D for KIO-201 in the amount of \$3.912 million by reversing the impairment originally recorded.

#### **Table of Contents**

In connection with the Company's acquisition of Bayon Therapeutics, Inc. ("Bayon") in October 2021, the Company determined that the estimated fair value of in-process R&D initially recorded was misstated due to an error in utilizing outdated probability of success rates and discount rates. To correct the misstatement, the Company reevaluated the fair value assigned to the in-process R&D at the acquisition date and updated the probability of success as it relates to cash earnout payments in the event developmental milestones are achieved, updated the discount rate, and adjusted the expected future income. This resulted in an increase to the in-process R&D of \$0.302 million and deferred tax liability of \$0.076 million and a reduction to goodwill of \$0.607 million, and contingent consideration of \$0.381 million.

After reflecting the corrections above, the Company reperformed its impairment analysis of indefinite-lived intangible assets and goodwill. Goodwill was determined to be fully impaired and since goodwill is evaluated at the reporting unit level, this resulted in the impairment of the goodwill recently acquired in the acquisition of Bayon of \$0.407 million.

Within the restated consolidated financial statements, the Company has also corrected immaterial errors related to the classification of the change in fair value of contingent consideration and gain on disposal of a foreign entity from other income to operating income within the accompanying consolidated statement of operations and comprehensive loss for the years ended December 31, 2021 and 2020.

See Note 2 - Restatement of previously issued consolidated financial statement to the Notes to Consolidated Financial Statements included in Part II, Item 8 of this Amendment No. 1 for additional information on the restatements and the related consolidated financial statement effects.

#### Items Amended in this Form 10-K/A

This Form 10-K/A presents the Original Report, amended, and restated with modifications as necessary to reflect the restatements. The following items have been amended to reflect the restatement:

Part I, Item 1A. Risk Factors

Part II, Item 7. Management's Discussion and Analysis of Financial Condition and Results of Operations

Part II, Item 8. Consolidated Financial Statements

Part II, Item 9A. Controls and Procedures

Part IV, Item 15. Exhibits and Consolidated Financial Statement Schedules

Further, in connection with the filing of this Form 10-K/A and pursuant to the rules of the SEC, the Company's Chief Executive Officer has provided a new certification dated as of the date of this filing in connection with this Form 10-K/A. Accordingly, Item 15 of Part IV has also been amended to reflect the filing of these new certifications and to include the consent by EisnerAmper LLP, the Company's Independent Registered Public Accounting Firm.

Except as described above, this Form 10-K/A does not amend, update, or change any other items or disclosures in the Original Report and does not purport to reflect any information or events after the filing thereof. As such, this Form 10-K/A speaks only as of the date the Original Report was filed, and we have not undertaken herein to amend, supplement or update any information contained in the Original Report to give effect to any subsequent events. Accordingly, this Form 10-K/A should be read in conjunction with our filings made with the SEC after the filing of the Original Report, including any amendment to those filings.

#### FORWARD-LOOKING STATEMENTS

This Annual Report on Form 10-K/A contains statements that are not statements of historical fact and are forward-looking statements within the meaning of Section 27A of the Securities Act of 1933, as amended, or the Securities Act, and Section 21E of the Securities Exchange Act of 1934, as amended, or the Exchange Act. The forward-looking statements are principally, but not exclusively, contained in "Item 2: Management's Discussion and Analysis of Financial Condition and Results of Operations." These statements involve known and unknown risks, uncertainties and other factors that may cause our actual results, performance, or achievements to be materially different from any future results, performance or achievements expressed or implied by the forward-looking statements. Forward-looking statements include, but are not limited to, statements about management's confidence or expectations, and our plans, objectives, expectations, and intentions that are not historical facts. In some cases, you can identify forward-looking statements by terms such as "may," "will," "should," "could," "would," "expects," "plans," "anticipates," "believes," "goals," "sees," "estimates," "projects," "predicts," "intends," "think," "potential," "objectives," "optimistic," "strategy," and similar expressions intended to identify forward-looking statements. These statements reflect our current views with respect to future events and are based on assumptions and subject to risks and uncertainties. Given these uncertainties, you should not place undue reliance on these forward-looking statements. Forward-looking statements include, but are not limited to, statements about:

- the timing and success of preclinical studies and clinical trials conducted by us and our development partners;
- the ability to obtain and maintain regulatory approval of our product candidates, and the labeling for any approved products;
- the scope, progress, expansion, and costs of developing and commercializing our product candidates;
- the size and growth of the potential markets for our product candidates and the ability to serve those markets;
- our expectations regarding our expenses and revenue, the sufficiency of our cash resources and needs for additional financing;
- the rate and degree of market acceptance of any of our product candidates;
- our expectations regarding competition;
- our anticipated growth strategies;
- our ability to attract or retain key personnel;
- our ability to establish and maintain development partnerships;
- our expectations regarding federal, state and foreign regulatory requirements;
- regulatory developments in the U.S. and foreign countries;
- our ability to obtain and maintain intellectual property protection for our product candidates;
- the anticipated trends and challenges in our business and the market in which we operate; and
- the impact of the evolving COVID-19 pandemic and the global response thereto.

We discuss many of these risks in detail under the heading "Item 1A. Risk Factors" beginning on page 21 of this Annual Report on Form 10-K/A. You should carefully review all of these factors, as well as other risks described in our public filings, and you should be aware that there may be other factors, including factors of which we are not currently aware, that could cause these differences.

Also, these forward-looking statements represent our estimates and assumptions only as of the date of this report. We may not update these forward-looking statements, even though our situation may change in the future, unless we have obligations under the federal securities laws to update and disclose material developments related to previously disclosed information.

Kiora Pharmaceuticals, Inc. is referred to herein as "we," "our," "us," and "the Company."

#### PART I

#### Item 1. Business.

#### Overview

We are a clinical-stage specialty pharmaceutical company developing and commercializing therapies for the treatment of ophthalmic diseases. We were formed as a Delaware corporation on December 26, 2004 under the name of EyeGate Pharmaceuticals, Inc., and changed our name to Kiora Pharmaceuticals, Inc. effective November 8, 2021. We were originally incorporated in 1998 under the name of Optis France S.A. in Paris, France.

Our lead product is KIO-301 with an initial focus on patients with later stages of disease progression due to Retinitis Pigmentosa (any and all sub-forms). KIO-301 is a potential vision-restoring small molecule that acts as a "photoswitch" specifically designed to restore vision in patients with inherited and age-related degenerative retinal diseases. The molecule is specifically designed to restore the eyes' ability to perceive and interpret light in visually impaired patients. It selectively enters viable downstream retinal ganglion cells (no longer receiving electrical input due to degenerated rods and cones) and is intended to turn them into light sensing cells, capable of signaling the brain as to the presence or absence of light. We expect to initiate a Phase 1b clinical trial in the third quarter of 2022. On March 17, 2022, we were granted Orphan Drug Designation by the United States ("U.S.") Food and Drug Administration ("FDA") for the Active Pharmaceutical Ingredient ("API") in KIO-301. KIO-301 (formerly known as B-203) was acquired through the Bayon Therapeutics, Inc. ("Bayon") transaction which closed October 21, 2021.

KIO-101 is a product that focuses on patients with Ocular Presentation of Rheumatoid Arthritis ("OPRA"). KIO-101 is a next-generation, non-steroidal, immuno-modulatory, small-molecule inhibitor of Dihydroorotate Dehydrogenase ("DHODH") with what we believe to be best-in-class picomolar potency and a validated immune modulating mechanism designed to overcome the off-target side effects and safety issues associated with commercially available DHODH inhibitors. In the fourth quarter of 2021, we reported top-line safety and tolerability data from a Phase 1b proof-of-concept ("POC") study evaluating KIO-101 in patients with ocular surface inflammation. We expect to initiate a Phase 2 clinical trial in the second half of 2022. KIO-101 (formerly known as PP-001) was acquired through the acquisition of Panoptes Pharma Ges.m.b.H "Panoptes" in the fourth quarter of 2020.

In addition, we are developing KIO-201, for patients undergoing PRK surgery for corneal wound repair after refractive surgery. KIO-201 is a modified form of the natural polymer hyaluronic acid, designed to protect the ocular surface to permit re-epithelialization of the cornea and improve and maintain ocular surface integrity. KIO-201 has unique properties that help hydrate and protect the ocular surface

#### **Market Opportunity**

Retinitis Pigmentosa Market Overview

More than 3.4 million patients globally are estimated to have an inherited retinal disease leading to significant or permanent vision loss. Retinitis Pigmentosa ("RP"), the largest family of these inherited diseases, had a global prevalence of 2.3 million in 2019. RP is a group of hereditary progressive disorders that may be inherited as autosomal recessive, autosomal dominant or X-linked recessive traits. Maternally inherited variants of RP transmitted via the mitochondrial DNA can also exist. About half of all RP cases are isolated (that is, they have no family history of the condition). RP may appear alone or in conjunction with one of several other rare disorders. Patients with RP have a progressive loss of photoreceptors (rods and cones) and therefore patients with late-stage RP have a substantial loss of peripheral and central visual function.

RP affects about 1 in 3,500 people worldwide. Thus, with a population of about 328 million in the United States as of December 2019, about 93,700 people in the U.S. have RP. With a worldwide population presently estimated at over 7.05 billion, it can be estimated that approximately 2 million people around the world have RP.

While no approved therapies are available for the treatment of RP, current therapeutics in development primarily rely on genetic approaches to introduce light sensing channels into viable downstream cells, a field termed optogenetics. KIO-301 is a small molecule photoswitch, that confers light sensitivity to downstream cells, specifically the Retinal Ganglion Cells ("RGC"s), potentially triggering the same phototransduction signaling as if the photoreceptors were present and viable.

Our Solution: KIO-301

KIO-301 is a novel small molecule with the potential to confer light sensitivity to patients with degenerated retinas due to either inherited or age-related diseases, which has received Orphan Drug Designation from the U.S. FDA. Many retinal diseases result in the death of the retinal photoreceptors, the light sensing cells in the retina. However, downstream retinal neurons, such as the bipolar and RGCs remain viable for long periods after photoreceptor death. KIO-301 selectively enters these cells and non-covalently resides on the intracellular domains of potassium and HCN voltage gated ion channels. As KIO-301 has an azobenzene core, visible light causes a rapid and reversible change in the isomeric state of the molecule, transforming from a linear molecule to an orthogonal molecule. When this happens, the voltage gated ion channels and current efflux are blocked, causing cellular depolarization and signaling to the brain as to the presence of light. When light is no longer touching the molecule, it reverts back to its linear state, allowing ion efflux from the cells and thus promoting repolarization and a turning "off" of the brain signaling.

This novel mechanism of action enables potential application to multiple diseases. RP is a group of inherited eye diseases that cause photoreceptor cell death. In the U.S., RP is considered an orphan disease with a prevalence of <200,000. This prevalence enables consideration for KIO-301 to qualify for Orphan Drug Designation ("ODD") in the treatment of RP, conferring increased regulatory collaboration with the FDA and market exclusivity if clinical trials demonstrate safety and efficacy. On March 17, 2022, we were granted Orphan Drug Designation by the U.S. FDA for the active ingredient in KIO-301. Currently, no therapeutics are approved to treat patients with RP.

A possible market expansion from RP would be to evaluate KIO-301 in patients with Geographic Atrophy ("GA"), the late stage of age-related dry macular degeneration. There are about 1,000,000 patients in the U.S. with GA and to date, no therapeutics are approved to treat this disease.

Ocular Presentation of Rheumatoid Arthritis Market Overview:

Patients with systemic autoimmune diseases including Rheumatoid Arthritis ("RA"), are known to suffer from ocular presentation of their underlying autoimmune conditions. Secondary to inflammation and associated pathologies in the joint synovium, the eye carries significant morbidity and impact on eye health and quality of life. These ocular presentations can include signs and symptoms similar to keratoconjunctivitis sicca ("KCS"), episcleritis, scleritis, peripheral ulcerative keratitis ("PUK"), anterior uveitis, as well as retinal vasculitis. In patients with OPRA, the surface of the eye often has significant irritation accompanied by symptoms of soreness, grittiness, light sensitivity and dryness. Patients with RA suffer from ocular signs and symptoms at a rate reported to be 2-3X that of the general population. Furthermore, in those OPRA patients, up to 50% report moderate to severe signs and symptoms. Today, there are approximately 1.8 million RA patients in the USA. Approximately 1/3rd of these patients present with OPRA (~0.5 million in the USA), with >90% seeking prescription medication to address these ophthalmic manifestations. Unfortunately, todays ocular surface anti-inflammatory medicines are usually not sufficient to treat OPRA as they are broad and not targeted to the underlying pathophysiology.

As noted above, KIO-101 is a member of a family of DHODH inhibitors, known to be disease modifying agents in autoimmune diseases. RA, as well as OPRA, are t-cell mediated auto-inflammatory diseases and whilst rheumatologists are helping the systemic manifestations of this disease with approved targeted t-cell modulators, including DHODH inhibitors, ophthalmologists do not have the same toolbox of treatments designed specifically to help patients with ocular presentation.

Our Solution: KIO-101

KIO-101 is a third-generation small molecule DHODH inhibitor. DHODH is extensively exploited as potential drug targets for immunological disorders, oncology, and infectious diseases. DHODH is a key enzyme in the de novo pyrimidine synthesis pathway. This enzyme is located in the mitochondria and catalyzes the conversion of dihydroorotate ("DHO") to orotate as the fourth step in the de novo synthesis of pyrimidines that are ultimately used in the production of nucleotides.

Nucleotides are required for cell growth and replication. Nucleotides are the activated precursors of nucleic acids and are necessary for the replication of the genome and the transcription of the genetic information into RNA. Nucleotides also serve as an energy source for a more select group of biological processes (ATP and GTP). They also play a role in the formation of glycogen, signal-transduction pathways, and as components of co-enzymes (NAD and FAD). An ample supply of nucleotides in the cell is essential for all cellular processes.

There are two pathways for the biosynthesis of nucleotides: salvage and de novo. The main difference is where the nucleotide bases come from. In the salvage pathway, the bases are recovered (salvaged) from RNA and DNA degradation. In the de novo pathway, the bases are assembled from simple precursor molecules (made from scratch).

One critical requirement of fast-growing or proliferating cells, such as the expansion of activated B and T-cells, cancer cells, and pathogen infected host cells, is the requirement of an abundance of nucleotide bases. These metabolic activities will predominately utilize the de novo pathway for nucleotide biosynthesis. A key advantage of DHODH inhibition is the selectivity towards metabolically activated cells (with a high need for RNA and DNA production), which should mitigate any negative impact on normal cells. Depletion of cellular pyrimidine pools through the selective inhibition of DHODH has been shown to be a successful approach for therapeutic development.

Currently, two first generation DHODH inhibitors have been approved in the U.S. and abroad and are marketed by Sanofi as leflunomide (Arava®) and the active metabolite teriflunomide (Aubagio®). These oral tablets are approved for the treatment of rheumatoid and psoriatic arthritis and multiple sclerosis ("MS"), respectively. These diseases are autoimmune disorders. One potential explanation for the therapeutic effects of Arava® in arthritis is the reduction in the numbers or reactivity of activated T-cells, which are involved in the pathogenesis of arthritis. The generally accepted view of human MS pathogenesis implicates peripheral activation of myelin-specific autoreactive T-cells that lead to inflammatory disease in the central nervous system ("CNS"). By blocking the de novo pyrimidine synthesis pathway via DHODH inhibition, it is suggested that Aubagio® reduces T-cell proliferation in the periphery. Arava® and Aubagio® are formulated as oral drugs and it is established that leflunomide will be metabolized in the liver to the active metabolite teriflunomide. Hepatotoxicity was reported as a major side effect after oral administration, possibly as a result of the extent of liver metabolism. Moreover, it was shown that apart from DHOHD, a series of protein kinases are inhibited by Arava® and Aubagio®.

#### Ocular Surgery Market Overview:

There are multiple surgical procedures involving the ocular surface that have long recovery, whereby acceleration of that period would benefit the patients. Photorefractive keratectomy ("PRK") surgery is an efficacious alternative to patients seeking surgical correction of refractive errors who are not suitable candidates for LASIK due to inadequate corneal thickness, larger pupil size, history of KCS, or anterior basement membrane disease. PRK surgery involves controlled mechanical removal of corneal epithelium with subsequent excimer laser photoablation of the underlying Bowman's layer and anterior stroma, including the subepithelial nerve plexus.

The military prefers PRK as a refractive procedure due to the stability of the PRK incision and the absence of risk for flap dislocation during military active duty. Although this procedure yields desirable visual acuity results, common complications of the procedure include post-operative pain secondary to the epithelial defects, risk of corneal infection prior to re-epithelization of the large epithelial defect, corneal haze formation, decreased contrast sensitivity, and slower visual recovery. The number of laser vision correction procedures is on the rise, estimated in 2021 at over 2.1 million in the USA, according to the literature. Whilst PRK comprises a fraction of these procedures, there are about 160,000 surgeries performed annually in the USA. These surgeries are heavily consolidated to a few corporate umbrellas, such as TLC Laser Eye Centers, enabling a targeted commercial campaign once a therapeutic is approved.

Keratoconus is an orphan disease of the ocular surface, affecting approximately 165,000 patients in the US alone. Keratoconus progression involves the structure of the cornea which bulges outward, directly affecting vision. Whilst the etiology of the disease is unknown, there are multiple approaches to helping these patients, involving the use of vision correction prothesis such as contact lenses and glasses, to surgical approaches involving collagen cross-linking the corneal surface to provide more rigidity and slow progression. One of these corneal cross-linking approaches, termed epi-off, involves the removal of about 8 mm of the epithelium on the cornea and a riboflavin solution is applied to the exposed corneal stroma. This procedure is not free of side effects, which often include as corneal infections, subepithelial haze, sterile infiltrates, reactivation of herpetic keratitis, and endothelial damage. Thus, accelerating the reepithelialization would carry significant value.

Our Solution: KIO-201

KIO-201 is a synthetic modified hyaluronic acid ("HA") capable of coating the ocular surface and designed to resist degradation under conditions present in the eye. This prolongs residence time of the bandage on the ocular surface, thereby addressing one of the limitations of current non-cross-linked hyaluronic acid formulations. Additionally, cross-linking allows the product's viscosity to be modified to meet optimum ocular needs. The improved viscoelasticity and non-covalent muco-adhesive interfacial forces improve residence time in the tear film, thus providing a coating that aids re-epithelization of the ocular surface via physical protection. If KIO-201 is approved by the FDA, we expect that it will be the only wound healing prescription eye drop available in the U.S. based on HA.

#### **Table of Contents**

KIO-201 exhibits significant shear thinning properties. This feature allows the modified HA to act as a more concentrated, viscous barrier at low shear rates in a resting tear film, but also as a lower resistance fluid (therefore thinned) during high shear events such as blinking. This property enables better residence time and a more favorable ocular surface coating with less optical blur. We have demonstrated in animal studies that KIO-201 remains on the ocular surface for up to two hours and further demonstrated in a human clinical study that KIO-201 does not cause blurriness while on the ocular surface. This enhances ocular surface protection and patient comfort, while maintaining good visual function.

KIO-201 has been shown to provide a mechanical barrier that aids in the management of corneal epithelial defects and reepithelization in both preclinical studies and in clinical ophthalmic veterinary use. As such, PRK surgery was chosen as the subject population which is best suited to demonstrate this effect. PRK is an efficacious alternative to patients seeking surgical correction of refractive errors who are not suitable candidates for laser in situ keratomileusis ("LASIK") due to inadequate corneal thickness, larger pupil size, history of keratoconjunctivitis sicca ("KCS"), or anterior basement membrane disease. KIO-201 has demonstrated statistical significance in a pivotal clinical study for its ability to accelerate wound healing against the current standard-of-care, a bandage contact lens.

A possible market expansion from PRK surgical recovery would be to evaluate KIO-201 in patients with keratoconus, an ocular disease that affects the structure of the cornea and can cause blindness. Currently patients undergo a mechanical reshaping of the cornea, however this approach causes significant damage to the epithelial layer. As KIO-201 has demonstrated the ability to accelerate wound healing to the ocular surface, the underlying mechanism of action would be a congruent fit. There are about 170,000 patients in the U.S. with keratoconus.

#### **Our Strategy**

Our goal is to develop products for treating disorders of the eye. The key elements of this strategy are to:

- Development of Core Assets
  - Initiate clinical development of KIO-301 in a Phase 1b clinical study in patients with later stage Retinitis Pigmentosa.
  - Continue clinical development of KIO-101 for the treatment of the ocular manifestations of autoimmune diseases (e.g., rheumatoid arthritis). In the fourth quarter of 2021, we announced top-line safety and tolerability data from our Phase 1b study, which supports advancing KIO-101 to a Phase 2 study.
  - Confirm regulatory path for KIO-201 in patients undergoing PRK surgery with the FDA.
- Expand Portfolio through Collaborations
  - Pursue strategic collaborations to further the Company's existing assets with respect to new indication potential and more detailed mechanism of action, which can result in new intellectual property.

#### **Our Development Pipeline**

Indication	Product	Development Stage			
	Delivery Route	Pre-clinical	Phase 1	Phase 2	Phase 3
Posterior Segment					
Retinitis Pigmentosa (Mutation Agnostic)	KIO-301 IVT		•		
Anterior Segment					
Ocular Presentation of Rheumatoid Arthritis (OPRA)	KIO-101 Eye Drop				
PRK Surgical Recovery	KIO-201 Eye Drop				•

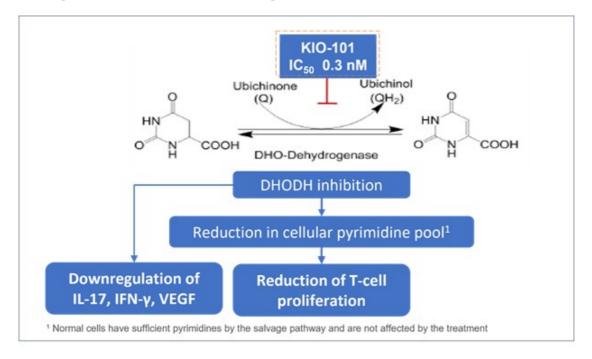
#### **Clinical Development**

#### KIO-101: Ocular Presentation of Rheumatoid Arthritis (OPRA)

#### Mechanism of Action

KIO-101 is a promising novel third generation DHODH inhibitor, with a half-maximal inhibitory concentration  $IC_{50}$ -value of 0.3 nM. Based on internal work completed, we believe this means that 1,000-fold more potent than teriflunomide ( $IC_{50}$  DHODH 415 nM). Furthermore, KIO-101 suppresses the expression of key pro-inflammatory cytokines such as IL-17, IFN-g,VEGF and others, potentially as a consequence of inhibiting DHODH. IL-17 and IFN-g are the hallmark cytokines expressed by Th1 and Th17 T-cells, respectively, and play a crucial role in initiating the inflammatory processes in several ocular diseases, including dry eye disease (including the association with autoimmune conditions such as rheumatoid arthritis) and non-noninfectious uveitis. KIO-101 is structurally and mechanistically different from Arava®, a drug currently approved by the FDA for the treatment of rheumatoid arthritis. The  $IC_{50}$  of KIO-101 on selected tyrosine kinases, such as PI3K, AKT and JAK, is more than 10,000-fold above the  $IC_{50}$  of KIO-101 for DHODH. In general, side effects are not expected and have not been observed to date in animal and human studies after KIO-101 administration.

The postulated mode of action of KIO-101 is depicted below.



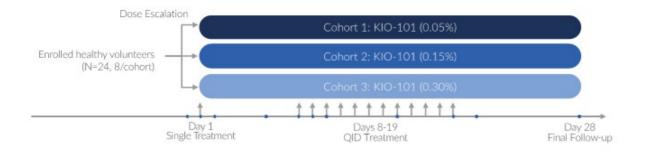
#### Phase 1b:

The results of a Phase 1b study of KIO-101 eye drops in adults with and without ocular surface inflammation were reported in the fourth quarter of 2021.

#### Design

The first part of this single center, randomized, double-masked study was to explore safety and tolerability of KIO-101 in a healthy population and the second part was to investigate a potential efficacy signal in patients with ocular surface inflammation and hyperemia. Part 1 (cohorts 1 through 3) consisted of healthy volunteers receiving dose escalating concentrations of KIO-101 as noted on the figure below. Specifically, healthy volunteers were repeatedly treated with ascending doses of KIO-101 (0.05%, 0.15%, 0.30%) and placebo eyedrops. Subjects receiving 0.05% and 0.15% eyedrops showed excellent tolerability. Both doses can be used for future studies in patients having an infection or inflammation on the ocular surface. No Severe Adverse Events ("SAE"s) or severe ocular Adverse Events ("AE"s) were reported in any patients. In the 0.3% group, two patients withdrew for epistaxis and further dosing in the entire 0.3% group was stopped. No lab abnormalities in these two or any patients were observed and further toxicology studies are ongoing, including the 0.3% dose.

In the second part (cohort 4) of this study, 21 patients diagnosed with ocular surface inflammation, a key driver of ocular surface disease including dry eye disease, were evaluated. These patients were treated BID for 12 days with 0.15% of KIO-101 (n=14) or vehicle (n=7). The key inclusion criteria were conjunctival hyperemia score >2 (on the Efron scale of 0-5) and an Ocular Surface Disease Index (OSDI) score of > 22. Primary endpoints included safety and tolerability. Secondary and exploratory endpoints included pharmacokinetics of KIO-101 as well as change from baseline in OSDI, conjunctival hyperemia, tear break up time ("TBUT"), corneal staining (Fluorescein), and conjunctival staining (Lissamine Green), ocular discomfort, lid edema, lid erythema.





- ↑ Dosing Days
- · Follow-Up Days

#### **Study Results**

The results demonstrated favorable safety and tolerability of KIO-101, as well as statistically significant improvements in conjunctival hyperemia, a key inclusion criterion for the 21 patients enrolled with ocular surface inflammation and a recognized clinical sign in patients with ocular surface inflammation. At Day 13, 100% (Figure X below) of patients treated with KIO-101 (14/14) saw a reduction  $\ge 1$  from baseline, measured on the Efron scale (0-5), versus only 42.8% with vehicle control (3/7) (p < 0.006). The mean reduction in conjunctival hyperemia score from baseline to Day 13 demonstrated statistically significant difference in active treatment vs. vehicle control groups (-1.055 vs. -0.604; p = 0.0316). This apparent drug effect on conjunctival hyperemia was lost when patients were assessed at the Day 20 post-treatment follow-up, which occurred 8 days after the last dose was administered, further supporting a potential positive drug effect. There was a numerical trend favoring KIO-101 in ocular surface disease index ("OSDI"), but no statistically significant differences were observed in TBUT, corneal staining, conjunctival staining nor other exploratory endpoints. A larger sample size and dosing period longer than two weeks will likely be necessary to effectively evaluate a statistical drug effect on these additional efficacy endpoints.

### 

Figure X: Percent of patients with reduction of  $\geq 1$ 

No Severe Adverse Events (SAEs) or severe ocular Adverse Events (AEs) were reported. In the 0.3% group, 2 patients withdrew for epistaxis (nose bleeds) and dosing was stopped, with no lab abnormalities in these 2 or any patients observed. In cohort 4, no difference was observed in the frequency of ocular AEs in active vs. control.

#### **Clinical Development Plan**

We expect to initiate a Phase 2 clinical trial with KIO-101 eye drops in the second half of 2022 in patients with ocular manifestations of systemic autoimmune conditions, including but may not be limited to dry eye disease associated with rheumatoid arthritis.

#### **KIO-101: Non-Infectious Posterior Uveitis**

#### Phase 1a/2b Safety Study:

A first in human clinical study to evaluate the safety of intravitreally applied KIO-101 in patients with chronic, non-infectious uveitis was conducted and the final study report was completed in 2021.

#### Design

KIO-101 was applied as a single, intravitreal injection of 300, 600 and 1,200 ng per eye. The primary objective of the study was to assess the safety and tolerability of ascending doses of KIO-101 in patients. The secondary objectives were to assess improvement of intraocular inflammation and to evaluate the pharmacokinetics of KIO-101 in patients. For this study, KIO-101 was formulated as a sterile, aqueous solution for intravitreal injection.

The purpose of this study was to assess safety, pharmacokinetic ("PK"), and efficacy data of 12 treated patients. KIO-101 showed an excellent safety profile and promising efficacy signals in improvement of inflammatory parameters and visual acuity in uveitis patients.

#### **Study Results**

The assessment of the evaluated efficacy parameters shows a clear dose dependent treatment effect in improvement of visual acuity at day 14 post dosing. Figure 1 shows the mean change in letters read from baseline for patients treated in cohorts 1, 2, and 3 (300, 600, and 1,200 ng per eye).

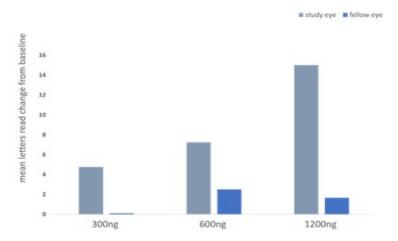


Figure 1: Improvement of visual acuity in cohorts 1, 2, and 3 at day 14 post dose

Upon analysing only the highest dose group (1,200 ng per eye, cohort 3), a fundamental mean improvement of visual acuity is seen in the patients, which started within the first week post injection (Day 7) and lasted beyond the last study visit (Day 28). Figure 2 shows the mean letters read change from baseline to study Days 7, 14, and 28 for patients treated in cohort 3.

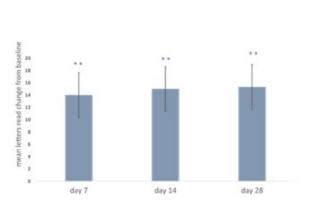


Figure 2: Improvement of visual acuity in cohort 3 on study days 7, 14, and 28

Apart from improved visual acuity, improvements in vitreous haze and reduction in macular edema were observed in the patients treated with KIO-101. We have no current plan to develop KIO-101 further for this indication.

#### KIO-201: PRK Surgical Recovery Pivotal Study

#### Pivotal Study:

In the fourth quarter of 2019, we reported positive topline results from our corneal wound repair pivotal clinical trial of KIO-201 for the corneal re-epithelialization in patients having undergone PRK surgery.

#### Design

The prospective, controlled study randomized 234 patients undergoing bilateral PRK surgery and was designed to assess safety and efficacy by comparing KIO-201 to the current standard- of-care, a bandage contact lens ("BCL"). The primary endpoint was the proportion of study eyes achieving complete wound closure on Day 3 (and remaining closed). This assessment was evaluated by an independent masked reading center, using digital slit-lamp photographs of fluorescein staining in all treated eyes, and a protocol-driven method to quantify the outcomes.

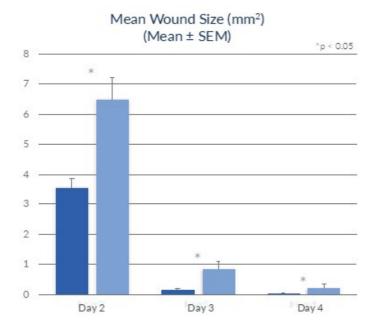
The enrolled patients were randomized into one of two study groups, with patients receiving the same treatment in both eyes:

- Arm 1 (n=117) was comprised of KIO-201 QID for two weeks after surgery.
- Arm 2 (n=117) was comprised of BCL administered four times daily.



#### **Study Results**

KIO-201 demonstrated superiority for the primary endpoint with a p-value of 0.0203. The statistical significance measurement was based on the number of patients in each arm that achieved complete corneal defect closure three days post refractive surgery. At Day 3, 80.2% of eyes receiving the KIO-201 treatment regimen were completely healed, compared with 67.0% for BCL. Additionally, at Day 2, the average wound size for all eyes treated with KIO-201 was 3.61 mm<sup>2</sup>, compared to 6.66 mm<sup>2</sup> for eyes treated with BCL, which is 46% smaller than the standard-of-care as noted in the graph below. As described further, the use of KIO-201 resulted in smaller wounds in the acute healing phase after PRK surgery compared to the standard of care (bandage contact lenses, BCL). This data gives confidence that patients will be able to resume normal activities earlier when treated with KIO-201 compared to BCL.



#### **Clinical Development Plan**

We expect to determine regulatory status of KIO-201 through discussions with the FDA in the second half of 2022.

#### KIO-201: Punctate Epitheliopathies with a Focus on Dry Eye

#### Follow-On Pilot Study:

In the first quarter of 2020, we reported positive topline results from the follow-on clinical trial of KIO-201 evaluating the potential to help clinicians better manage patients with dry eye.


#### Design

This positive controlled, investigator masked study enrolled 20 patients, or 40 eyes, with dry eye. This study confirmed the ability of KIO-201 eye drops to demonstrate improvement of the ocular surface for several important ophthalmic endpoints. KIO-201 eye drops showed an improvement in central corneal region staining, high order ocular aberrations ("HOA") and best corrected visual acuity ("BCVA"), outperforming the positive control, Allergan's Refresh Plus Preservative-Free ("Refresh Plus") lubricant eye drop.

Prior to randomization there was a one-week run in period where all patients took Refresh eye drops only in both eyes. Patients with a corneal staining score of  $\geq 4$ , using the NEI scale, and a TBUT of  $\leq 7$  seconds at Day 0, or at the end of the 7-day run-in period, then entered the 14-day treatment phase. To be randomized at Day 0, both eyes had to qualify and have similar scores for staining and TBUT. The patient acted as their own control and one eye was treated with Refresh Plus eye drops and the other eye was treated with KIO-201 eye drops.

The twenty enrolled patients had one eye randomized to the KIO-201 treatment group and the other eye randomized to the Refresh Plus treatment group, for a total of 40 eyes randomized:

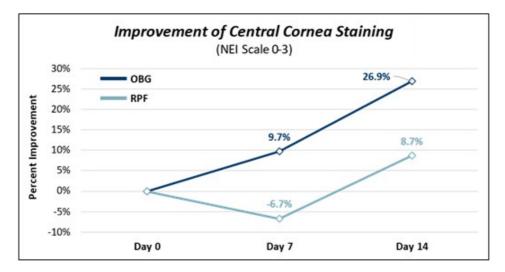
- Arm 1 (n=20 eyes) received KIO-201 eye drops four times daily for four weeks.
- Arm 2 (n=20 eyes) received Refresh Plus eye drops four times daily for four weeks.



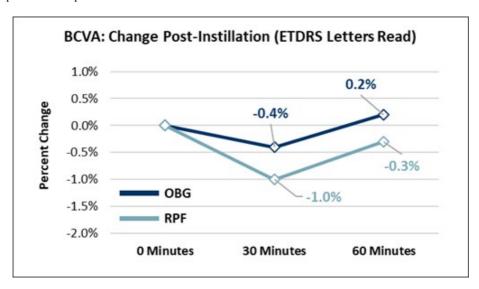
The primary endpoint was based on corneal epithelial healing as measured by fluorescein staining. Punctate epithelial erosions are a sign of epithelial compromise (corneal barrier disruption) which is characterized by a breakdown of the epithelium of the cornea and an increased permeability to fluorescein dye. Thus, fluorescein dye is used to clinically evaluate the severity of corneal barrier disruption. The National Eye Institutes ("NEI") scale was used, which divides the cornea into five different regions. Each region was scored on a scale from 0 to 3 for a total maximum score of 15 (a higher score represented a more severe disruption of the corneal barrier). To be randomized into the study, each eye had to have a minimum total score of 4.

#### **Study Results**

At all visits, all corneal regions were assessed, but of particular interest due to vision quality involvement and corneal sensitivity, is the central region of the cornea. All 20 patients randomized had a minimum scoring for the whole cornea (i.e., all 5 regions) of at least 4 (maximum score = 15) in both eyes, and 16 of these patients also had a minimum score of at least 1 (maximum score = 3) in the central region of the cornea in both eyes. KIO-201 demonstrated a positive treatment effect as compared to Refresh Plus at both Day 7 and Day 14. The overall improvement (i.e., reduction in staining) at Day 14 was approximately 27% from baseline versus only approximately 9% for the positive control, Refresh Plus eye drops. KIO-201 also showed improvement more quickly than Refresh Plus eye drops with an approximately 10% reduction in staining versus an increase in staining of approximately 7% for the Refresh Plus treatment group.



The uniqueness of KIO-201 is the combination of the high viscosity profile with a high shear rate. This means that with blinking or other sources of shearing or energy that the viscosity of KIO-201 temporarily drops. Thus, this clinical study was also used to confirm that KIO-201 does not result in blurriness of vision while on the eye. After all endpoint assessments were completed, one drop of KIO-201 and one drop of Refresh Plus was instilled onto each eye. This was completed in a masked fashion based on randomization of each eye per drop. BCVA measurements were taken at 30 and 60 minutes to determine if instillation of either KIO-201 or Refresh Plus caused blurriness or a change in vision. At all assessment time points there was essentially no change in BCVA for KIO-201 or Refresh Plus, but KIO-201 did perform better than Refresh Plus. At 30 minutes post instillation, KIO-201 saw a negative change of 0.4% versus a negative change of 1.0% for Refresh Plus. At 60 minutes, KIO-201 had a positive effect of 0.2% versus a negative effect of 0.3% for Refresh Plus. We have no current plan to develop KIO-201 further for this indication.



#### **Intellectual Property and Proprietary Rights**

#### Overview

We are building an intellectual property portfolio for our KIO-101, KIO-201, and KIO-301 platforms and any other product candidates that we may develop, as well as other devices and product candidates for treatment of ocular indications in the U.S. and abroad. We currently seek, and intend to continue to seek, patent protection in the U.S. and internationally for our product candidates, methods of use, and processes for manufacture, and for other technologies, where appropriate. Our current policy is to actively seek to protect our proprietary position by, among other things, filing patent applications in the U.S. and abroad relating to proprietary technologies that are important to the development of our business. We also rely on, and will continue to rely on, trade secrets, know-how, continuing technological innovation and in-licensing opportunities to develop and maintain our proprietary position. We cannot be sure that patents will be granted with respect to any of our pending patent applications or with respect to any patent applications filed by us in the future, nor can we be sure that any of our existing patents or any patents that may be granted to us in the future will be commercially useful in protecting our technology.

Our success will depend significantly on our ability to obtain and maintain patent and other proprietary protection for the technologies that we consider important to our business, our ability to defend our patents, and our ability to preserve the confidentiality of our trade secrets and operate our business without infringing the patents and proprietary rights of third parties.

#### Patent Portfolio

Our patent portfolio includes drug delivery device patents directed to KIO-101 as composition-of-matter, formulations thereof and its therapeutic uses in the treatment of ocular disorders and diseases and more. In addition, KIO-301 holds a patent portfolio consisting of platform enabling IP, composition-of-matter, methods of use, and formulations thereof. These issued patents will expire between 2023 and 2036. Given the amount of time required for the development, testing and regulatory review of new product candidates, patents protecting such candidates might expire before or shortly after such candidates are commercialized. As a result, our owned and licensed patent portfolio may not provide us with sufficient rights to exclude others from commercializing products similar or identical to ours. In the future, we intend to apply for restorations of patent term for some of our currently owned or licensed patents to add patent life beyond their current expiration date, depending on the expected length of clinical trials and other factors involved in the submission of the relevant new drug application or NDA. See "Government Regulation—Patent Term Restoration and Marketing Exclusivity" below.

We hold seven U.S. patents and 40 international patents.

#### License Agreements

We are a party to seven license agreements as described below. These license agreements require us to pay or receive royalties or fees to or from the licensor based on revenue or milestones related to the licensed technology.

On July 2, 2013, we (through our subsidiary, Kiora Pharmaceuticals, GmbH) entered into a patent and know-how assignment agreement with 4SC Discovery GmbH ("4SC") transferring to us all patent rights and know-how to the compound KIO-101. We are responsible for paying royalties of 3.25% on net sales of KIO-101.

On July 2, 2013, we (through our subsidiary, Kiora Pharmaceuticals, GmbH) entered into an out-license agreement with 4SC granting 4SC the exclusive worldwide right to commercialize the compound KIO-101 for rheumatoid arthritis and inflammatory bowel disease, including Crohn's Disease and Ulcerative Colitis. We are eligible to receive milestone payments totaling up to 155 million euros, upon and subject to the achievement of certain specified developmental and commercial milestones. We have not received any milestones from 4SC. In addition, we are eligible to receive royalties of 3.25% on net sales of KIO-101.

On September 12, 2013, we (through our subsidiary, Jade Therapeutics, Inc.) entered into an agreement with Lineage Cell Therapeutics, Inc. ("Lineage"), formerly known as BioTime, Inc. granting to us the exclusive worldwide right to commercialize cross-linked thiolated carboxymethyl hyaluronic acid ("modified HA") for ophthalmic treatments in humans. The agreement requires us to pay an annual fee of \$30,000 and a royalty of 6% on net sales of KIO-201 to Lineage based on revenue relating to any product incorporating the modified HA technology. The agreement expires when patent protection for the modified HA technology lapses in August 2027.

On November 17, 2014, we (through our subsidiary Kiora Pharmaceuticals GmbH) entered into an intellectual property and know-how licensing agreement with Laboratoires Leurquin Mediolanum S.A.S. ("Mediolanum") for the commercialization of KIO-101 (the "Mediolanum agreement") in specific territories. Under the Mediolanum agreement, we out-licensed rights to commercialize KIO-101 for uveitis, dry eye and viral conjunctivitis in Italy, and France. This Agreement was amended on December 10, 2015 to also include Belgium and The Netherlands. Under the Mediolanum Agreement, Mediolanum is obligated to pay up to approximately \$20.0 million EUROs in development and commercial milestones and a 7% royalty on net sales of KIO-101 in the territories through the longer of the expiry of the valid patents covering KIO-101 or 10 years from the first commercial sale. The royalty is reduced to 5% after patent expiry.

On September 26, 2018, we entered into an intellectual property licensing agreement (the "SentrX Agreement") with SentrX, a veterinary medical device company that develops and manufactures veterinary wound care products. Under the SentrX Agreement, we in-licensed the rights to trade secrets and know-how related to the manufacturing of KIO-201. The SentrX Agreement enables us to pursue a different vendor with a larger capacity for manufacturing and an FDA-inspected facility for commercialization of a product for human use. Under the SentrX Agreement, SentrX is eligible to receive milestone payments totaling up to \$4.75 million, upon and subject to the achievement of certain specified developmental and commercial milestones. The term of the agreement is until the Product is no longer in the commercial marketplace.

On May 1, 2020, we (through our subsidiary, Kiora Pharmaceuticals Pty Ltd) entered into an agreement with the University of California ("UC") granting to us the exclusive rights to its pipeline of photoswitch molecules. The agreement requires us to pay an annual fee to UC of \$5,000, as well as payments to UC upon the achievement of certain development milestone and royalties based on revenue relating to any product incorporating KIO-301. The Company is obligated to pay royalties on net sales of two percent (2%) of the first \$250 million of net sales, one and a quarter percent (1.25%) of net sales between \$250 million and \$500 million, and one half of one percent (0.5%) of net sales over \$500 million. The agreement expires on the date of the last-to-expire patent included in the licensed patent portfolio which is January 2030.

On May 1, 2020, we (through our subsidiary, Kiora Pharmaceuticals Pty Ltd) entered into an agreement with Photoswitch Therapeutics, Inc. ("Photoswitch") granting to us access to certain patent applications and IP rights with last-to-expire patent terms of January 2030. The agreement calls for payments to Photoswitch upon the achievement of certain development milestones and upon first commercial sale of the product.

#### Confidential Information and Inventions Assignment Agreements

We currently require and will continue to require each of our employees and consultants to execute confidentiality agreements upon the commencement of such individual's employment, consulting, or collaborative relationships with us. These agreements provide that all confidential information developed or made known during the course of the relationship with us be kept confidential and not disclosed to third parties except in specific circumstances.

In the case of employees, the agreements provide that all inventions resulting from such individual's work performed for us, utilizing our property, or relating to our business and conceived or completed by the individual during employment shall be our exclusive property to the extent permitted by applicable law. Our consulting agreements also provide for assignment to us of any intellectual property resulting from services performed by a consultant for us.

#### Sales and Marketing

If KIO-101, KIO-201 or KIO-301 is approved by the FDA for commercial sale, we may enter into agreements with third parties to sell KIO-101, KIO-201 or KIO-301, or we may choose to market these directly to physicians in the United States or globally through our own sales and marketing force and related internal commercialization infrastructure. If we market KIO-101, KIO-201 or KIO-301 directly, we will need to incur significant additional expenses and commit significant additional management resources to establish and train an internal sales and marketing force to market and sell KIO-101, KIO-201 or KIO-301.

#### Manufacturing

We currently do not have an in-house manufacturing capability for our products and as a result, we will depend heavily on third-party contract manufacturers to produce and package our products. We currently do not have any contractual relationships with third-party manufacturers. We intend to rely on third-party suppliers that we have used in the past for the manufacturing of various components that comprise our KIO-101, KIO-201 or KIO-301 and other contemplated clinical trials.

#### Competition

The biotechnology and pharmaceutical industries are characterized by rapidly advancing technologies, intense competition, and a strong emphasis on proprietary products. While we believe that our technologies, knowledge, experience, and scientific resources provide us with competitive advantages, we face potential competition from many different sources, including major pharmaceutical, specialty pharmaceutical and biotechnology companies, academic institutions and governmental agencies and public and private research institutions. Any product candidates that we successfully develop and commercialize will compete with existing therapies and new therapies that may become available in the future.

Our potential competitors include large pharmaceutical and biotechnology companies, and specialty pharmaceutical and generic drug companies. Many of our competitors have significantly greater financial resources and expertise in research and development, manufacturing, preclinical testing, conducting clinical trials, obtaining regulatory approvals, and marketing approved products than we do. These competitors also compete with us in recruiting and retaining qualified scientific and management personnel and establishing clinical trial sites and patient registration for clinical trials, as well as in acquiring technologies complementary to, or necessary for, our programs. Smaller or early-stage companies may also prove to be significant competitors, particularly through collaborative arrangements with large and established companies.

The key competitive factors affecting the success of each of our product candidates, if approved for marketing, are likely to be its efficacy, safety, method of administration, convenience, price, the level of generic competition and the availability of coverage and adequate reimbursement from government and other third-party payors.

Our commercial opportunity could be reduced or eliminated if our competitors develop and commercialize products that are safer, more effective, have fewer or less severe side effects, are more convenient or are less expensive than any products that we may develop. Our competitors also may obtain FDA or other regulatory approval for their products more rapidly than we may obtain approval for ours, which could result in our competitors' establishing a strong market position before we are able to enter the market. In addition, our ability to compete may be affected in many cases by insurers or other third-party payors seeking to encourage the use of generic products. Generic products currently being used for the indications that we may pursue, and additional products are expected to become available on a generic basis over the coming years. If our product candidates achieve marketing approval, we expect that they will be priced at a significant premium over competitive generic products.

#### **Government Regulation**

#### FDA Approval Process

In the U.S., pharmaceutical products are subject to extensive regulation by the FDA. The Food Drug and Cosmetic Act ("FDCA") and other federal and state statutes and regulations, govern, among other things, the research, development, testing, manufacture, storage, recordkeeping, approval, labeling, promotion and marketing, distribution, post-approval monitoring and reporting, sampling, and import and export of pharmaceutical products. Failure to comply with applicable FDA or other requirements may subject a company to a variety of administrative or judicial sanctions, such as the FDA's refusal to approve pending applications, a clinical hold, warning letters, recall or seizure of products, partial or total suspension of production, withdrawal of the product from the market, injunctions, fines, civil penalties, or criminal prosecution.

FDA approval is required before any new drug, can be marketed in the U.S. The process required by the FDA before a new drug product may be marketed in the U.S. generally involves:

- completion of preclinical laboratory and animal testing and formulation studies in compliance with the FDA's good laboratory practice or GLP, regulation;
- submission to the FDA of an Investigational New Drug or IND, for human clinical testing which must become effective before human clinical trials may begin in the U.S.;
- approval by an independent institutional review board or IRB, at each site where a clinical trial will be performed before the trial may be initiated at that site;
- performance of adequate and well-controlled human clinical trials in accordance with good clinical practices, or GCP, to
  establish the safety and efficacy of the proposed product candidate for each intended use;
- satisfactory completion of an FDA pre-approval inspection of the facility or facilities at which the product is manufactured to assess compliance with the FDA's current Good Manufacturing Practice or cGMP regulations;
- submission to the FDA of a new drug application or NDA, which must be accepted for filing by the FDA;
- satisfactory completion of an FDA advisory committee review, if applicable;
- payment of user fees, if applicable; and
- FDA review and approval of the NDA.

#### **Table of Contents**

The preclinical and clinical testing and approval process requires substantial time, effort, and financial resources. Pre-clinical tests include laboratory evaluation of product chemistry, formulation, manufacturing and control procedures and stability, as well as animal studies to assess the toxicity and other safety characteristics of the product. The results of preclinical tests, together with manufacturing information, analytical data and a proposed clinical trial protocol and other information, are submitted as part of an IND to the FDA. Some preclinical testing may continue even after the IND is submitted. The IND automatically becomes effective 30 days after receipt by the FDA, unless the FDA, within the 30-day time period, raises concerns or questions and places the clinical trial on a clinical hold. In such a case, the IND sponsor and the FDA must resolve any outstanding concerns before the clinical trial can begin. A clinical hold may occur at any time during the life of an IND and may affect one or more specific studies or all studies conducted under the IND.

All clinical trials must be conducted under the supervision of one or more qualified investigators in accordance with GCPs. They must be conducted under protocols detailing the objectives of the trial, dosing procedures, research subject selection and exclusion criteria and the safety and effectiveness criteria to be evaluated. Each protocol must be submitted to the FDA as part of the IND, and progress reports detailing the results of the clinical trials must be submitted at least annually. In addition, timely safety reports must be submitted to the FDA and the investigators for serious and unexpected adverse events. An institutional review board or IRB, at each institution participating in the clinical trial must review and approve each protocol before a clinical trial commences at that institution and must also approve the information regarding the trial and the consent form that must be provided to each trial subject or his or her legal representative, monitor the study until completed and otherwise comply with IRB regulations.

Sponsors of clinical trials generally must register and report, at the National Institutes of Health-maintained website ClinicalTrials.gov, the key parameters of certain clinical trials. For purposes of an NDA submission and approval, human clinical trials are typically conducted in the following sequential phases, which may overlap or be combined:

- Phase 1: The product is initially introduced into healthy human patients and tested for safety, dose tolerance, absorption, metabolism, distribution and excretion and, if possible, to gain an early indication of its effectiveness.
- Phase 2: The product is administered to a limited patient population to identify possible adverse effects and safety risks, to
  preliminarily evaluate the efficacy of the product for specific targeted indications and to determine dose tolerance and optimal
  dosage. Multiple Phase 2 clinical trials may be conducted by the sponsor to obtain information prior to beginning larger and
  more extensive clinical trials.
- Phase 3: These are commonly referred to as pivotal studies. When Phase 2 evaluations demonstrate that a dose range of the
  product appears to be effective and has an acceptable safety profile, trials are undertaken in large patient populations to further
  evaluate dosage, to obtain additional evidence of clinical efficacy and safety in an expanded patient population at multiple,
  geographically-dispersed clinical trial sites, to establish the overall risk-benefit relationship of the product and to provide
  adequate information for the labeling of the product.
- *Phase 4:* In some cases, the FDA may condition approval of an NDA for a product candidate on the sponsor's agreement to conduct additional clinical trials to further assess the product's safety and effectiveness after NDA approval. Such post-approval trials are typically referred to as Phase 4 studies.

The results of product development, preclinical studies and clinical trials, along with descriptions of the manufacturing process, analytical tests conducted on the chemistry of the drug, proposed labeling, and other relevant information are submitted to the FDA as part of an NDA requesting approval to market the product. The submission of an NDA is subject to the payment of user fees; a waiver of such fees may be obtained under certain limited circumstances. The FDA reviews all NDAs submitted to ensure that they are sufficiently complete for substantive review before it accepts them for filing. The FDA may request additional information rather than accept an NDA for filing. In this event, the NDA must be resubmitted with the additional information. The resubmitted application also is subject to review before the FDA accepts it for filing. Once the submission is accepted for filing, the FDA begins an in-depth substantive review.

#### **Orphan Drug Designation**

Under the Orphan Drug Act, the FDA may grant orphan drug designation to a drug intended to treat a rare disease. A rare disease or condition is defined by the regulatory agency as one affecting fewer than 200,000 individuals in the United States or more than 200,000 individuals where there is no reasonable expectation that the product development cost will be recovered from product sales in the United States. The request form for orphan drug designation must be filed before submitting an NDA and does not convey any advantage in, or shorten the duration of, the regulatory review and approval process. On March 17, 2022, we were granted Orphan Drug Designation by the U.S. FDA for the Active Pharmaceutical Ingredient ("API") in KIO-301.

If a product with orphan drug designation subsequently receives the first FDA approval for the disease for which it was studied, the sponsor will be entitled to seven years (7) of product marketing exclusivity. This means that the FDA may not approve any other applications to market the same drug for the same indication, except in very limited and rare circumstances, for seven years. If a competitor obtains approval of the same drug, as defined by the FDA, or if KIO-301 is determined to be contained within a competitor's product for the same indication or disease, the competitor's exclusivity could block the approval of KIO-301 in the designated orphan indication for seven years, unless superior safety or efficacy of our drug is demonstrated.

#### Post-Approval Requirements

Once an NDA is approved, a product will be subject to pervasive and continuing regulation by the FDA, including, among other things, requirements relating to product/device listing, recordkeeping, periodic reporting, product sampling and distribution, advertising and promotion and reporting of adverse experiences with the product.

In addition, drug manufacturers and other entities involved in the manufacture and distribution of approved drugs are required to register their establishments with the FDA and state agencies and are subject to periodic unannounced inspections by the FDA and these state agencies for compliance with cGMP requirements. Changes to the manufacturing process are strictly regulated and generally require prior FDA approval before being implemented. FDA regulations also require investigation and correction of any deviations from cGMP and impose reporting and documentation requirements upon us and any third-party manufacturers that we may decide to use. Accordingly, manufacturers must continue to expend time, money, and effort in the area of production and quality control to maintain cGMP compliance.

Once an approval is granted, the FDA may withdraw the approval if compliance with regulatory requirements and standards is not maintained or if problems occur after the product reaches the market. Later discovery of previously unknown problems with a product, including adverse events of unanticipated severity or frequency, or with manufacturing processes, or failure to comply with regulatory requirements, may result in, among other things:

- restrictions on the marketing or manufacturing of the product, complete withdrawal of the product from the market or product recalls;
- fines, warning letters or holds on post-approval clinical trials;
- refusal of the FDA to approve pending applications or supplements to approved applications, or suspension or revocation of product license approvals;
- product seizure or detention, or refusal to permit the import or export of products; or
- injunctions or the imposition of civil or criminal penalties.

The FDA strictly regulates marketing, labeling, advertising and promotion of products that are placed on the market. While physicians may prescribe for off label uses, manufacturers may only promote for the approved indications and in accordance with the provisions of the approved label. The FDA and other agencies actively enforce the laws and regulations prohibiting the promotion of off label uses, and a company that is found to have improperly promoted off label uses may be subject to significant liability, both at the federal and state levels.

#### Patent Term Restoration and Marketing Exclusivity

Depending upon the timing, duration and specifics of FDA approval of the use of our drug candidates, some of our U.S. patents may be eligible for limited patent term extension under the Drug Price Competition and Patent Term Restoration Act of 1984, referred to as the Hatch-Waxman Act. The Hatch-Waxman Act permits a patent restoration term of up to five years (5) as compensation for patent term lost during product development and the FDA regulatory review process. However, patent term restoration cannot extend the remaining term of a patent beyond a total of fourteen (14) years from the product's approval date. The patent term restoration period is generally one-half the time between the effective date of an IND, and the submission date of an NDA, plus the time between the submission date of an NDA and the approval of that application. Only one patent applicable to an approved drug is eligible for the extension and the application for extension must be made prior to expiration of the patent. The U.S. Patent and Trademark Office, in consultation with the FDA, reviews and approves the application for any patent term extension or restoration. In the future, we intend to apply for restorations of patent term for some of our currently owned or licensed patents to add patent life beyond their current expiration date, depending on the expected length of clinical trials and other factors involved in the submission of the relevant NDA.

Market exclusivity provisions under the FDCA also can delay the submission or the approval of certain applications. The FDCA provides a five-year period of non-patent marketing exclusivity within the U.S. to the first applicant to gain approval of an NDA for a new chemical entity. A drug is a new chemical entity if the FDA has not previously approved any other new drug containing the same active moiety, which is the molecule or ion responsible for the action of the drug substance. During the exclusivity period, the FDA may not accept for review an abbreviated new drug application or ANDA, or a 505(b)(2) NDA submitted by another company for another version of such drug where the applicant does not own or have a legal right of reference to all the data required for approval. However, an application may be submitted after four years if it contains a certification of patent invalidity or non-infringement. The FDCA also provides three years of marketing exclusivity for an NDA, 505(b)(2) NDA, or supplement to an approved NDA, if new clinical investigations, other than bioavailability studies, that were conducted or sponsored by the applicant are deemed by the FDA to be essential to the approval of the application, for example, for new indications, dosages or strengths of an existing drug. This three-year exclusivity covers only the conditions associated with the new clinical investigations and does not prohibit the FDA from approving ANDAs for drugs containing the original active agent. Five-year and three-year exclusivity will not delay the submission or approval of a full NDA; however, an applicant submitting a full NDA would be required to conduct or obtain a right of reference to all of the preclinical studies and adequate and well-controlled clinical trials necessary to demonstrate safety and effectiveness.

#### Manufacturing Requirements

We and our third-party manufacturers must comply with applicable FDA regulations relating to FDA's cGMP regulations. The cGMP regulations include requirements relating to organization of personnel, buildings and facilities, equipment, control of components and drug product containers and closures, production and process controls, packaging and labeling controls, holding and distribution, laboratory controls, extensive records and reports, and returned or salvaged products. The manufacturing facilities for our products must meet cGMP requirements to the satisfaction of the FDA pursuant to a pre-approval inspection before we can use them to manufacture our products. We and our third-party manufacturers and certain key component suppliers are also subject to periodic inspections of facilities by the FDA and other authorities, including procedures and operations used in the testing and manufacture of our products to assess our compliance with applicable regulations. Failure to comply with statutory and regulatory requirements patients a manufacturer to possible legal or regulatory action, including untitled letters, warning letters, determinations of product adulteration, the seizure or recall of products, injunctions, consent decrees placing significant restrictions on or suspending manufacturing operations and civil and criminal penalties. Adverse experiences with the product must be reported to the FDA and could result in the imposition of market restrictions through labeling changes or in product removal. Product approvals may be withdrawn if compliance with regulatory requirements is not maintained or if problems concerning safety or efficacy of the product occur following approval. Such perceived problems concerning safety or efficacy may arise in the context of clinical studies continued as a result of our post-marketing obligations, reports we or FDA receive from patients and healthcare providers, or literature published by third parties regarding our products or similar products.

#### Third Party Payor Coverage and Reimbursement

Reimbursement is expected to use standard approaches for Ophthalmology. The commercial success of KIO-101, KIO-201 and KIO-301, if and when commercialized, and our other product candidates will depend, in part, upon the availability of coverage and reimbursement from third party payors at the federal, state and private levels, including U.S. Government payor programs, such as Medicare and Medicaid, private health care insurance companies and managed care plans that have attempted to control costs by limiting coverage and the amount of reimbursement for particular procedures or drug treatments. The U.S. Congress and state legislatures from time to time propose and adopt initiatives aimed at cost containment, which could impact our ability to sell our products profitably. Ongoing federal and state government initiatives directed at lowering the total cost of health care will likely continue to focus on healthcare reform, the cost of prescription pharmaceuticals and on the reform of the Medicare and Medicaid payment systems.

We expect that the pharmaceutical industry will continue to experience pricing pressures due to these initiatives and the trend toward managed healthcare and the increasing influence of managed care organizations. Our results of operations could be adversely affected by current and future healthcare reforms.

Some third-party payors also require pre-approval of coverage for new or innovative devices or drug therapies before they will reimburse healthcare providers that use such therapies. While we cannot predict whether any proposed cost-containment measures will be adopted or otherwise implemented in the future, the announcement or adoption of these proposals could have a material adverse effect on our ability to obtain adequate prices for KIO-101, KIO-201 and KIO-301, or any other product candidate that we may develop and operate profitably.

#### Other Regulatory Requirements

We are also subject to various laws and regulations regarding laboratory practices, the experimental use of animals, and the use and disposal of hazardous or potentially hazardous substances in connection with our research. In each of these areas, as above, the applicable regulatory agency will have broad regulatory and enforcement powers, including, among other things, the ability to levy fines and civil penalties. Compliance with applicable environmental laws and regulations is expensive, and current or future environmental regulations may impair our research, development, and production efforts, which could harm our business, operating results, and financial condition.

#### **Employees and Human Capital Resources**

As of December 31, 2021, we had fourteen full time employees. None of our employees is represented by a collective bargaining agreement and we have never experienced any work stoppage. We believe that we maintain good relations with our employees. Our employees are highly skilled, and many hold advanced degrees and have experience with drug development. Our future performance depends significantly upon the continued service of our key scientific, technical and senior management personnel and our continued ability to attract and retain highly skilled employees. We provide our employees with competitive salaries and bonuses, opportunities for equity ownership, development programs that enable continued learning and growth, and a robust employment package that promotes well-being across all aspects of their lives. In addition to salaries, these programs include potential annual discretionary bonuses, equity awards, healthcare and insurance benefits, paid time off, family leave, and flexible work schedules, among other benefits. We have taken proactive steps throughout the COVID-19 pandemic to protect the health and safety of our employees. We expect to continue to implement these measures until we determine that the COVID-19 pandemic is adequately contained for purposes of our business. We may take further actions, in compliance with all appropriate government regulations, that we determine to be in the best interest of our employees.

#### **Business Segment and Geographical Information**

Operating segments are identified as components of an enterprise for which separate discrete financial information is available for evaluation by the chief operating decision maker, or decision-making group, in making decisions on how to allocate resources and assess performance. We view our operations and manage our business in one operating segment. We operate in one geographic segment.

#### **Our Corporate Information**

Kiora Pharmaceuticals, Inc. was formed in Delaware on December 26, 2004 under the name EyeGate Pharmaceuticals, Inc. On November 8, 2021, we completed a merger of our wholly-owned Delaware subsidiary, Kiora Pharmaceuticals, Inc. (incorporated in October 2021) into EyeGate Pharmaceuticals, Inc., which merger resulted in the amendment of our restated certificate of incorporation to change our name to "Kiora Pharmaceuticals, Inc." effective November 8, 2021 (the "Name Change"). In connection with the name change, we changed our symbol on the Nasdaq Capital Market to "KPRX" and began using a new CUSIP number for shares of our common stock (49721T101) effective at the market open on November 8, 2021. We were originally incorporated in 1998 under the name of Optis France S.A. in Paris, France. We have four wholly-owned subsidiaries: Jade Therapeutics, Inc., Kiora Pharmaceuticals, GmbH (formerly known as Panoptes Pharma Ges.m.b.H), Bayon Therapeutics, Inc., and Kiora Pharmaceuticals Pty Ltd (formerly known as Bayon Therapeutics Pty Ltd). Our former subsidiary, EyeGate Pharma S.A.S. was dissolved effective December 31, 2020. Our principal executive offices are located at 1371 East 2100 South, Suite 200, Salt Lake City, Utah, 84105, and our telephone number is (781) 788-8869.

#### **Available Information and Website**

We maintain an internet website at <a href="https://www.kiorapharma.com">www.kiorapharma.com</a> and make available free of charge through our website our Annual Report on Form 10-K/A, Quarterly Reports on Form 10-Q, Current Reports on Form 8-K and amendments to those reports filed or furnished pursuant to Sections 13(a) and 15(d) of the Exchange Act. We make these reports available through our website as soon as reasonably practicable after we electronically file such reports with, or furnish such reports to, the United States Securities and Exchange Commission, or the SEC. You can review our electronically filed reports and other information that we file with the SEC on the SEC's web site at <a href="http://www.sec.gov">http://www.sec.gov</a>. We also make available, free of charge on our website, the reports filed with the SEC by our executive officers, directors and 10% stockholders pursuant to Section 16 under the Exchange Act as soon as reasonably practicable after copies of those filings are provided to us by those persons. The information on our website is not incorporated by reference into this Annual Report on Form 10-K/A and should not be considered to be a part of this Annual Report on Form 10-K/A. Our website address is included in this Annual Report on Form 10-K/A as an inactive technical reference only.

#### Item 1A. Risk Factors.

#### **Summary of Risk Factors**

Below is a summary of the principal factors that make an investment in our common stock speculative or risky. This summary does not address all of the risks that we face. Additional discussion of the risks summarized in this risk factor summary, and other risks that we face, can be found below under the heading "Risk Factors" and should be carefully considered, together with other information in this Annual Report on Form 10-K/A and our other filings with the SEC before making an investment decision regarding our common stock.

- We have incurred significant operating losses since our inception, which have caused management to determine there is substantial doubt regarding our ability to continue as a going concern. We expect to incur losses for the foreseeable future and may never achieve or maintain profitability.
- We will need substantial additional funding. If we are unable to raise capital when needed, we could be forced to delay, reduce
  or eliminate our product development programs or commercialization efforts.
- Our limited operating history may make it difficult for you to evaluate the success of our business to date and to assess our future viability.
- Our future success depends on our ability to retain key executives and to attract, retain and motivate qualified personnel.
- The coronavirus pandemic could adversely impact our business, including clinical trials.
- We depend heavily on the success of KIO-101, KIO-201 and KIO-301. If we are unable to successfully obtain marketing approval for KIO-101, KIO-201 or KIO-301, or experience significant delays in doing so, or if after obtaining marketing approvals, we fail to commercialize KIO-101, KIO-201 or KIO-301, our business will be materially harmed.
- If clinical trials of KIO-101, KIO-201, KIO-301, or any other product candidate that we develop fail to demonstrate safety and efficacy to the satisfaction of the FDA or foreign regulatory authorities or do not otherwise produce favorable results, we may incur additional costs or experience delays in completing, or ultimately be delayed or unable to complete, the development and commercialization of KIO-101, KIO-201, KIO-301 or any other product candidate.
- Even if KIO-101, KIO-201, KIO-301 or any other product candidate that we develop receives marketing approval, it may fail to achieve the degree of market acceptance by physicians, patients, third-party payors and others in the medical community necessary for commercial success and the market opportunity for our product candidates may be smaller than we estimate.
- If we are unable to establish sales, marketing and distribution capabilities, we may not be successful in KIO-101, KIO-201,
   KIO-301 or any other product candidates that we may develop if and when they are approved.
- We face substantial competition, which may result in others discovering, developing, or commercializing products before or more successfully than we do.
- Even if we are able to commercialize KIO-101, KIO-201, KIO-301 or any other product candidate that we may develop, the
  products may become subject to unfavorable pricing regulations, third-party coverage or reimbursement practices or healthcare
  reform initiatives, which could harm our business.
- We rely, and expect to continue to rely, on third parties to conduct our clinical trials, and those third parties may not perform satisfactorily, including failing to meet deadlines for the completion of such trials.
- If we are unable to obtain and maintain patent protection for our technology and products or if the scope of the patent protection obtained is not sufficiently broad, our competitors could develop and commercialize technology and products similar or identical to ours, and our ability to successfully commercialize our technology and products may be impaired.

#### **Table of Contents**

- We may become involved in lawsuits to protect or enforce our patents or other intellectual property, which could be expensive, time consuming and unsuccessful.
- Third parties may initiate legal proceedings alleging that we are infringing their intellectual property rights, the outcome of which would be uncertain and could have a material adverse effect on the success of our business.
- If we are not able to obtain required regulatory approvals, we will not be able to commercialize KIO-101, KIO-201, KIO-301 or
  any other product candidate that we may develop, and our ability to generate revenue will be materially impaired.
- We incur increased costs as a result of operating as a public company, and our management is required to devote substantial time to new compliance initiatives and corporate governance practices.
- Because we do not anticipate paying any cash dividends on our capital stock in the foreseeable future, capital appreciation, if any, will be your sole source of gain.
- We have identified a material weakness in our internal control over financial reporting. If we are unable to remediate this
  material weakness, or if we experience additional material weaknesses in the future or otherwise fail to maintain an effective
  system of internal controls, we may not be able to accurately or timely requirements applicable to public companies, which may
  adversely affect investor confidence in us, and, as a result, the market price of our common stock.

#### **Risk Factors**

The following factors should be reviewed carefully, in conjunction with the other information contained in this Annual Report on Form 10-K/A. As previously discussed, our actual results could differ materially from our forward-looking statements. Our business faces a variety of risks. These risks include those described below and may include additional risks and uncertainties not presently known to us or that we currently deem immaterial. If any of the events or circumstances described in the following risk factors occur, our business operations, performance and financial condition could be adversely affected and the trading price of our common stock could decline.

#### Risks Related to Our Financial Position and Need for Additional Capital

We have incurred significant operating losses since our inception, which have caused management to determine there is substantial doubt regarding our ability to continue as a going concern. We expect to incur losses for the foreseeable future and may never achieve or maintain profitability.

Since inception, we have incurred significant operating losses. Our net loss was approximately \$13.8 million for the year ended December 31, 2021, \$6.9 million for the year ended December 31, 2020 and \$120.9 million from the period of inception (December 26, 2004) through December 31, 2021. To date, we have financed our operations primarily through private placements and public offerings of our securities, and payments from our license agreements. We have devoted substantially all of our financial resources and efforts to research and development, including preclinical studies and, beginning in 2008, clinical trials. We are still in the development stage of our product candidates and we have not completed development of any drugs. We expect to continue to incur significant expenses and operating losses for the foreseeable future. Our net losses may fluctuate significantly from quarter to quarter and year to year. Our recurring losses from operations have caused management to determine there is substantial doubt regarding our ability to continue as a going concern, and as a result, our independent registered public accounting firm included an explanatory paragraph in its report on our consolidated financial statements as of and for the year ended December 31, 2021 with respect to this uncertainty.

We anticipate that our expenses will continue to be significant with the clinical trials for the ongoing development of our KIO-101, KIO-201 and KIO-301 products.

Our expenses will also increase if and as we:

- seek marketing approval for KIO-101, KIO-201 and KIO-301, whether alone or in collaboration with third parties;
- continue the research and development of KIO-101, KIO-201 and KIO-301 and any of our other product candidates;
- seek to develop additional product candidates;
- in-license or acquire the rights to other products, product candidates or technologies;
- seek marketing approvals for any product candidates that successfully complete clinical trials;
- establish sales, marketing and distribution capabilities and scale up and validate external manufacturing capabilities to commercialize any products for which we may obtain marketing approval;
- maintain, expand and protect our intellectual property portfolio;
- hire additional clinical, quality control, scientific and management personnel;
- expand our operational, financial and management systems and personnel, including personnel to support our clinical development, manufacturing and planned future commercialization efforts and our operations as a public company; and
- increase our insurance coverage as we expand our clinical trials and commence commercialization of KIO-101, KIO-201 and KIO-301.

Because of the numerous risks and uncertainties associated with pharmaceutical product development, we are unable to accurately predict the timing or amount of increased expenses or when, or if, we will be able to achieve profitability. Our expenses will increase if:

- we are required by the U.S. FDA or foreign equivalents to perform studies or clinical trials in addition to those currently expected; and
- there are any delays in enrollment of patients in or completing our clinical trials or the development of KIO-101, KIO-201, KIO-301 or any other product candidates that we may develop.

Our ability to become and remain profitable depends on our ability to generate revenue. We do not expect to generate significant revenue unless and until we obtain marketing approval for, and commercialize KIO-101, KIO-201, KIO-301 or other product candidates that we may develop, which may never occur. This will require us to be successful in a range of challenging activities, including:

- establishing collaboration, distribution, or other marketing arrangements with third parties to commercialize KIO-101, KIO-201 and KIO-301 in markets outside the U.S.;
- achieving an adequate level of market acceptance of our product candidates;
- protecting our rights to our intellectual property portfolio related to our product candidates; and
- ensuring the manufacture of commercial quantities of KIO-101, KIO-201 and KIO-301.

Even if we do achieve profitability, we may not be able to sustain or increase profitability on a quarterly or annual basis. Our failure to become and remain profitable would depress the value of our company and could impair our ability to raise capital, expand our business, maintain our research and development efforts, diversify our product offerings, or even continue our operations. A decline in the value of our company could also cause you to lose all or part of your investment.

We will need substantial additional funding. If we are unable to raise capital when needed, we could be forced to delay, reduce or eliminate our product development programs or commercialization efforts.

We expect to devote substantial financial resources to our ongoing and planned activities, particularly continuing the clinical development of our KIO-101, KIO-201 and KIO-301 products. In the future, we expect to raise additional financial resources for the continued clinical development of KIO-101, KIO-201, KIO-301 and other product candidates we may develop. In addition, if we obtain regulatory approval for any of our product candidates, we would need to devote substantial financial resources to commercialization efforts, including product manufacturing, marketing, sales, and distribution. Accordingly, we will need to obtain substantial additional funding in connection with our continuing operations. If we are unable to raise capital when needed or on attractive terms, we could be forced to delay, reduce, or eliminate our research and development programs or any future commercialization efforts.

Our future capital requirements will depend on many factors, including:

- the progress, costs and outcome of our clinical trials for our product candidates and of any clinical activities required for regulatory review of our product candidates outside of the U.S.;
- the costs and timing of process development and manufacturing scale up and validation activities associated with our product candidates;
- the costs, timing and outcome of regulatory review of our product candidates in the U.S., and in other jurisdictions;
- the costs and timing of commercialization activities for our product candidates if we receive marketing approval, including the costs and timing of establishing product sales, marketing, distribution and outsourced manufacturing capabilities;
- subject to receipt of marketing approval, the amount of revenue received from commercial sales of our product candidates;

#### **Table of Contents**

- our ability to establish collaborations on favorable terms, if at all, particularly manufacturing, marketing and distribution arrangements for our product candidates;
- the costs and timing of preparing, filing and prosecuting patent applications, maintaining and enforcing our intellectual property rights and defending any intellectual property-related claims; and
- the extent to which we in-license or acquire rights to other products, product candidates or technologies for the treatment of ophthalmic diseases.

As of December 31, 2021, we had cash and cash equivalents of \$7.9 million. We believe we will have sufficient cash to fund planned operations through July 31, 2022, however, the acceleration or reduction of cash outflows by management can significantly impact the timing needed for raising additional capital to complete development of our products. To continue development, we will need to raise additional capital through debt and/or equity financing or access additional funding through U.S. or foreign grants. Although we completed our initial public offering and subsequent public offerings, registered direct offerings and private placements, additional capital may not be available on terms favorable to us, if at all. Accordingly, no assurances can be given that management will be successful in these endeavors. These conditions raise substantial doubt about our ability to continue as a going concern. The consolidated financial statements do not include any adjustments to reflect the possible future effects on the recoverability and classification of assets or the amounts and classification of liabilities or any other adjustments that might be necessary should we be unable to continue as a going concern.

Identifying potential product candidates and conducting preclinical testing and clinical trials is a time-consuming, expensive and uncertain process that takes years to complete, and we may never generate the necessary data or results required to obtain regulatory approval and achieve product sales. Our commercial revenues, if any, will be derived from sales of KIO-101, KIO-201, KIO-301 or any other products that we successfully develop, none of which we expect to be commercially available for several years, if at all. In addition, if approved, any product candidate that we develop or any product that we in-license may not achieve commercial success. Accordingly, we will need to obtain substantial additional financing to achieve our business objectives. Adequate additional financing may not be available to us on acceptable terms, or at all. In addition, we may seek additional capital due to favorable market conditions or strategic considerations, even if we believe we have sufficient funds for our current or future operating plans.

# Raising additional capital may cause dilution to our stockholders, restrict our operations or require us to relinquish rights to our technologies or product candidates.

Until such time, if ever, as we can generate substantial product revenues, we expect to finance our cash needs through a combination of equity offerings, debt financings, government or other third-party funding, collaborations, strategic alliances, licensing arrangements and marketing and distribution arrangements. We do not have any committed external source of funds. To the extent that we raise additional capital through the sale of equity or convertible debt securities, your ownership interest will be diluted, and the terms of these securities may include liquidation or other preferences that adversely affect your rights as a common stockholder. Debt financing and preferred equity financing, if available, may involve agreements that include covenants limiting or restricting our ability to take specific actions, such as incurring additional debt, making capital expenditures or declaring dividends. If we cannot raise funds on acceptable terms, we may not be able to grow our business or respond to competitive pressures.

If we raise additional funds through government or other third-party funding, collaborations, strategic alliances, licensing arrangements or marketing and distribution arrangements, we may have to relinquish valuable rights to our technologies, future revenue streams, research programs or product candidates or grant licenses on terms that may not be favorable to us. If we are unable to raise additional funds through equity or debt financings when needed, we may be required to delay, limit, reduce or terminate our product development or future commercialization efforts or grant rights to develop and market products or product candidates that we would otherwise prefer to develop and market ourselves.

Our limited operating history may make it difficult for you to evaluate the success of our business to date and to assess our future viability.

We are a clinical-stage company with a limited operating history. Our operations to date have been limited to organizing and staffing our company, acquiring rights to intellectual property, business planning, raising capital, developing our technology, identifying potential product candidates, undertaking preclinical studies, and conducting clinical trials of KIO-101, KIO-201 and KIO-301. We have not yet demonstrated our ability to successfully complete development of a product candidate, obtain marketing approvals, manufacture at commercial scale, or arrange for a third party to do so on our behalf, or conduct sales, marketing and distribution activities necessary for successful product commercialization.

In addition, as a pre-revenue business, we may encounter unforeseen expenses, difficulties, complications, delays and other known and unknown factors. We will need to transition at some point from a company with a research and development focus to a company capable of supporting commercial activities. We may not be successful in such a transition.

We expect our financial condition and operating results to continue to fluctuate significantly from quarter-to-quarter and year-to-year due to a variety of factors, many of which are beyond our control. Accordingly, you should not rely upon the results of any quarterly or annual periods as indications of future operating performance.

#### Foreign currency exchange rate fluctuations may have a negative impact on our financial results.

We are subject to the risks of fluctuating foreign currency exchange rates, which could have an adverse effect on the costs and expenses of our foreign subsidiary. As a result, currency fluctuations among the United States dollar, euro, Australian dollar and the other currencies in which we do business have caused and will continue to cause foreign currency translation and transaction gains and losses. We have not used forward exchange contracts to hedge our foreign currency exposures. In the future, we may undertake to manage foreign currency risk through hedging methods, including foreign currency contracts. We recognize foreign currency gains or losses arising from our operations in the period incurred. We cannot guarantee that we will be successful in managing foreign currency risk or in predicting the effects of exchange rate fluctuations upon our future operating results because of the number of currencies involved, the variability of currency exposure and the potential volatility of currency exchange rates. We cannot predict with any certainty changes in foreign currency exchange rates or the degree to which we can address these risks.

#### Risks Related to the Discovery and Development of Our Product Candidates

We depend heavily on the success of KIO-101, KIO-201 and KIO-301. If we are unable to successfully obtain marketing approval for KIO-101, KIO-201 and KIO-301, or experience significant delays in doing so, or if after obtaining marketing approvals, we fail to commercialize KIO-101, KIO-201 and KIO-301, our business will be materially harmed.

We have invested a significant portion of our efforts and financial resources in the development of KIO-201, and we expect to invest a significant portion of our efforts and financial resources in the development of KIO-101 and KIO-301 in the future. There remains a significant risk that we will fail to successfully develop either product candidate.

We cannot accurately predict when or if KIO-101, KIO-201 or KIO-301 will prove effective or safe in humans or whether it will receive marketing approval. Our ability to generate product revenues, which may never occur, will depend heavily on our obtaining marketing approval for and commercializing KIO-101, KIO-201 and KIO-301.

The success of KIO-101, KIO-201 and KIO-301 will depend on several factors, including the following:

- obtaining favorable results from clinical trials;
- applying for and receiving marketing approvals from applicable regulatory authorities for KIO-101, KIO-201 and KIO-301;
- making arrangements with third-party manufacturers for commercial quantities of KIO-101, KIO-201 and KIO-301 and receiving regulatory approval of our manufacturing processes and our third-party manufacturers' facilities from applicable regulatory authorities;
- establishing sales, marketing and distribution capabilities and launching commercial sales of KIO-101, KIO-201 and KIO-301, if and when approved, whether alone or in collaboration with others;

- acceptance of KIO-101, KIO-201 and KIO-301, if and when approved, by patients, the medical community and third-party payors;
- effectively competing with other therapies, including the existing standard-of-care;
- maintaining a continued acceptable safety profile of KIO-101, KIO-201 and KIO-301 following approval;
- obtaining and maintaining coverage and adequate reimbursement from third-party payors;
- obtaining and maintaining patent and trade secret protection and regulatory exclusivity; and
- protecting our rights in our intellectual property portfolio related to KIO-101, KIO-201 and KIO-301.

If we do not achieve one or more of these factors in a timely manner or at all, we could experience significant delays or an inability to successfully commercialize KIO-101, KIO-201 and KIO-301, which would materially harm our business.

If clinical trials of KIO-101, KIO-201, KIO-301 or any other product candidate that we develop fail to demonstrate safety and efficacy to the satisfaction of the FDA or foreign regulatory authorities or do not otherwise produce favorable results, we may incur additional costs or experience delays in completing, or ultimately be delayed or unable to complete, the development and commercialization of KIO-101, KIO-201, KIO-301 or any other product candidate.

Before obtaining marketing approval from regulatory authorities for the sale of any product candidate, we must complete preclinical development and then conduct extensive clinical trials to demonstrate the safety and efficacy of our product candidates in humans. Clinical testing is expensive, difficult to design and implement, can take many years to complete and is uncertain as to outcome. A failure of one or more clinical trials can occur at any stage of testing. The outcome of preclinical testing and early clinical trials may not be predictive of the success of later clinical trials, and interim results of a clinical trial do not necessarily predict final results. Moreover, preclinical and clinical data are often susceptible to varying interpretations and analyses, and many companies that have believed their product candidates performed satisfactorily in preclinical studies and clinical trials have nonetheless failed to obtain marketing approval of their products.

If we experience any of a number of possible unforeseen events in connection with our clinical trials, potential marketing approval or commercialization of our product candidates could be delayed or prevented.

We may experience numerous unforeseen events during, or as a result of, clinical trials that could delay or prevent our ability to receive marketing approval or commercialize KIO-101, KIO-201, KIO-301 or any other product candidates that we may develop, including:

- clinical trials of our product candidates may produce negative or inconclusive results, and we may decide, or regulators may require us, to conduct additional clinical trials or abandon product development programs;
- the number of patients required for clinical trials of our product candidates may be larger than we anticipate, enrollment in these
  clinical trials may be slower than we anticipate, or participants may drop out of these clinical trials at a higher rate than we
  anticipate;
- any third-party contractors may fail to comply with regulatory requirements or meet their contractual obligations to us in a timely manner, or at all;
- regulators or institutional review boards may not authorize us or our investigators to commence a clinical trial or conduct a clinical trial at a prospective trial site;
- we may experience delays in reaching, or fail to reach, agreement on acceptable clinical trial contracts or clinical trial protocols with prospective trial sites;

#### **Table of Contents**

- we may decide, or regulators or institutional review boards may require us, to suspend or terminate clinical research for various reasons, including noncompliance with regulatory requirements or a finding that the participants are being exposed to unacceptable health risks;
- the cost of clinical trials of our product candidates may be greater than we anticipate;
- the supply or quality of our product candidates or other materials necessary to conduct clinical trials of our product candidates may be insufficient or inadequate; and
- our product candidates may have undesirable side effects or other unexpected characteristics, causing us or our investigators, regulators, or institutional review boards to suspend or terminate the trials.

If we are required to conduct additional clinical trials or other testing of our product candidates beyond those that we currently contemplate, if we are unable to successfully complete clinical trials of our product candidates or other testing, if the results of these trials or tests are not favorable or are only modestly favorable or if there are safety concerns, we may:

- be delayed in obtaining marketing approval for our product candidates;
- not obtain marketing approval at all;
- obtain approval for indications or patient populations that are not as broad as intended or desired;
- obtain approval with labeling that includes significant use or distribution restrictions or safety warnings;
- be subject to additional post-marketing testing requirements; or
- have the product removed from the market after obtaining marketing approval.

Our product development costs will also increase if we experience delays in testing or marketing approvals. We do not know whether any of our pre-clinical studies or clinical trials will begin as planned, will need to be restructured or will be completed on schedule, or at all. Significant preclinical or clinical trial delays also could shorten any periods during which we may have the exclusive right to commercialize our product candidates or allow our competitors to bring products to market before we do and impair our ability to successfully commercialize our product candidates.

# If we experience delays or difficulties in the enrollment of patients in clinical trials, our receipt of necessary regulatory approvals could be delayed or prevented.

We may not be able to initiate or continue clinical trials for KIO-101, KIO-201 and KIO-301, or our other product candidates that we may develop if we are unable to locate and enroll a sufficient number of eligible patients to participate in these trials as required by the FDA or similar regulatory authorities outside the U.S. In addition, some of our competitors may have ongoing clinical trials for product candidates that treat the same indications as KIO-101, KIO-201 and KIO-301, and patients who would otherwise be eligible for our clinical trials may instead enroll in clinical trials of our competitors' product candidates.

Our inability to enroll a sufficient number of patients for our clinical trials would result in significant delays, could require us to abandon one or more clinical trials altogether and could delay or prevent our receipt of necessary regulatory approvals. Enrollment delays in our clinical trials may result in increased development costs for our product candidates, which would cause the value of our company to decline and limit our ability to obtain additional financing.

If serious adverse or unacceptable side effects are identified during the development of our product candidates, we may need to abandon or limit our development of such product candidates.

If KIO-101, KIO-201, KIO-301 or any of our other product candidates are associated with serious adverse events or undesirable side effects in clinical trials or have characteristics that are unexpected, we may need to abandon their development or limit development to more narrow uses or subpopulations in which the serious adverse events, undesirable side effects or other characteristics are less prevalent, less severe or more acceptable from a risk-benefit perspective. Many compounds that initially showed promise in clinical or early-stage testing for treating ophthalmic disease have later been found to cause side effects that prevented further development of the compound.

We may expend our limited resources to pursue a particular product candidate or indication and fail to capitalize on product candidates or indications that may be more profitable or for which there is a greater likelihood of success.

Because we have limited financial and managerial resources, we focus on research programs and product candidates that we identify for specific indications. As a result, we may forego or delay pursuit of opportunities with other product candidates or for other indications that later prove to have greater commercial potential. Our resource allocation decisions may cause us to fail to capitalize on viable commercial products or profitable market opportunities. Our spending on current and future research and development programs and product candidates for specific indications may not yield any commercially viable products. If we do not accurately evaluate the commercial potential or target market for a particular product candidate, we may relinquish valuable rights to that product candidate through collaboration, licensing or other royalty arrangements in cases in which it would have been more advantageous for us to retain sole development and commercialization rights to such product candidate. To the extent our contemplated trials are unsuccessful, we may not be able to raise additional funds for subsequent trials or pursuing other indications.

#### Risks Related to the Commercialization of Our Product Candidates

Even if KIO-101, KIO-201, KIO-301 or any other product candidate that we develop receives marketing approval, it may fail to achieve the degree of market acceptance by physicians, patients, third-party payors, and others in the medical community necessary for commercial success and the market opportunity for our product candidates may be smaller than we estimate.

If KIO-101, KIO-201, KIO-301 or any other product candidate that we develop receives marketing approval, it may nonetheless fail to gain sufficient market acceptance by physicians, patients, third-party payors, and others in the medical community.

Our assessment of the potential market opportunity for KIO-101, KIO-201 and KIO-301 is based on industry and market data that we obtained from industry publications and research, surveys and studies conducted by third parties. Industry publications and third-party research, surveys and studies generally indicate that their information has been obtained from sources believed to be reliable, although they do not guarantee the accuracy or completeness of such information. If the actual market for KIO-101, KIO-201 and KIO-301 is smaller than we expect, our product revenue may be limited, and it may be more difficult for us to achieve or maintain profitability.

If we are unable to establish sales, marketing and distribution capabilities, we may not be successful in KIO-101, KIO-201, KIO-301 or any other product candidates that we may develop if and when they are approved.

We do not have a sales or marketing infrastructure. To achieve commercial success for any product for which we have obtained marketing approval and have not licensed the commercialization rights, we will need to establish sales, marketing, and distribution capabilities, either ourselves or through collaborations or other arrangements with third parties.

In the future, we plan to build sales and marketing infrastructure to market or co-promote KIO-101, KIO-201 and KIO-301 products and possibly other product candidates that we develop, if and when they are approved. There are risks involved with establishing our own sales, marketing, and distribution capabilities. For example, recruiting and training a sales force is expensive and time consuming and could delay any product launch. If the commercial launch of KIO-101, KIO-201, or any other product candidate for which we recruit a sales force and establish marketing capabilities is delayed or does not occur for any reason, we would have prematurely or unnecessarily incurred these commercialization expenses. This may be costly, and our investment would be lost if we cannot retain or reposition our sales and marketing personnel.

Factors that may inhibit our efforts to commercialize product candidates on our own include:

• our inability to recruit, train and retain adequate numbers of effective sales and marketing personnel;

#### **Table of Contents**

- the inability of sales personnel to obtain access to physicians or persuade adequate numbers of physicians to prescribe our products;
- the lack of complementary products to be offered by sales personnel, which may put us at a competitive disadvantage relative to companies with more extensive product lines; and
- unforeseen costs and expenses associated with creating an independent sales and marketing organization.

We expect to enter into arrangements with third parties to perform consulting, sales, marketing, and distribution services in markets outside the U.S. We may also enter into arrangements with third parties to perform these services in the U.S. if we do not establish our own sales, marketing, and distribution capabilities in the U.S. or if we determine that such third-party arrangements are otherwise beneficial. Our product revenues and our profitability, if any, under any such third-party sales, marketing or distribution arrangements are likely to be lower than if we were to market, sell and distribute our product candidates. In addition, we may not be successful in entering into arrangements with third parties to sell, market and distribute our product candidates or may be unable to do so on terms that are favorable to us. We likely will have little control over such third parties, and any of them may fail to devote the necessary resources and attention to sell and market our product candidates effectively. If we do not establish sales, marketing, and distribution capabilities successfully, either on our own or in collaboration with third parties, we will not be successful in commercializing KIO-101, KIO-201, KIO-301 or any other product candidates that we may develop.

We face substantial competition, which may result in others discovering, developing, or commercializing products before or more successfully than we do.

The development and commercialization of new drug products is highly competitive. We face competition with respect to KIO-101, KIO-201, KIO-301 and our other current product candidates and will face competition with respect to any product candidates that we may seek to develop or commercialize in the future, from major pharmaceutical companies, specialty pharmaceutical companies and biotechnology companies worldwide. There are a number of large pharmaceutical and biotechnology companies that currently market and sell products or are pursuing the development of products for the treatment of the disease indications for which we are developing our product candidates. Potential competitors also include academic institutions, government agencies and other public and private research organizations that conduct research, seek patent protection, and establish collaborative arrangements for research, development, manufacturing, and commercialization.

Our commercial opportunity could be reduced or eliminated if our competitors develop and commercialize products that are safer, more effective, have fewer or less severe side effects, are more convenient or are less expensive than our product candidates. Our competitors also may obtain FDA or foreign regulatory approval for their products more rapidly than we may obtain approval for ours, which could result in our competitors establishing a strong market position before we are able to enter the market.

In addition, our ability to compete may be affected in many cases by insurers or other third-party payors, particularly Medicare, seeking to encourage the use of generic products. Generic products are currently being used for the indications that we are pursuing, and additional products are expected to become available on a generic basis over the coming years. If KIO-101, KIO-201, KIO-301 or any other product candidate that we may develop achieves marketing approval, we expect that it will be priced at a premium over competitive products.

Many of the companies against which we are competing or against which we may compete in the future have significantly greater financial resources and expertise in research and development, manufacturing, preclinical testing, conducting clinical trials, obtaining regulatory approvals, and marketing approved products than we do. Mergers and acquisitions in the pharmaceutical and biotechnology industries may result in even more resources being concentrated among a smaller number of our competitors. Smaller and other early-stage companies may also prove to be significant competitors, particularly through collaborative arrangements with large and established companies. These third parties compete with us in recruiting and retaining qualified scientific and management personnel, establishing clinical trial sites and patient registration for clinical trials, as well as in acquiring technologies complementary to, or necessary for, our programs.

Even if we are able to commercialize KIO-101, KIO-201, KIO-301 or any other product candidate that we may develop, the products may become subject to unfavorable pricing regulations, third-party coverage or reimbursement practices or healthcare reform initiatives, which could harm our business.

Our ability to commercialize KIO-101, KIO-201, KIO-301 or any other product candidates that we may develop successfully will depend, in part, on the extent to which coverage and adequate reimbursement for these products and related treatments will be available from government healthcare programs, private health insurers, managed care plans and other organizations. Government authorities and third-party payors, such as private health insurers and health maintenance organizations, decide which medications they will pay for and establish reimbursement levels. A primary trend in the U.S. healthcare industry and elsewhere is cost containment. Government authorities and third-party payors have attempted to control costs by limiting coverage and the amount of reimbursement for particular medications. Increasingly, third-party payors are requiring that drug companies provide them with predetermined discounts from list prices and are challenging the prices charged for medical products. Coverage and reimbursement may not be available for our product candidates and, even if they are available, the level of reimbursement may not be satisfactory.

Inadequate reimbursement may adversely affect the demand for, or the price of, any product candidate for which we obtain marketing approval. Obtaining and maintaining adequate reimbursement for our products may be difficult. We may be required to conduct expensive pharmacoeconomic studies to justify coverage and reimbursement or the level of reimbursement relative to other therapies. If coverage and adequate reimbursement are not available or reimbursement is available only to limited levels, we may not be able to successfully commercialize any product candidate for which we obtain marketing approval.

There may be significant delays in obtaining coverage and reimbursement for newly approved drugs, and coverage may be more limited than the indications for which the drug is approved by the FDA or similar regulatory authorities outside the U.S. Moreover, eligibility for coverage and reimbursement does not imply that a drug will be paid for in all cases or at a rate that covers our costs, including research, development, manufacture, sale, and distribution expenses. Interim reimbursement levels for new drugs, if applicable, may also not be sufficient to cover our costs and may not be made permanent. Reimbursement rates may vary according to the use of the drug and the clinical setting in which it is used, may be based on reimbursement levels already set for lower cost drugs and may be incorporated into existing payments for other services. Net prices for drugs may be reduced by mandatory discounts or rebates required by government healthcare programs or private payors and by any future relaxation of laws that presently restrict imports of drugs from countries where they may be sold at lower prices than in the U.S. Third-party payors often rely upon Medicare coverage policy and payment limitations in setting their own reimbursement policies. Our inability to promptly obtain coverage and adequate reimbursement rates from both government-funded and private payors for any approved products that we develop would compromise our ability to generate revenues and become profitable.

The regulations that govern marketing approvals, pricing, coverage, and reimbursement for new drug products vary widely from country to country. Current and future legislation may significantly change the approval requirements in ways that could involve additional costs and cause delays in obtaining approvals. Some countries require approval of the sale price of a drug before it can be marketed. In many countries, the pricing review period begins after marketing or product licensing approval is granted. In some foreign markets, prescription pharmaceutical pricing remains subject to continuing governmental control even after initial approval is granted. As a result, we might obtain marketing approval for a product in a particular country, but then be subject to price regulations that delay our commercial launch of the product, possibly for lengthy time periods, and negatively impact the revenues we are able to generate from the sale of the product in that country. To obtain reimbursement or pricing approval in some countries, we may be required to conduct a clinical trial that compares the cost-effectiveness of our product candidate to other available therapies. Adverse pricing limitations may hinder our ability to recoup our investment in one or more product candidates, even if our product candidates obtain marketing approval.

There can be no assurance that our product candidates or any products that we may in-license, if they are approved for sale in the U.S. or in other countries, will be considered medically reasonable and necessary for a specific indication, that they will be considered cost-effective by third-party payors, that coverage and an adequate level of reimbursement will be available, or that third-party payors' reimbursement policies will not adversely affect our ability to sell our product candidates profitably.

# Our strategy of obtaining rights to product candidates and approved products through in-licenses and acquisitions may not be successful.

We may expand our product pipeline through opportunistically in-licensing or acquiring the rights to other products, product candidates or technologies. The future growth of our business may depend in part on our ability to in-license or acquire the rights to approved products, additional product candidates or technologies. However, we may be unable to in-license or acquire the rights to any such products, product candidates or technologies from third parties. The in-licensing and acquisition of pharmaceutical products is a competitive area, and a number of more established companies are also pursuing strategies to license or acquire products, product candidates or technologies that we may consider attractive. These established companies may have a competitive advantage over us due to their size, cash resources and greater clinical development and commercialization capabilities.

In addition, companies that perceive us to be a competitor may be unwilling to assign or license rights to us. We also may be unable to in-license or acquire the rights to the relevant product, product candidate or technology on terms that would allow us to make an appropriate return on our investment. Furthermore, we may be unable to identify suitable products, product candidates or technologies within our area of focus. If we are unable to successfully obtain rights to suitable products, product candidates or technologies, our ability to pursue this element of our strategy could be impaired.

# Product liability lawsuits against us could cause us to incur substantial liabilities and to limit commercialization of any products that we develop.

We face an inherent risk of product liability exposure related to the use of the product candidates that we develop in human clinical trials and will face an even greater risk if we commercially sell any products that we develop. If we cannot successfully defend ourselves against claims that our product candidates or products caused injuries, we will incur substantial liabilities. Regardless of merit or eventual outcome, liability claims may result in:

- decreased demand for any product candidates or products that we develop;
- injury to our reputation and significant negative media attention;
- withdrawal of clinical trial participants;
- significant costs to defend the related litigation;
- substantial monetary awards to trial participants or patients;
- loss of revenue;
- reduced time and attention of our management to pursue our business strategy; and
- the inability to commercialize any products that we develop.

While we obtain insurance for each clinical trial we perform, we may not be adequately insured to cover all liabilities that we may incur. We will need to increase our insurance coverage as we expand our clinical trials. We will need to further increase our insurance coverage if we commence commercialization of any product candidate that receives marketing approval. Insurance coverage is increasingly expensive. We may not be able to maintain insurance coverage at a reasonable cost or in an amount adequate to satisfy any liability that may arise.

# Risks Related to Our Dependence on Third Parties

We may enter into collaborations with other third parties for the development or commercialization of our product candidates. If our collaborations are not successful, we may not be able to capitalize on the market potential of these product candidates.

We expect to utilize a variety of types of collaboration, distribution, and other marketing arrangements with third parties to commercialize KIO-101, KIO-201 and KIO-301 in markets outside the U.S. We also may enter into arrangements with third parties to perform these services in the U.S. if we do not establish our own sales, marketing and distribution capabilities in the U.S. or if we determine that such third-party arrangements are otherwise beneficial. We also may seek third-party collaborators for development and commercialization of other product candidates. Our likely collaborators for any sales, marketing, distribution, development, licensing, or broader collaboration arrangements include large and mid-size pharmaceutical companies, regional and national pharmaceutical companies and biotechnology companies. To date, the only agreements we entered into were our Licensing Agreements with BHC, which were terminated effective March 14, 2019. Our ability to generate revenues from these arrangements will depend on our collaborators' abilities and efforts to successfully perform the functions assigned to them in these arrangements.

Collaboration agreements may not lead to development or commercialization of product candidates in the most efficient manner, or at all. If we do not receive the funding we expect under any future collaboration agreements, our development of our product candidates could be delayed and we may need additional resources to develop our product candidates. All of the risks relating to product development, regulatory approval and commercialization described in this Annual Report on Form 10-K/A also apply to the activities of our collaborators.

Additionally, subject to its contractual obligations to us, if a collaborator of ours were to be involved in a business combination, it might deemphasize or terminate the development or commercialization of any product candidate licensed to it by us. If one of our collaborators terminates its agreement with us, we may find it more difficult to attract new collaborators and our perception in the business and financial communities could be harmed.

# If we are not able to establish additional collaborations, we may have to alter our development and commercialization plans and our business could be adversely affected.

For some of our product candidates, we may decide to collaborate with pharmaceutical and biotechnology companies for the development and potential commercialization of therapeutic products. We face significant competition in seeking appropriate collaborators. Whether we reach a definitive agreement for a collaboration will depend, among other things, upon our assessment of the collaborator's resources and expertise, the terms and conditions of the proposed collaboration and the proposed collaborator's evaluation of a number of factors. Those factors may include the design or results of clinical trials, the likelihood of approval by the FDA or similar regulatory authorities outside the U.S., the potential market for the subject product candidate, the costs and complexities of manufacturing and delivering such product candidate to patients, the potential of competing products, the existence of uncertainty with respect to our ownership of technology, which can exist if there is a challenge to such ownership without regard to the merits of the challenge, and industry and market conditions generally. The collaborator may also consider alternative product candidates or technologies for similar indications that may be available to collaborate on and whether such a collaboration could be more attractive than the one with us for our product candidate. We may also be restricted under future license agreements from entering into agreements on certain terms with potential collaborators. Collaborations are complex and time-consuming to negotiate and document. In addition, there have been a significant number of recent business combinations among large pharmaceutical companies that have resulted in a reduced number of potential future collaborators.

If we are unable to reach agreements with suitable collaborators on a timely basis, on acceptable terms, or at all, we may have to curtail the development of a product candidate, reduce or delay its development program or one or more of our other development programs, delay its potential commercialization or reduce the scope of any sales or marketing activities, or increase our expenditures and undertake development or commercialization activities at our own expense. If we elect to fund and undertake development or commercialization activities on our own, we may need to obtain additional expertise and additional capital, which may not be available to us on acceptable terms or at all. If we fail to enter into collaborations and do not have sufficient funds or expertise to undertake the necessary development and commercialization activities, we may not be able to further develop our product candidates or bring them to market or continue to develop our product platform.

We rely, and expect to continue to rely, on third parties to conduct our clinical trials, and those third parties may not perform satisfactorily, including failing to meet deadlines for the completion of such trials.

We have relied on third parties, such as contract research organizations ("CROs") to conduct our completed trials of our product candidates, and do not plan to independently conduct clinical trials of our product candidates. We expect to continue to rely on third parties, such as CROs, clinical data management organizations, medical institutions, and clinical investigators, to conduct our clinical trials. These agreements might terminate for a variety of reasons, including a failure to perform by the third parties. If we need to enter into alternative arrangements, that would delay our product development activities.

Our reliance on these third parties for research and development activities will reduce our control over these activities but will not relieve us of our responsibilities. For example, we will remain responsible for ensuring that each of our clinical trials is conducted in accordance with the general investigational plan and protocols for the trial. Moreover, the FDA requires us to comply with standards, commonly referred to as Good Clinical Practices for conducting, recording, and reporting the results of clinical trials to assure that data and reported results are credible and accurate and that the rights, integrity and confidentiality of trial participants are protected. We also are required to register ongoing clinical trials and post the results of completed clinical trials on a government-sponsored database, ClinicalTrials.gov, within specified timeframes. Failure to do so can result in fines, adverse publicity, and civil and criminal sanctions.

Furthermore, these third parties may also have relationships with other entities, some of which may be our competitors. If these third parties do not successfully carry out their contractual duties, meet expected deadlines or conduct our clinical trials in accordance with regulatory requirements or our stated protocols, we will not be able to obtain, or may be delayed in obtaining, marketing approvals for our product candidates and will not be able to, or may be delayed in our efforts to, successfully commercialize our product candidates.

We contract with third parties for the manufacture of KIO-101, KIO-201 and KIO-301 for clinical trials and expect to continue to do so in connection with the commercialization of KIO-101, KIO-201, KIO-301 and for clinical trials and commercialization of any other product candidates that we may develop. This reliance on third parties increases the risk that we will not have sufficient quantities of our product candidates or products or such quantities at an acceptable cost, which could delay, prevent or impair our development or commercialization efforts.

We do not currently own or operate manufacturing facilities for the production of clinical or commercial quantities of KIO-101, KIO-201, KIO-301 or any other of our product candidates. We rely, and expect to continue to rely, on third parties to manufacture clinical and commercial supplies of KIO-101, KIO-201 and KIO-301, preclinical and clinical supplies of our other product candidates that we may develop, and commercial supplies of products if and when any of our product candidates receives marketing approval. Our current and anticipated future dependence upon others for the manufacture of KIO-101, KIO-201, KIO-301 and any other product candidate or product that we develop may adversely affect our future profit margins and our ability to commercialize any products that receive marketing approval on a timely and competitive basis. In addition, any performance failure on the part of our existing or future manufacturers could delay clinical development or marketing approval.

We currently rely exclusively on third-party manufacturers to assemble and prepare KIO-101, KIO-201 and KIO-301 on a purchase order basis. We do not currently have any contractual commitments for commercial supply of bulk drug substance for KIO-101, KIO-201 and KIO-301, or fill-finish services. We also do not currently have arrangements in place for redundant supply or a second source for bulk drug substance for KIO-101, KIO-201 and KIO-301, or for fill-finish services. The prices at which we are able to obtain supplies of KIO-101, KIO-301 and fill-finish services may vary substantially over time and adversely affect our financial results.

If our third-party manufacturers for KIO-101, KIO-201 or KIO-301 fail to fulfill our purchase orders or should become unavailable to us for any reason, we believe that there are a limited number of potential replacement manufacturers, and we likely would incur added costs and delays in identifying or qualifying such replacements. We could also incur additional costs and delays in identifying or qualifying a replacement manufacturer for fill-finish services if our existing third-party manufacturer should become unavailable for any reason. We may be unable to establish any agreements with such replacement manufacturers or to do so on acceptable terms. Even if we could transfer manufacturing to a different third party, the shift would likely be expensive and time consuming, particularly since the new facility would need to comply with the necessary regulatory requirements and we would need FDA approval before using or selling any products manufactured at that facility.

In connection with our application for a license to market KIO-101, KIO-201, KIO-301 or other product candidates in the U.S., we may be required to conduct a comparability study if the product we intend to market is supplied by a manufacturer different from the one who supplied the product evaluated in our clinical studies. Delays in designing and completing this study to the satisfaction of the FDA could delay or preclude our development and commercialization plans and thereby limit our revenues and growth.

Reliance on third-party manufacturers entails additional risks, including:

- KIO-101, KIO-201, KIO-301 and any other product candidates that we may develop may compete with other product candidates and products for access to a limited number of suitable manufacturing facilities that operate under current good manufacturing practices ("cGMP") regulations;
- reliance on the third party for regulatory compliance and quality assurance;
- the possible breach of the manufacturing agreement by the third party;
- the possible misappropriation of our proprietary information, including our trade secrets and know-how; and
- the possible termination or nonrenewal of the agreement by the third party at a time that is costly or inconvenient for us.

Third-party manufacturers may not be able to comply with cGMP regulations or similar regulatory requirements outside the U.S. Our failure, or the failure of our third-party manufacturers, to comply with applicable regulations could result in sanctions being imposed on us, including clinical holds, fines, injunctions, civil penalties, delays, suspension or withdrawal of approvals, license revocation, seizures or recalls of product candidates or products, operating restrictions and criminal prosecutions, any of which could significantly and adversely affect supplies of our products.

## Risks Related to Our Intellectual Property

If we are unable to obtain and maintain patent protection for our technology and products or if the scope of the patent protection obtained is not sufficiently broad, our competitors could develop and commercialize technology and products similar or identical to ours, and our ability to successfully commercialize our technology and products may be impaired.

Our success depends in large part on our ability to obtain and maintain patent protection in the U.S. and other countries with respect to our proprietary technology and products. We and our licensors have sought to protect our proprietary position by filing patent applications in the U.S. and abroad related to our novel technologies and product candidates. The patent prosecution process is expensive and time-consuming, and we may not be able to file and prosecute all necessary or desirable patent applications at a reasonable cost or in a timely manner. It is also possible that we will fail to identify patentable aspects of our research and development output before it is too late to obtain patent protection. Maintaining patents in the U.S. is an expensive process and it is even more expensive to maintain patents and patent applications in foreign countries. As a result, it is possible that we and our licensors will fail to maintain such patents thereby reducing the rights of our portfolio.

The patent position of pharmaceutical, biotechnology and medical device companies generally is highly uncertain, involves complex legal and factual questions and has in recent years been the subject of much litigation. As a result, the issuance, scope, validity, enforceability and commercial value of our and our licensors' patent rights are highly uncertain. Our and our licensors' pending and future patent applications may not result in patents being issued which protect our technology or products or which effectively prevent others from commercializing competitive technologies and products. In addition, the laws of foreign countries may not protect our rights to the same extent as the laws of the U.S. Publications of discoveries in the scientific literature often lag behind the actual discoveries, and patent applications in the U.S. and other jurisdictions are typically not published until 18 months after filing, or in some cases not at all. Therefore, we cannot know with certainty whether we or our licensors were the first to make the inventions claimed in our owned or licensed patents or pending patent applications, or that we or our licensors were the first to file for patent protection of such inventions. As a result, the issuance, scope, validity, enforceability, and commercial value of our owned or licensed patent rights are highly uncertain. We currently have 34 pending patents. Our pending and future patent applications may not result in patents being issued which protect our technology or products, in whole or in part, or which effectively prevent others from commercializing competitive technologies and products. In particular, during prosecution of any patent application, the issuance of any patents based on the application may depend upon our ability to generate additional preclinical or clinical data that support the patentability of our proposed claims. We may not be able to generate sufficient additional data on a timely basis, or at all. Moreover, changes in either the patent laws or interpretation of the patent laws in the U.S. and other countries may diminish the value of our patents or narrow the scope of our patent protection.

Moreover, we may be subject to a third-party pre-issuance submission of prior art to the U.S. Patent and Trademark Office, or become involved in opposition, derivation, reexamination, *inter partes* review, post-grant review or interference proceedings challenging our patent rights or the patent rights of others. An adverse determination in any such submission, proceeding or litigation could reduce the scope of, or invalidate, our patent rights, allow third parties to commercialize our technology or products and compete directly with us, without payment to us, or result in our inability to manufacture or commercialize products without infringing third-party patent rights. In addition, if the breadth or strength of protection provided by our patents and patent applications is threatened, it could dissuade companies from collaborating with us to license, develop or commercialize current or future product candidates.

Even if our owned and licensed patent applications issue as patents, they may not issue in a form that will provide us with any meaningful protection, prevent competitors from competing with us or otherwise provide us with any competitive advantage. Our competitors may be able to circumvent our owned or licensed patents by developing similar or alternative technologies or products in a non-infringing manner.

The issuance of a patent is not conclusive as to its inventorship, scope, validity or enforceability, and our owned and licensed patents may be challenged in the courts or patent offices in the U.S. and abroad. Such challenges may result in loss of exclusivity or freedom to operate or in patent claims being narrowed, invalidated, or held unenforceable, in whole or in part, which could limit our ability to stop others from using or commercializing similar or identical technology and products, or limit the duration of the patent protection of our technology and products. Given the amount of time required for the development, testing and regulatory review of new product candidates, patents protecting such candidates might expire before or shortly after such candidates are commercialized. As a result, our owned and licensed patent portfolio may not provide us with sufficient rights to exclude others from commercializing products similar or identical to ours.

# We may become involved in lawsuits to protect or enforce our patents or other intellectual property, which could be expensive, time consuming and unsuccessful.

Competitors may infringe our issued patents or other intellectual property. To counter infringement or unauthorized use, we may be required to file infringement claims, which can be expensive and time consuming. Any claims we assert against perceived infringers could provoke these parties to assert counterclaims against us alleging that we infringe their patents. In addition, in a patent infringement proceeding, a court may decide that a patent of ours is invalid or unenforceable, in whole or in part, construe the patent's claims narrowly or refuse to stop the other party from using the technology at issue on the grounds that our patents do not cover the technology in question. An adverse result in any litigation proceeding could put one or more of our patents at risk of being invalidated or interpreted narrowly. Furthermore, because of the substantial amount of discovery required in connection with intellectual property litigation, there is a risk that some of our confidential information could be compromised by disclosure during this type of litigation.

# Third parties may initiate legal proceedings alleging that we are infringing their intellectual property rights, the outcome of which would be uncertain and could have a material adverse effect on the success of our business.

Our commercial success depends upon our ability, and the ability of our collaborators, to develop, manufacture, market and sell our product candidates and use our proprietary technologies without infringing the proprietary rights of third parties. There is considerable intellectual property litigation in the medical device, biotechnology, and pharmaceutical industries. We may become party to, or threatened with, future adversarial proceedings or litigation regarding intellectual property rights with respect to our products and technology, including interference or derivation proceedings before the U.S. Patent and Trademark Office. The risks of being involved in such litigation and proceedings may increase as our product candidates near commercialization and as we gain the greater visibility associated with being a public company. Third parties may assert infringement claims against us based on existing patents or patents that may be granted in the future. We may not be aware of all such intellectual property rights potentially relating to our product candidates and their uses. Thus, we do not know with certainty that KIO-101, KIO-201, KIO-301 or any other product candidate, or our commercialization thereof, does not and will not infringe or otherwise violate any third party's intellectual property.

If we are found to infringe a third party's intellectual property rights, we could be required to obtain a license from such third party to continue developing and marketing our products and technology. However, we may not be able to obtain any required license on commercially reasonable terms or at all. Even if we were able to obtain a license, it could be non-exclusive, thereby giving our competitors access to the same technologies licensed to us. We could be forced, including by court order, to cease commercializing the infringing technology or product. In addition, we could be found liable for monetary damages, including treble damages and attorneys' fees if we are found to have willfully infringed a patent. A finding of infringement could prevent us from commercializing our product candidates or force us to cease some of our business operations. Claims that we have misappropriated the confidential information or trade secrets of third parties could have a similar negative impact on our business.

# If we fail to comply with our obligations in our intellectual property licenses and funding arrangements with third parties, we could lose rights that are important to our business.

We are party to licensing agreements that impose, and, for a variety of purposes, we will likely enter into additional licensing and funding arrangements with third parties that may impose, diligence, development and commercialization timelines and milestone payment, royalty, insurance and other obligations on us. Under certain of our existing licensing agreements, we are obligated to pay royalties or make specified milestone payments on net product sales to the extent they are covered by the agreements. We also are obligated under certain of our existing license agreements to pay maintenance and other fees. We also have diligence and development obligations under certain of those agreements that we are required to satisfy. If we fail to comply with our obligations under current or future license and collaboration agreements, our counterparties may have the right to terminate these agreements, in which event we might not be able to develop, manufacture or market any product that is covered by these agreements or may face other penalties under the agreements. Such an occurrence could diminish the value of the product candidate being developed under any such agreement. Termination of these agreements or reduction or elimination of our rights under these agreements may result in our having to negotiate new or reinstated agreements with less favorable terms or cause us to lose our rights under these agreements, including our rights to important intellectual property or technology.

# We may be subject to claims by third parties asserting that our employees or we have misappropriated their intellectual property or claiming ownership of what we regard as our own intellectual property.

Some of our employees were previously employed at universities or other biotechnology or pharmaceutical companies. Although we try to ensure that our employees do not use the proprietary information or know-how of others in their work for us, we may be subject to claims that these employees or we have used or disclosed intellectual property, including trade secrets or other proprietary information, of any such employee's former employer. Litigation may be necessary to defend against these claims.

In addition, while it is our policy to require our employees and contractors who may be involved in the development of intellectual property to execute agreements assigning such intellectual property to us, we may be unsuccessful in executing such an agreement with each party who in fact develops intellectual property that we regard as our own. Our and their assignment agreements may not be self-executing or may be breached, and we may be forced to bring claims against third parties, or defend claims they may bring against us, to determine the ownership of what we regard as our intellectual property.

If we fail in prosecuting or defending any such claims, in addition to paying monetary damages, we may lose valuable intellectual property rights or personnel. Even if we are successful in prosecuting or defending against such claims, litigation could result in substantial costs and be a distraction to management.

# Intellectual property litigation could cause us to spend substantial resources and distract our personnel from their normal responsibilities.

Even if resolved in our favor, litigation or other legal proceedings relating to intellectual property claims may cause us to incur significant expenses and could distract our technical and management personnel from their normal responsibilities. In addition, there could be public announcements of the results of hearings, motions or other interim proceedings or developments and if securities analysts or investors perceive these results to be negative, it could have a substantial adverse effect on the price of our common stock. Such litigation or proceedings could substantially increase our operating losses and reduce the resources available for development activities or any future sales, marketing, or distribution activities. We may not have sufficient financial or other resources to conduct such litigation or proceedings adequately. Some of our competitors may be able to sustain the costs of such litigation or proceedings more effectively than we can because of their greater financial resources. Uncertainties resulting from the initiation and continuation of patent litigation or other proceedings could compromise our ability to compete in the marketplace.

# If we are unable to protect the confidentiality of our trade secrets, our business and competitive position would be harmed.

In addition to seeking patents for some of our technology and product candidates, we also rely on trade secrets, including unpatented know-how, technology, and other proprietary information, to maintain our competitive position. We seek to protect these trade secrets, in part, by entering into non-disclosure and confidentiality agreements with parties who have access to them, such as our employees, corporate collaborators, outside scientific collaborators, contract manufacturers, consultants, advisors and other third parties. We also enter into confidentiality and invention or patent assignment agreements with our employees and consultants. Despite these efforts, any of these parties may breach the agreements and disclose our proprietary information, including our trade secrets, and we may not be able to obtain adequate remedies for such breaches. Enforcing a claim that a party illegally disclosed or misappropriated a trade secret is difficult, expensive, and time-consuming, and the outcome is unpredictable. In addition, some courts inside and outside the U.S. are less willing or unwilling to protect trade secrets. If any of our trade secrets were to be lawfully obtained or independently developed by a competitor, we would have no right to prevent them, or those to whom they communicate it, from using that technology or information to compete with us. If any of our trade secrets were to be disclosed to or independently developed by a competitor, our competitive position would be harmed.

## Risks Related to Regulatory Approval of Our Product Candidates and Other Legal Compliance Matters

If we are not able to obtain required regulatory approvals, we will not be able to commercialize KIO-101, KIO-201, KIO-301 or any other product candidate that we may develop, and our ability to generate revenue will be materially impaired. The marketing approval process is expensive, time-consuming, and uncertain. As a result, we cannot predict when or if we, or any collaborators we may have in the future, will obtain marketing approval to commercialize KIO-101, KIO-201, KIO-301 or any other product candidate.

The activities associated with the development and commercialization of our product candidates, including KIO-101, KIO-201 and KIO-301, including design, testing, manufacture, safety, efficacy, recordkeeping, labeling, storage, approval, advertising, promotion, sale and distribution, are subject to comprehensive regulation by the FDA and other regulatory agencies in the U.S. and similar regulatory authorities outside the U.S. Failure to obtain marketing approval for a product candidate will prevent us from commercializing the product candidate. We have not received approval to market KIO-101, KIO-201, KIO-301 or any other product candidate from regulatory authorities in any jurisdiction. We have only limited experience in filing and supporting the applications necessary to gain marketing approvals and expect to rely on third-party CROs and consultants to assist us in this process.

The process of obtaining marketing approvals, both in the U.S. and abroad, is expensive and may take many years, especially if additional clinical trials are required, if approval is obtained at all. Securing marketing approval requires the submission of extensive preclinical and clinical data and supporting information to regulatory authorities for each therapeutic indication to establish the product candidate's safety, purity, and potency. Securing marketing approval also requires the submission of information about the product manufacturing process to, and inspection of manufacturing facilities by, the regulatory authorities. The FDA or other regulatory authorities may determine that KIO-101, KIO-201, KIO-301 or any other product candidate that we may develop is not safe, effective or pure, is only moderately effective or has undesirable or unintended side effects, toxicities or other characteristics that preclude our obtaining marketing approval or prevent or limit commercial use. Any marketing approval we ultimately obtain may be limited or subject to restrictions or post-approval commitments that render the approved product not commercially viable.

The regulatory process can vary substantially based upon a variety of factors, including the type, complexity and novelty of the product candidates involved.

# Failure to obtain marketing approval in international jurisdictions would prevent our product candidates from being marketed abroad.

In order to market and sell KIO-101, KIO-201, KIO-301 and any other product candidate that we may develop in other jurisdictions, we or our third-party collaborators must obtain separate marketing approvals and comply with numerous and varying regulatory requirements. The approval procedure varies among countries and can involve additional testing. The time required to obtain approval may differ substantially from that required to obtain FDA approval. The regulatory approval process outside the U.S. generally includes all of the risks associated with obtaining FDA approval. In addition, in many countries outside the U.S., it is required that the product be approved for reimbursement before the product can be sold in that country. We or these third parties may not obtain approvals from regulatory authorities outside the U.S. on a timely basis, if at all. Approval by the FDA does not ensure approval by regulatory authorities in other countries or jurisdictions, and approval by one regulatory authority outside the U.S. does not ensure approval by regulatory authorities in other countries or jurisdictions or by the FDA. We may not be able to file for marketing approvals and may not receive necessary approvals to commercialize our products in any market.

Even if we, or any collaborators we may have in the future, obtain marketing approvals for KIO-101, KIO-201, KIO-301 or our other product candidates, the terms of those approvals, ongoing regulations and post-marketing restrictions may limit how we, or they, manufacture and market our products, which could materially impair our ability to generate revenue.

Once marketing approval has been granted, an approved product and its manufacturer and marketer are subject to ongoing review and extensive regulation. We, and any collaborators we may have in the future, must therefore comply with requirements concerning advertising and promotion for any of our products for which we or they obtain marketing approval. Promotional communications with respect to prescription products are subject to a variety of legal and regulatory restrictions and must be consistent with the information in the product's approved labeling. Thus, if KIO-101, KIO-201, KIO-301 or any other product candidate that we may develop receives marketing approval, the accompanying label may limit the approved use of our product, which could limit sales of the product.

In addition, manufacturers of approved products and those manufacturers' facilities are required to comply with extensive FDA requirements, including ensuring that quality control and manufacturing procedures conform to cGMPs, which include requirements relating to quality control and quality assurance as well as the corresponding maintenance of records and documentation and reporting requirements. We, our contract manufacturers, our future collaborators and their contract manufacturers will also be subject to other regulatory requirements, including submissions of safety and other post-marketing information and reports, registration and listing requirements, requirements regarding the distribution of samples to physicians, recordkeeping, and costly post-marketing studies or clinical trials and surveillance to monitor the safety or efficacy of the product such as the requirement to implement a risk evaluation and mitigation strategy.

We may be subject to substantial penalties if we fail to comply with regulatory requirements or if we experience unanticipated problems with our products.

Violations of the Federal Food, Drug, and Cosmetic Act relating to the promotion or manufacturing of prescription products may lead to investigations by the FDA, Department of Justice and state Attorneys General alleging violations of federal and state healthcare fraud and abuse laws, as well as state consumer protection laws. In addition, later discovery of previously unknown adverse events or other problems with our products, manufacturers or manufacturing processes, or failure to comply with regulatory requirements, may yield various adverse results, including:

- restrictions on such products, manufacturers, or manufacturing processes;
- restrictions on the labeling or marketing of a product;
- restrictions on product distribution or use;
- requirements to conduct post-marketing studies or clinical trials;
- warning letters;
- withdrawal of the products from the market;
- refusal to approve pending applications or supplements to approved applications that we submit;
- · recall of products;
- fines, restitution or disgorgement of profits or revenues;
- suspension or withdrawal of marketing approvals;
- refusal to permit the import or export of our products;
- product seizure; or
- injunctions or the imposition of civil or criminal penalties.

Our relationships with customers and third-party payors may be subject, directly or indirectly, to applicable anti-kickback, fraud and abuse, false claims, transparency, health information privacy and security, and other healthcare laws and regulations, which could expose us to criminal sanctions, civil penalties, contractual damages, reputational harm, administrative burdens and diminished profits and future earnings.

Healthcare providers, physicians and third-party payors in the U.S. and elsewhere will play a primary role in the recommendation and prescription of any product candidates, including KIO-101, KIO-201 and KIO-301, for which we obtain marketing approval. Our future arrangements with third-party payors and customers may expose us to broadly applicable fraud and abuse and other healthcare laws and regulations that may constrain the business or financial arrangements and relationships through which we market, sell and distribute any products for which we obtain marketing approval. In addition, we may be subject to transparency laws and patient privacy regulation by U.S. federal and state governments and by governments in foreign jurisdictions in which we conduct our business. The applicable federal, state, and foreign healthcare laws and regulations that may affect our ability to operate include:

- the federal Anti-Kickback Statute, which prohibits, among other things, persons from knowingly and willfully soliciting, offering, receiving, or providing remuneration, directly or indirectly, in cash or in kind, to induce or reward, or in return for, either the referral of an individual for, or the purchase, order or recommendation of, any good or service, for which payment may be made under a federal healthcare program such as Medicare and Medicaid;
- federal civil and criminal false claims laws and civil monetary penalty laws, including the federal False Claims Act, which
  impose criminal and civil penalties, including civil whistleblower or qui tam actions, against individuals or entities for
  knowingly presenting, or causing to be presented, to the federal government, including the Medicare and Medicaid programs,
  claims for payment that are false or fraudulent or making a false statement to avoid, decrease or conceal an obligation to pay
  money to the federal government;
- the federal Health Insurance Portability and Accountability Act of 1996, or HIPAA, which imposes criminal and civil liability for executing a scheme to defraud any healthcare benefit program or making false statements relating to healthcare matters;
- HIPAA, as amended by the Health Information Technology for Economic and Clinical Health Act of 2009, and their respective
  implementing regulations, which imposes obligations, including mandatory contractual terms, on covered healthcare providers,
  health plans and healthcare clearinghouses, as well as their business associates, with respect to safeguarding the privacy,
  security, and transmission of individually identifiable health information; and
- analogous state and foreign laws and regulations, such as state anti-kickback and false claims laws, which may apply to sales or marketing arrangements and claims involving healthcare items or services reimbursed by non-governmental third-party payors, including private insurers; state and foreign laws that require pharmaceutical companies to comply with the pharmaceutical industry's voluntary compliance guidelines and the relevant compliance guidance promulgated by the federal government or otherwise restrict payments that may be made to healthcare providers; state and foreign laws that require drug manufacturers to report information related to payments and other transfers of value to physicians and other healthcare providers or marketing expenditures; and state and foreign laws governing the privacy and security of health information in certain circumstances, many of which differ from each other in significant ways and often are not preempted by HIPAA, thus complicating compliance efforts.

Efforts to ensure that our business arrangements with third parties will comply with applicable healthcare laws and regulations may involve substantial costs. It is possible that governmental authorities will conclude that our business practices may not comply with current or future statutes, regulations or case law involving applicable fraud and abuse or other healthcare laws and regulations. If our operations are found to be in violation of any of these laws or any other governmental regulations that may apply to us, we may be subject to significant civil, criminal, and administrative penalties, including, without limitation, damages, fines, imprisonment, exclusion from participation in government funded healthcare programs, such as Medicare and Medicaid, and the curtailment or restructuring of our operations. If any of the physicians or other healthcare providers or entities with whom we expect to do business is found to be not in compliance with applicable laws, it may be subject to criminal, civil or administrative sanctions, including exclusions from participation in government funded healthcare programs.

Previously enacted and future legislation may affect our ability to commercialize and the prices we obtain for any products that are approved in the U.S. or foreign jurisdictions.

In the U.S. and some foreign jurisdictions, there have been a number of legislative and regulatory changes and proposed changes regarding the healthcare system that could affect our ability to profitably sell or commercialize any product candidate, including KIO-101, KIO-201 and KIO-301, for which we obtain marketing approval or that we may in-license. The pharmaceutical industry has been a particular focus of these efforts and has been significantly affected by legislative initiatives. Current laws, as well as other healthcare reform measures that may be adopted in the future, may result in more rigorous coverage criteria and in additional downward pressure on the price that we receive for any approved product.

In the U.S., the Medicare Prescription Drug, Improvement, and Modernization Act of 2003 ("MMA") changed the way Medicare covers and pays for pharmaceutical products. Cost reduction initiatives and other provisions of this legislation could limit coverage of and reduce the price that we receive for any approved products. While the MMA applies only to product benefits for Medicare beneficiaries, private payors often follow Medicare coverage policy and payment limitations in setting their own reimbursement rates. Therefore, any reduction in reimbursement that results from the MMA or other healthcare reform measures may result in a similar reduction in payments from private payors.

In March 2010, former President Obama signed into law the Patient Protection and Affordable Care Act, as amended by the Health Care and Education Affordability Reconciliation Act (collectively "PPACA"). Among the provisions of PPACA of importance to our business, including, without limitation, our ability to commercialize and the prices we may obtain for any of our product candidates and that are approved for sale, are the following:

- an annual, nondeductible fee on any entity that manufactures or imports specified branded prescription drugs and biologic agents;
- an increase in the statutory minimum rebates a manufacturer must pay under the Medicaid Drug Rebate Program;
- a new Medicare Part D coverage gap discount program, in which participating manufacturers must agree to offer 50% point-of-sale discounts off negotiated drug prices during the coverage gap period as a condition for the manufacturer's outpatient drugs to be covered under Medicare Part D;
- expansion of healthcare fraud and abuse laws, including the federal False Claims Act and the federal Anti-Kickback Statute, and the addition of new government investigative powers, and enhanced penalties for noncompliance;
- extension of manufacturers' Medicaid rebate liability;
- expansion of eligibility criteria for Medicaid programs; and
- expansion of the entities eligible for discounts under the Public Health Service pharmaceutical pricing program.

In addition, other legislative changes have been proposed and adopted since PPACA was enacted. These changes include aggregate reductions to Medicare payments to providers of up to 2% per fiscal year, which went into effect in April 2013 and will remain in effect through 2030 unless additional Congressional action is taken. In January 2013, former President Obama signed into law the American Taxpayer Relief Act of 2012, which, among other things, reduced Medicare payments to several types of providers, and increased the statute of limitations period for the government to recover overpayments to providers from three to five years. These new laws may result in additional reductions in Medicare and other healthcare funding. In addition, it is possible that changes in administration and policy could result in additional proposals and/or changes to health care system legislation.

Additionally, there has been heightened governmental scrutiny in the U.S. of pharmaceutical pricing practices in light of the rising cost of prescription drugs and biologics. Such scrutiny has resulted in several recent congressional inquiries and proposed and enacted federal and state legislation designed to, among other things, bring more transparency to product pricing, review the relationship between pricing and manufacturer patient programs, and reform government program reimbursement methodologies for products. At both the federal and state level, legislatures are increasingly passing legislation and implementing regulations designed to control pharmaceutical and biological product pricing, including price or patient reimbursement constraints, discounts, restrictions on certain product access and marketing cost disclosure and transparency measures, and, in some cases, designed to encourage importation from other countries and bulk purchasing.

#### **Table of Contents**

We expect that these and other healthcare reform measures that may be adopted in the future may result in more rigorous coverage criteria and in additional downward pressure on the price that we receive for any approved drug. Any reduction in reimbursement from Medicare or other government programs may result in a similar reduction in payments from private payors. The implementation of cost containment measures or other healthcare reforms may prevent us from being able to generate revenue, attain profitability or commercialize our drugs.

The pricing of prescription pharmaceuticals is also subject to governmental control outside the U.S. In these countries, pricing negotiations with governmental authorities can take considerable time after the receipt of marketing approval for a product. To obtain reimbursement or pricing approval in some countries, we may be required to conduct a clinical trial that compares the cost-effectiveness of our product candidate to other available therapies. If reimbursement of our products is unavailable or limited in scope or amount, or if pricing is set at unsatisfactory levels, our ability to generate revenues and become profitable could be impaired.

# If we or our third-party manufacturers fail to comply with environmental, health and safety laws and regulations, we could become subject to fines or penalties or incur significant costs.

We and our third-party manufacturers are subject to numerous environmental, health and safety laws and regulations, including those governing laboratory procedures and the handling, use, storage, treatment and disposal of hazardous materials and wastes. From time to time and in the future, our operations may involve the use of hazardous and flammable materials, including chemicals and biological materials, and produce hazardous waste products. We generally contract with third parties for the disposal of these materials and wastes. We cannot eliminate the risk of contamination or injury from these materials. In the event of contamination or injury resulting from our use of hazardous materials, we could be held liable for any resulting damages, and any liability could exceed our resources. We also could incur significant costs associated with civil or criminal fines and penalties for failure to comply with such laws and regulations.

Although we maintain workers' compensation insurance to cover us for costs and expenses we may incur due to injuries to our employees, this insurance may not provide adequate coverage against potential liabilities.

In addition, we may incur substantial costs in order to comply with current or future environmental, health and safety laws and regulations. These current or future laws and regulations may impair our research, development, or production efforts. Our failure to comply with these laws and regulations also may result in substantial fines, penalties, or other sanctions.

Further, with respect to the operations of our third-party contract manufacturers, it is possible that if they fail to operate in compliance with applicable environmental, health and safety laws and regulations or properly dispose of wastes associated with our products, we could be held liable for any resulting damages, suffer reputational harm, or experience a disruption in the manufacture and supply of our product candidates or products.

# Risks Related to Employee Matters and Managing Growth

# Our future success depends on our ability to retain key executives and to attract, retain and motivate qualified personnel.

We are highly dependent on the research and development, clinical and business development expertise of Brian Strem, our Chief Executive Officer, as well as the other principal members of our management, scientific and clinical team and a number of third-party consultants. Although we have entered into an employment agreement with Dr. Strem, he may terminate his employment with us at any time. We do not maintain "key person" insurance for any of our executives or other employees.

Recruiting and retaining qualified scientific, clinical, manufacturing and sales and marketing personnel will also be critical to our success. The loss of the services of our executive officers or other key employees could impede the achievement of our research, development and commercialization objectives and seriously harm our ability to successfully implement our business strategy. Furthermore, replacing executive officers and key employees may be difficult and may take an extended period of time because of the limited number of individuals in our industry with the breadth of skills and experience required to successfully develop, gain regulatory approval of and commercialize products. Competition to hire from this limited pool is intense, and we may be unable to hire, train, retain or motivate these key personnel on acceptable terms given the competition among numerous pharmaceutical and biotechnology companies for similar personnel. The availability of qualified personnel in the markets in which we operate has declined in recent years and competition for such labor has increased, especially under the economic upheaval experienced throughout the COVID-19 pandemic. We also experience competition for the hiring of scientific and clinical personnel from universities and research institutions. In addition, we rely on consultants and advisors, including scientific and clinical advisors, to assist us in formulating our research and development and commercialization strategy. Our consultants and advisors may be employed by employers other than us and may have commitments under consulting or advisory contracts with other entities that may limit their availability to us. If we are unable to continue to attract and retain high quality personnel, our ability to pursue our growth strategy will be limited.

We expect to expand our development capabilities and potentially implement sales, marketing, and distribution capabilities, and as a result, we may encounter difficulties in managing our growth, which could disrupt our operations.

We may experience significant growth in the number of our employees and the scope of our operations, particularly in the areas of drug development, regulatory affairs and, if any of our product candidates receives marketing approval, sales, marketing, and distribution. To manage our potential future growth, we must continue to implement and improve our managerial, operational, and financial systems, expand our facilities and continue to recruit and train additional qualified personnel. Due to our limited financial resources and the limited experience of our management team in managing a company with such potential growth, we may not be able to effectively manage the expansion of our operations or recruit and train additional qualified personnel. The expansion of our operations may lead to significant costs and may divert our management and business development resources. Any inability to manage growth could delay the execution of our business plans or disrupt our operations.

## We may fail to realize any benefits and incur losses related to any acquisition.

The success of our strategic acquisitions will depend, in part, on our ability to successfully integrate the acquired businesses with our existing business, including our recent acquisitions of Panoptes Pharma Ges.m.b.H and Bayon Therapeutics, Inc. It is possible that the integration process could result in the loss of key employees, the disruption of ongoing business or inconsistencies in standards, controls, procedures, and policies that adversely affect our ability to maintain relationships with clients, customers and employees or to achieve the anticipated benefits of the acquisition. Successful integration may also be hampered by any differences between the operations and corporate culture of the two organizations. If we experience difficulties with the integration process, the anticipated benefits of the acquisition may not be realized fully, or at all, or may take longer to realize than expected.

# Risks Related to Our Common Stock

Because we do not anticipate paying any cash dividends on our capital stock in the foreseeable future, capital appreciation, if any, will be your sole source of gain.

We have never declared or paid cash dividends on our capital stock. We currently intend to retain all of our future earnings, if any, to finance the growth and development of our business. In addition, any future debt agreements that we may enter into, may preclude us from paying dividends without the lenders' consent or at all. As a result, capital appreciation, if any, of our common stock will be your sole source of gain for the foreseeable future.

# **General Risk Factors**

# The coronavirus pandemic could adversely impact our business, including clinical trials.

In December 2019, a novel strain of coronavirus, COVID-19, was reported to have surfaced in Wuhan, China. Since then, COVID-19 has spread globally. As the COVID-19 pandemic continues, we could experience disruptions that could severely impact our business and clinical trials, including:

• delays or difficulties in enrolling patients in clinical trials;

- delays or difficulties in clinical site initiation, including difficulties in recruiting clinical site investigators and clinical site staff;
- diversion of healthcare resources away from the conduct of clinical trials, including the diversion of hospitals serving as clinical trial sites and hospital staff supporting the conduct of clinical trials;
- interruption of key clinical trial activities, such as clinical trial site monitoring, due to limitations on travel imposed or recommended by federal or state governments, employers and others;
- limitations in employee resources that would otherwise be focused on the conduct of clinical trials, including because of sickness of employees or their families or the desire of employees to avoid contact with groups of people;
- delays in receiving approval from local regulatory authorities to initiate our planned clinical trials;
- delays in clinical sites receiving the supplies and materials needed to conduct our clinical trials;
- interruption in global manufacturing and shipping that may affect the transport of clinical trial materials and materials, including testing equipment and personal protective equipment, used at our facilities;
- changes in local regulations as part of a response to the COVID-19 coronavirus outbreak which may require us to change the ways in which clinical trials are conducted, which may result in unexpected costs;
- delays in necessary interactions with local regulators, ethics committees and other important agencies and contractors due to limitations in employee resources or forced furlough of government employees; and
- delay in the timing of interactions with the FDA due to absenteeism by federal employees or by the diversion of their efforts and attention to approval of other therapeutics or other activities related to COVID-19.

The global outbreak of the COVID-19 coronavirus continues to rapidly evolve. The extent to which COVID-19 may impact our business and clinical trials will depend on future developments, which are highly uncertain and cannot be predicted with confidence, such as the duration of the pandemic, the emergence of new variants, travel restrictions and social distancing in the U.S. and other countries, business closures or business disruptions and the effectiveness of actions taken in the U.S. and other countries to contain and treat the disease.

Laws and regulations governing international operations may preclude us from developing, manufacturing, and selling certain products outside of the U.S. and require us to develop and implement costly compliance programs.

We must dedicate additional resources to comply with numerous laws and regulations in each jurisdiction in which we plan to operate, including our operations in Austria. The Foreign Corrupt Practices Act ("FCPA") prohibits any U.S. individual or business from paying, offering, authorizing payment, or offering of anything of value, directly or indirectly, to any foreign official, political party or candidate for the purpose of influencing any act or decision of the foreign entity in order to assist the individual or business in obtaining or retaining business. The FCPA also obligates companies whose securities are listed in the U.S. to comply with certain accounting provisions requiring the company to maintain books and records that accurately and fairly reflect all transactions of the corporation, including international subsidiaries, and to devise and maintain an adequate system of internal accounting controls for international operations.

Compliance with the FCPA is expensive and difficult, particularly in countries in which corruption is a recognized problem. In addition, the FCPA presents particular challenges in the pharmaceutical industry, because, in many countries, hospitals are operated by the government, and doctors and other hospital employees are considered foreign officials. Certain payments to hospitals in connection with clinical trials and other work have been deemed to be improper payments to government officials and have led to FCPA enforcement actions

Various laws, regulations and executive orders also restrict the use and dissemination outside of the U.S., or the sharing with certain non-U.S. nationals, of information classified for national security purposes, as well as certain products and technical data relating to those products. Our foreign operations require us to dedicate additional resources to comply with these laws, and these laws may preclude us from developing, manufacturing, or selling certain products and product candidates outside of the U.S., which could limit our growth potential and increase our development costs.

The failure to comply with laws governing international business practices may result in substantial civil and criminal penalties and suspension or debarment from government contracting. The SEC also may suspend or bar issuers from trading securities on U.S. exchanges for violations of the FCPA's accounting provisions.

## Our business and operations would suffer in the event of system failures.

Despite the implementation of security measures, our internal computer systems, and those of our CROs and other third parties on which we rely, are vulnerable to damage from computer viruses, unauthorized access, natural disasters, terrorism, war and telecommunication and electrical failures. If such an event were to occur and cause interruptions in our operations, it could result in a material disruption of our drug development programs. For example, the loss of clinical trial data from completed or ongoing or planned clinical trials could result in delays in our regulatory approval efforts and significantly increase our costs to recover or reproduce the data. To the extent that any disruption or security breach were to result in a loss of or damage to our data or applications, or inappropriate disclosure of confidential or proprietary information, we could incur liability and the further development of our product candidates could be delayed.

Provisions in our corporate charter documents and under Delaware law could make an acquisition of our company, which may be beneficial to our stockholders, more difficult and may prevent attempts by our stockholders to replace or remove our current management.

Provisions in our restated certificate of incorporation and our amended and restated bylaws may discourage, delay or prevent a merger, acquisition or other change in control of our company that stockholders may consider favorable, including transactions in which you might otherwise receive a premium for your shares. These provisions could also limit the price that investors might be willing to pay in the future for shares of our common stock, thereby depressing the market price of our common stock. In addition, because our board of directors is responsible for appointing the members of our management team, these provisions may frustrate or prevent any attempts by our stockholders to replace or remove our current management by making it more difficult for stockholders to replace members of our board of directors. Among other things, these provisions:

- establish a classified board of directors such that only one of three classes of directors is elected each year;
- allow the authorized number of our directors to be changed only by resolution of our board of directors;
- limit the manner in which stockholders can remove directors from our board of directors;
- establish advance notice requirements for stockholder proposals that can be acted on at stockholder meetings and nominations to our board of directors;
- require that stockholder actions must be effected at a duly called stockholder meeting and prohibit actions by our stockholders by written consent;
- limit who may call stockholder meetings;
- authorize our board of directors to issue preferred stock without stockholder approval, which could be used to institute a "poison pill" that would work to dilute the stock ownership of a potential hostile acquirer, effectively preventing acquisitions that have not been approved by our board of directors; and
- require the affirmative vote of stockholders holding at least two-thirds of shares entitled to be cast to amend or repeal specified provisions of our restated certificate of incorporation or our amended and restated by

Moreover, because we are incorporated in Delaware, we are governed by the provisions of Section 203 of the Delaware General Corporation Law, which prohibits a person who owns in excess of 15% of our outstanding voting stock from merging or combining with us for a period of three years after the date of the transaction in which the person acquired in excess of 15% of our outstanding voting stock, unless the merger or combination is approved in a prescribed manner.

The price of our common stock may be volatile and fluctuate substantially, which could result in substantial losses for purchasers of our common stock.

Our stock price may be volatile. The stock market in general and the market for smaller specialty pharmaceutical companies in particular have experienced extreme volatility that has often been unrelated to the operating performance of particular companies. As a result of this volatility, you may not be able to sell your common stock at or above the price you paid for such shares. The market price for our common stock may be influenced by many factors, including:

- the success of competitive products or technologies;
- results of clinical trials of KIO-101, KIO-201, KIO-301 or any other product candidate that we may develop;
- results of clinical trials of product candidates of our competitors;
- regulatory or legal developments in the U.S. and other countries;
- developments or disputes concerning patent applications, issued patents or other proprietary rights;
- the recruitment or departure of key scientific or management personnel;
- the level of expenses related to any of our product candidates or clinical development programs;
- the results of our efforts to discover, develop, acquire or in-license additional products, product candidates or technologies for
  the treatment of ophthalmic diseases, the costs of commercializing any such products and the costs of development of any such
  product candidates or technologies;
- actual or anticipated changes in estimates as to financial results, development timelines or recommendations by securities analysts;
- variations in our financial results or those of companies that are perceived to be similar to us;
- changes in the structure of healthcare payment systems;
- reduction in stock price could indicate impairment of the goodwill and intangible assets;
- market conditions in the pharmaceutical and biotechnology sectors;
- general economic, industry and market conditions; and
- the other factors described in this "Risk Factors" section.

In the past, following periods of volatility in the market price of a company's securities, securities class-action litigation has often been instituted against that company. We also may face securities class-action litigation if we cannot obtain regulatory approvals for or if we otherwise fail to commercialize KIO-101, KIO-201 or KIO-301. Such litigation, if instituted against us, could cause us to incur substantial costs to defend such claims and divert management's attention and resources.

# We have received a notice from Nasdaq of non-compliance with its minimum bid price rules.

On February 23, 2022, we received a written notification (the "Notice Letter") from Nasdaq indicating that we were not in compliance with Nasdaq Listing Rule 5450(a)(1), as the closing bid price for our Common Stock was below the \$1.00 per share requirement for the last 30 consecutive business days. The Notice Letter stated that we have 180 calendar days, or until August 22, 2022 (the "Initial Compliance Period"), to regain compliance with the minimum bid price requirement. In accordance with Nasdaq Listing Rule 5810(c)(3)(A), we can regain compliance if the closing bid price of our Common Stock is at least \$1.00 for a minimum of 10 consecutive business days.

In the event that we do not regain compliance with Listing Rule 5450(a)(1) prior to the expiration of the compliance period, we will receive written notification that our securities are subject to delisting. At that time, we may appeal the delisting determination to a hearings panel pursuant to the procedures set forth in the applicable Nasdaq Listing Rules. A delisting of our Common Stock would have an adverse effect on the market liquidity of our Common Stock and, as a result, the market price for our Common Stock could become more volatile. Further, a delisting also could make it more difficult for us to raise additional capital. We intend to monitor the closing bid price of our common stock and may conduct a reverse stock split, if necessary, to regain compliance with the Nasdaq bid price rule.

## Our ability to use our net operating loss carryforwards and certain other tax attributes may be limited.

As of December 31, 2021, we had federal net operating loss carryforwards of approximately \$72.4 million, state net operating loss carryforwards of approximately \$51.9 million and aggregate federal and state research and development tax credit carryforwards of approximately \$2.5 million and \$0.5 million, respectively, available to reduce future taxable income. Certain of these federal and state net operating loss carryforwards and federal and state tax credit carryforwards will expire at various dates through 2041, if not utilized. Federal net operating losses generated as of December 31, 2017 will carry-forward until 2037 and net operating losses generated during the year ended December 31, 2018 and later will be carried forward indefinitely until utilized, but their utilization will be limited to 80% of taxable income. Utilization of these net operating loss and tax credit carryforwards may be subject to a substantial limitation under Sections 382 and 383 of the Internal Revenue Code of 1986, as amended, or the Code, and comparable provisions of state, local and foreign tax laws due to changes in ownership of our company that have occurred previously or that could occur in the future. Under Section 382 of the Code and comparable provisions of state, local and foreign tax laws, if a corporation undergoes an "ownership change," generally defined as a greater than 50% change by value in its equity ownership over a three-year period, the corporation's ability to use its pre-change net operating loss carryforwards and other pre-change tax attributes, such as research and development tax credits, to reduce its post-change income may be limited. We have not completed a study to determine whether our initial public offering, subsequent public and private offerings, and other transactions that have occurred may have triggered an ownership change limitation. We may also experience ownership changes in the future as a result of subsequent shifts in our stock ownership. As a result, if we generate taxable income, our ability to use our pre-change net operating loss and tax credits carryforwards to reduce U.S. federal and state taxable income may be subject to limitations, which could result in increased future tax liability to us. In addition, the Tax Cuts and Jobs Act ("TCJA") enacted on December 22, 2017 limits the amount of net operating losses that we are permitted to deduct in any taxable year to 80% of our taxable income in such year. The TCJA also eliminates the ability to carry back net operating losses to prior years, but allows net operating losses generated after 2017 to be carried forward indefinitely. As such, there is a risk that due to such items, our existing net operating losses could expire or be unavailable to offset future income. Our ability to use our net operating loss carryforwards and certain other tax attributes may be limited.

# Sales of a substantial number of shares of our common stock by our existing stockholders in the public market could cause our stock price to fall.

Sales of a substantial number of shares of our common stock in the public market or the perception that these sales might occur, could significantly reduce the market price of our common stock and impair our ability to raise adequate capital through the sale of additional equity securities.

We are a smaller reporting company and the reduced disclosure requirements applicable to smaller reporting companies may make our common stock less attractive to investors.

We are a smaller reporting company ("SRC") and a non-accelerated filer, which allows us to take advantage of exemptions from various reporting requirements that are applicable to other public companies that are not SRCs or non-accelerated filers, including not being required to comply with the auditor attestation requirements of Section 404 of the Sarbanes-Oxley Act of 2002, as amended, reduced disclosure obligations, including disclosures regarding executive compensation, in our Annual Report and our periodic reports and proxy statements and providing only two years of audited consolidated financial statements in our Annual Report and our periodic reports. We will remain an SRC until (a) the aggregate market value of our outstanding common stock held by non-affiliates as of the last business day our most recently completed second fiscal quarter exceeds \$250 million or (b) in the event we have over \$100 million in annual revenues, the aggregate market value of our outstanding common stock held by non-affiliates as of the last business day our most recently completed second fiscal quarter exceeds \$700 million. We cannot predict whether investors will find our common stock less attractive if we rely on certain or all of these exemptions. If some investors find our common stock less attractive as a result, there may be a less active trading market for our common stock and our stock price may be more volatile and may decline.

We incur increased costs as a result of operating as a public company, and our management is required to devote substantial time to new compliance initiatives and corporate governance practices.

As a public company, we incur significant legal, accounting, and other expenses that we did not incur as a private company. The Sarbanes-Oxley Act, the Dodd-Frank Wall Street Reform and Consumer Protection Act, FINRA rules and other applicable securities rules and regulations impose various requirements on public companies, including establishment and maintenance of effective disclosure and financial controls and corporate governance practices. Our management and other personnel need to devote a substantial amount of time to these compliance initiatives. Moreover, these rules and regulations increase our legal and financial compliance costs and make some activities more time-consuming and costly.

We continue to evaluate these rules and regulations and cannot predict or estimate the amount of additional costs we may incur or the timing of such costs. These rules and regulations are often subject to varying interpretations, in many cases due to their lack of specificity, and, as a result, their application in practice may evolve over time as new guidance is provided by regulatory and governing bodies. This could result in continuing uncertainty regarding compliance matters and higher costs necessitated by ongoing revisions to disclosure and governance practices.

Pursuant to Section 404 of the Sarbanes-Oxley Act, or Section 404, we are required to furnish a report by our management on our internal control over financial reporting. However, while we remain a non-accelerated filer, we will not be required to include an attestation report on internal control over financial reporting issued by our independent registered public accounting firm. To achieve compliance with Section 404 within the prescribed period, we have engaged in a process to document and evaluate our internal control over financial reporting. In this regard, we will need to continue to dedicate internal resources, engage outside consultants and adopt a detailed work plan to continue to assess and document the adequacy of internal control over financial reporting, continue steps to improve control processes as appropriate, validate through testing that controls are functioning as documented and implement a continuous reporting and improvement process for internal control over financial reporting. If we identify one or more material weaknesses in our internal control over financial reporting, it could result in an adverse reaction in the financial markets due to a loss of confidence in the reliability of our consolidated financial statements.

# A material amount of our assets represents intangible assets, and our net income would be reduced if our intangible assets become impaired.

As of December 31, 2021, intangible assets, net, represented approximately \$10.8 million, or 53% of our total assets. Goodwill in the amount of \$4.0 million was written off during the period. Goodwill is generated in our acquisitions when the cost of an acquisition exceeds the fair value of the net tangible and identifiable intangible assets we acquire. Goodwill and indefinite-lived intangible assets are subject to an impairment analysis at least annually based on fair value. Intangible assets relate primarily to in process research and development and patents acquired by us as part of our acquisitions of other companies and are subject to an impairment analysis whenever events or changes in circumstances exist that indicate that the carrying value of the intangible asset might not be recoverable. If market and economic conditions or business performance deteriorate, the likelihood that we would record an impairment charge would increase, which impairment charge could materially and adversely affect our financial condition and operating results.

We have identified material weaknesses in our internal control over financial reporting. If we are unable to remediate these material weaknesses, or if we experience additional material weaknesses in the future or otherwise fail to maintain an effective system of internal controls, we may not be able to accurately or timely requirements applicable to public companies, which may adversely affect investor confidence in us, and, as a result, the market price of our common stock.

Our management is responsible for establishing and maintaining adequate internal control over financial reporting designed to provide reasonable assurance regarding the reliability of financial reporting and the preparation of consolidated financial statements for external purposes in accordance with GAAP. Our management is likewise required, on a quarterly basis, to evaluate the effectiveness of our internal controls and to disclose any changes and material weaknesses identified through such evaluation in those internal controls. A material weakness is a deficiency, or combination of deficiencies in internal control over financial reporting such that there is a reasonable possibility that a material misstatement of our consolidated financial statements will not be prevented or detected on a timely basis.

As described elsewhere in this Report, we have identified the following material weaknesses:

- We did not design or maintain an effective control environment commensurate with our financial reporting requirements. We lacked a sufficient number of professionals with an appropriate level of accounting knowledge, training and experience to appropriately analyze, record and disclose accounting matters timely and accurately. Additionally, the limited personnel resulted in our inability to consistently establish appropriate authorities and responsibilities in pursuit of our financial reporting objectives, as demonstrated by, among other things, our insufficient segregation of duties in our accounting function. This material weakness further contributed to the material weakness below.
- We did not design and maintain formal accounting policies, processes, and controls to analyze, account for and disclose significant and unusual transactions, including business combination accounting for stock-based compensation, analysis of goodwill and indefinite-lived asset impairment and contingent consideration.
- For our systems, some of the former finance staff-maintained IT access to systems and controls.

As a result of these material weaknesses, our management concluded that our internal control over financial reporting was not effective as of December 31, 2021. These material weaknesses contributed to a material misstatement of our indefinite-lived assets and related impairment, Goodwill, Goodwill impairment, contingent consideration, change in fair value of contingent consideration, additional paid-in capital, accumulated deficit, and related financial disclosures for the Affected Periods.

To respond to these material weaknesses, we have devoted, and plan to continue to devote, significant effort and resources to the remediation and improvement of our internal control over financial reporting. While we have processes to identify and appropriately apply applicable accounting requirements, we plan to enhance these processes to better evaluate our research and understanding of the nuances of the complex accounting standards that apply to our consolidated financial statements. Our plans currently include providing enhanced access to accounting literature, research materials and documents and increased communication among our personnel and third-party professionals with whom we consult regarding complex accounting applications. The elements of our remediation plan can only be accomplished over time, and we can offer no assurance that these initiatives will ultimately have the intended effects. For a discussion of management's consideration of the material weaknesses identified related to our accounting for a significant and unusual transaction related to the contingent consideration we recorded in connection with our acquisitions, see "Note 2—Restatement of Previously Issued Consolidated Financial Statements" to the accompanying consolidated financial statements, as well as Part II, Item 9A: Controls and Procedures included in this Report.

Any failure to maintain such internal control could adversely impact our ability to report our financial position and results from operations on a timely and accurate basis. If our consolidated financial statements are not accurate, investors may not have a complete understanding of our operations. Likewise, if our consolidated financial statements are not filed on a timely basis, we could be subject to sanctions or investigations by the stock exchange on which our ordinary shares and other securities are listed, the SEC or other regulatory authorities. In either case, there could result a material adverse effect on our business. Ineffective internal controls could also cause investors to lose confidence in our reported financial information which could have a negative effect on the trading price of our stock.

## **Table of Contents**

We can give no assurance that the measures we have taken and plan to take in the future will remediate the material weaknesses identified or that any additional material weaknesses or restatements of financial results will not arise in the future due to a failure to implement and maintain adequate internal control over financial reporting or circumvention of these controls. In addition, even if we are successful in strengthening our controls and procedures, in the future those controls, and procedures may not be adequate to prevent or identify irregularities or errors or to facilitate the fair presentation of our consolidated financial statements

## We may face litigation and other risks because of the material weakness in our internal control over financial reporting.

Based on management's evaluation and the Audit Committees consultation with our financial and legal advisors, we concluded that it was appropriate to restate our previously issued audited consolidated financial statements as of December 31, 2021 and 2020. We determined that material weaknesses in our internal controls over financial reporting contributed to the need to restate our consolidated financial statements.

As a result of this material weakness, the restatement, the change in accounting for the goodwill and contingent consideration, and other matters raised or that may in the future be raised by the SEC, we face potential for litigation or other disputes which may include, among others, claims invoking the federal and state securities laws, contractual claims or other claims arising from the restatement and material weakness in our internal control over financial reporting and the preparation of our consolidated financial statements. As of the date of this Report, we have no knowledge of any such litigation or dispute. However, we can provide no assurance that such litigation or dispute will not arise in the future. Any such litigation or dispute, whether successful or not, could have a material adverse effect on our business, results of operations and financial condition or our ability to complete a business combination.

## Item 1B. Unresolved Staff Comments.

None.

## Item 2. Properties.

We currently have two facilities including our principal executive office located at 391 Chipeta Way, Suite H, Salt Lake City UT, 84108, and our office located at Reisnerstraße 34/1, 1030 Wien, Austria. Our office located at 271 Waverley Oaks Road, Suite 108, Waltham, MA 02452 was closed March 31, 2022. We conduct our operations using third-party manufacturing facilities and trial sites. We believe our current facilities are adequate for our needs for the foreseeable future.

## Item 3. Legal Proceedings.

While we are not currently a party to any legal proceedings, from time to time we may be a party to a variety of legal proceedings that arise in the normal course of our business.

# Item 4. Mine Safety Disclosures.

Not Applicable.

## PART II

Item 5. Market for Registrant's Common Equity, Related Stockholder Matters and Issuer Purchases of Equity Securities.

#### **Market Information**

Our Common Stock currently trades on The Nasdaq Capital Market under the symbol "KPRX." Our common stock began trading on the OTCQB Venture Marketplace on February 13, 2015 in connection with our initial public offering under the symbol "EYEG." Prior to that time, there was no established public trading market for our Common Stock. On July 31, 2015, our Common Stock began trading on The Nasdaq Capital Market. In connection with our name change, we changed our symbol on The Nasdaq Capital Market to "KPRX" effective as of November 8, 2021.

There were 143 holders of record of our common stock as of April 13, 2022. This number does not include beneficial owners whose shares were held in street name.

# **Dividend Policy**

We have never declared or paid any cash dividends on our capital stock. We currently intend to retain future earnings, if any, and all currently available funds for use in the operation of our business and do not anticipate paying any cash dividends in the foreseeable future. Any future determination related to our dividend policy will be made at the discretion of our board of directors after considering our financial condition, results of operations, capital requirements, business prospects and other factors the board of directors deems relevant, and subject to the restrictions contained in our current or future financing instruments.

# **Recent Sales of Unregistered Securities**

None.

## Item 6. Selected Financial Data.

Not Applicable.

# Item 7. Management's Discussion and Analysis of Financial Condition and Results of Operations.

# Forward-Looking Statements

The following section of this Annual Report on Form 10-K/A entitled "Management's Discussion and Analysis of Financial Condition and Results of Operations" contains statements that are not statements of historical fact and are forward-looking statements within the meaning of federal securities laws. These statements involve known and unknown risks, uncertainties and other factors that may cause our actual results, performance or achievements to be materially different from any future results, performance or achievements expressed or implied by the forward-looking statements. These statements reflect our current views with respect to future events and are based on assumptions and subject to risks and uncertainties. Factors that may cause our actual results to differ materially from those in the forward-looking statements include those factors described in "Item 1A. Risk Factors" beginning on page 27 of this Annual Report on Form 10-K/A. You should carefully review all of these factors, as well as the comprehensive discussion of forward-looking statements on page 1 of this Annual Report on Form 10-K/A.

#### Restatement

This following discussion and analysis of our financial condition and results of operations has also been amended and restated to give effect to the restatement of our consolidated financial statements as described below, in the Explanatory Note and in Note 2—Restatement of Previously Issued Consolidated Financial Statements of the notes to the consolidated financial statements contained herein. The restated Results of Operations include discussion of the components of net income (loss), including but not limited to operating expenses, other income, net and income taxes, for the consolidated financial statements for the fiscal years ended December 31, 2021 and 2020.

As discussed in the Explanatory Note to this Amendment, we are filing this Amendment to amend our Original Report as of and for the years ended December 31, 2021 and 2020, which was originally filed with the SEC on April 15, 2022. The purpose of this Amendment is to restate our previously issued consolidated financial statements and related financial information as of and for the years ended December 31, 2021 and 2020 and the condensed consolidated statements for the three months ended March 31, 2021, the three and six months ended June 30, 2021, and the three and nine months ended September 30, 2021. The restatement relates to the accounting for our acquisitions and the corresponding in-process R&D impairment, goodwill, goodwill impairment, contingent consideration liability, change in fair value of contingent consideration expense, additional paid-in capital, and accumulated deficit. The Company has also corrected immaterial errors related to the classification of the change in fair value of contingent consideration and gain on disposal of a foreign entity from other income to operating income within the accompanying consolidated statement of operations and comprehensive loss for the years ended December 31, 2021 and 2020. The changes in accounting did not have any impact on our liquidity or cash position.

## **Business Overview**

We are a clinical-stage specialty pharmaceutical company developing and commercializing products for the treatment of ophthalmic diseases. We were formed as a Delaware corporation on December 26, 2004 under the name of EyeGate Pharmaceuticals, Inc., and changed our name to Kiora Pharmaceuticals, Inc. effective November 8, 2021. We were originally incorporated in 1998 under the name of Optis France S.A. in Paris, France. At that time, the name of the French corporation was changed to EyeGate Pharma S.A.S. and became a subsidiary of EyeGate Pharmaceuticals, Inc. EyeGate Pharma S.A.S. was dissolved effective December 30, 2020. We have four wholly-owned subsidiaries: Jade Therapeutics, Inc., Kiora Pharmaceuticals, GmbH (formerly known as Panoptes Pharma Ges.m.b.H.), Bayon Therapeutics, Inc., and Kiora Pharmaceuticals Pty Ltd (formerly known as Bayon Therapeutics Pty Ltd).

Our lead product is KIO-301 with an initial focus on patients with later stages of disease progression due to Retinitis Pigmentosa (any and all sub-forms). KIO-301 is a potential vision-restoring small molecule that acts as a "photoswitch" specifically designed to restore vision in patients with inherited and age-related degenerative retinal diseases. The molecule is specifically designed to restore the eyes' ability to perceive and interpret light in visually impaired patients. It selectively enters viable downstream retinal ganglion cells (no longer receiving electrical input due to degenerated rods and cones) and is intended to turn them into light sensing cells, capable of signaling the brain as to the presence or absence of light. We expect to initiate a Phase 1b clinical trial in third quarter of 2022. On March 17, 2022, we were granted Orphan Drug Designation by the U.S. FDA for the API in KIO-301. KIO-301 (formerly known as B-203) was acquired through the Bayon transaction which closed October 21, 2021.

KIO-101 is a product that focuses on patients with OPRA. KIO-101 is a next-generation, non-steroidal, immuno-modulatory and small-molecule inhibitor of Dihydroorotate Dehydrogenase ("DHODH") with what we believe to be best-in-class picomolar potency and a validated immune modulating mechanism designed to overcome the off-target side effects and safety issues associated with commercially available DHODH inhibitors. In the fourth quarter of 2021, we reported top-line safety and tolerability data from a phase 1b proof-of-concept ("POC") study evaluating KIO-101 in patients with ocular surface inflammation. We expect to initiate a Phase 2 clinical trial in the second half of 2022. KIO-101 (formerly known as PP-001) was acquired through the acquisition of Panoptes Pharma Ges.m.b.H "Panoptes" in the fourth quarter of 2020.

In addition, we are developing KIO-201, for patients undergoing PRK surgery for corneal wound repair after refractive surgery. KIO-201 is a modified form of the natural polymer hyaluronic acid, designed to protect the ocular surface to permit re-epithelialization of the cornea and improve and maintain ocular surface integrity. KIO-201 has unique properties that help hydrate and protect the ocular surface.

In May 2020, we were granted a loan (the "Loan") from Silicon Valley Bank in the amount of \$0.278 million pursuant to the Paycheck Protection Program (the "PPP") under Division A, Title I of the Coronavirus Aid, Relief, and Economic Security Act ("CARES Act"), which was enacted in March 2020. The Loan could have been prepaid by us at any time prior to maturity with no prepayment penalties. Funds from the Loan were only permitted to be used for payroll costs, costs used to continue group health care benefits, mortgage payments, rent, utilities, and interest on other debt obligations incurred before February 15, 2020 ("Qualifying Expenses"). We used the entire Loan amount for Qualifying Expenses. Under the terms of the PPP, certain amounts of the Loan could be forgiven if they are used for Qualifying Expenses as described in the CARES Act. In April 2021, we were notified by the Small Business Administration ("SBA") that this Loan was forgiven in full.

Throughout our history, we have not generated significant revenue. We have never been profitable, and from inception through December 31, 2021, our losses from operations have aggregated \$120.9 million. Our Net Loss was approximately \$13.8 million and \$6.9 million for the twelve months ended December 31, 2021 and 2020, respectively. We expect to incur significant expenses and increasing operating losses for the foreseeable future as we continue the development and clinical trials of and seek regulatory approval for our KIO-101, KIO-201 and KIO-301 product candidates, and any other product candidates we advance to clinical development. If we obtain regulatory approval for KIO-101, KIO-201 and KIO-301, we expect to incur significant expenses to create an infrastructure to support the commercialization of KIO-101, KIO-201 and KIO-301 including sales, marketing and distribution functions.

The continued spread of the COVID-19 pandemic could adversely impact our clinical studies. In addition, COVID-19 has resulted in significant governmental measures being implemented to control the spread of the virus, including quarantines, travel restrictions, and business shutdowns. COVID-19 has also caused volatility in the global financial markets and threatened a slowdown in the global economy, which could negatively affect our ability to raise additional capital on attractive terms or at all. See "Item 1A. Risk Factors" above. The extent to which COVID-19 may impact our business will depend on future developments, which are highly uncertain and cannot be predicted with confidence, such as the duration of the outbreak, the emergence of new variants, and the effectiveness of actions to contain and treat COVID-19. We cannot presently predict the scope and severity of any potential disruptions to our business, including to our ongoing and planned clinical studies. Any such shutdowns or other business interruptions could result in material and negative effects to our ability to conduct our business in the manner and on the timelines presently planned, which could have a material adverse impact on our business, results of operation, and financial condition. As of the date of this report, there have been no material adverse effects to our ongoing business operations from COVID-19.

We will need additional financing to support our continuing operations. We will seek to fund our operations through public or private equity, debt financings, license and development agreements, or other sources, which may include collaborations with third parties. Adequate additional financing may not be available to us on acceptable terms, or at all. Our failure to raise capital as and when needed would have a negative impact on our financial condition and our ability to pursue our business strategy. These conditions raise substantial doubt about our ability to continue as a going concern. We will need to generate significant revenue to achieve profitability, and we may never do so.

## **Financial Overview**

#### Revenues

To date, we have recognized collaboration revenue from U.S. and foreign government grants made to Jade and Panoptes, as well as from license agreements as performance obligations toward milestones were met. See Note 3 to our consolidated financial statements, "Summary of Significant Accounting Policies". We expect to continue to incur significant operating losses as we fund research and clinical trial activities relating to our therapeutic assets, consisting of our photoswitch, DHODH and modified HA-based products, or any other product candidate that we may develop. There can be no guarantee that the losses incurred to fund these activities will succeed in generating revenue.

## Research and Development Expenses

We expense all research and development expenses as they are incurred. Research and development expenses primarily include:

- non-clinical development, preclinical research, and clinical trial and regulatory-related costs;
- expenses incurred under agreements with sites and consultants that conduct our clinical trials;
- expenses related to generating, filing, and maintaining intellectual property; and
- employee-related expenses, including salaries, bonuses, benefits, travel, and stock-based compensation expense.

Substantially all of our research and development expenses to date have been incurred in connection with KIO-201 and our former legacy products. We expect our research and development expenses to increase for the near future as we advance KIO-101, KIO-201, KIO-301, and any other product candidate through clinical development, including the conduct of our planned clinical trials. The process of conducting clinical trials necessary to obtain regulatory approval is costly and time consuming. We are unable to estimate with any certainty the costs we will incur in the continued development of our KIO-101, KIO-201, KIO-301, and any other product candidate that we may develop. Clinical development timelines, the probability of success and development costs can differ materially from expectations.

We may never succeed in achieving marketing approval for our product candidate.

The costs of clinical trials may vary significantly over the life of a project owing to, but not limited to, the following:

- per patient trial costs;
- the number of sites included in the trials;
- the countries in which the trials are conducted;
- the length of time required to enroll eligible patients;
- the number of patients that participate in the trials;
- the number of doses that patients receive;
- the cost of comparative agents used in trials;
- the drop-out or discontinuation rates of patients;
- potential additional safety monitoring or other studies requested by regulatory agencies;
- the duration of patient follow-up; and

• the efficacy and safety profile of the product candidate.

We do not expect our product candidates to be commercially available, if at all, for the next several years.

## General and Administrative Expenses

General and administrative expenses consist primarily of salaries and related benefits, including stock-based compensation. Our general and administrative expenses consisted primarily of payroll expenses for our full-time employees. Other general and administrative expenses include professional fees for auditing, tax, patent costs and legal services.

We expect that general and administrative expenses will remain consistent for the near future until commercialization of our photoswitch, DHODH and modified HA-based products, which could lead to an increase in these expenses.

#### Other Income, Net

Other income, net consists primarily of contingent consideration changes, interest income we earn on interest-bearing accounts, and interest expense incurred on our outstanding financing arrangements.

# Critical Accounting Policies and Significant Judgments and Estimates

Our management's discussion and analysis of our financial condition and results of operations is based on our consolidated financial statements, which we have prepared in accordance with accounting principles generally accepted in the United States, or U.S. GAAP. The preparation of these consolidated financial statements requires us to make estimates and assumptions that affect the reported amounts of assets and liabilities and the disclosure of contingent assets and liabilities at the date of the consolidated financial statements, as well as the expenses during the reporting periods. We evaluate these estimates and judgments on an ongoing basis. We base our estimates on historical experience and on various other factors that we believe are reasonable under the circumstances, the results of which form the basis for making judgments about the carrying value of assets and liabilities that are not readily apparent from other sources. Our actual results may differ materially from these estimates under different assumptions or conditions.

While our significant accounting policies are more fully described in Note 3 to our consolidated financial statements appearing elsewhere in this Annual Report on Form 10-K/A, we believe that the following accounting policies are the most critical for fully understanding and evaluating our financial condition and results of operations.

## **Business Combinations**

We applied the provisions of Accounting Standards Codification ("ASC") Topic 805, "Business Combinations," in the accounting for our acquisitions of Bayon and Panoptes. It required us to recognize the assets acquired and the liabilities assumed at their acquisition date fair values, which were determined using market, income, and cost approaches, or a combination. Goodwill as of the respective acquisition date was measured as the excess of consideration transferred over the net of the acquisition date fair value of the assets acquired and the liabilities assumed. Goodwill is generally the result of expected synergies of the combined company or an assembled workforce. Indefinite-lived intangible assets acquired were in-process research and development. The fair value for these intangible assets was determined using the income approach. Under the income approach, fair value reflects the present value of the projected cash flows that are expected to be generated by the products incorporating the in-process research and development, if successful.

## Goodwill and intangible assets

Goodwill represents the excess of the purchase price over the estimated fair value of the identifiable assets acquired and liabilities assumed in a business combination. The Company evaluates goodwill for impairment annually or when a triggering event occurs that could indicate a potential impairment. The evaluation for impairment includes assessing qualitative factors or performing a quantitative analysis to determine whether it is more-likely-than-not that the fair value of net assets is below the carrying amount. The goodwill was related to the 2021 acquisition of Bayon and 2020 acquisition of Pantones, which represents the excess of the purchase price over the estimated fair value of the net assets acquired. For the year ended December 31, 2021, we have a \$4.04 million impairment loss related to goodwill.

Intangible assets acquired in a business combination are recognized separately from goodwill and are initially recognized at fair value at the acquisition date. The Company tests intangible assets for impairment as of December 31 of each year or more frequently if indicators of impairment are present. The authoritative accounting guidance provides an optional qualitative assessment for any indicators that indefinite-lived intangible assets are impaired. If it is determined that it is more likely than not that the indefinite-lived intangible assets are impaired, the fair value of the indefinite-lived intangible assets is compared with the carrying amount and impairment is recorded for any excess of the carrying amount over the fair value of the indefinite-lived intangible assets.

During the fourth quarter ended December 31, 2021, the Company performed the annual evaluation of its intangible assets for impairment. The Company considered the development timelines for its program and noted no qualitative factors that would indicate potential impairment of its intangible assets. The Company also performed a quantitative analysis for impairment analysis and based on this analysis, the fair value of these products was greater than their carrying value as of December 31, 2021.

## Accrued Research and Development Expenses

As part of the process of preparing the consolidated financial statements, we are required to estimate and accrue research and development expenses. This process involves the following:

- communicating with our applicable personnel to identify services that have been performed on our behalf and estimating the
  level of service performed and the associated cost incurred for the service when we have not yet been invoiced or otherwise
  notified of actual cost:
- estimating and accruing expenses in our consolidated financial statements as of each balance sheet date based on facts and circumstances known to us at the time; and
- periodically confirming the accuracy of our estimates with selected service providers and making adjustments, if necessary.

Examples of estimated research and development expenses that we accrue include:

- fees paid to contract research organizations and investigative sites in connection with clinical studies;
- fees paid to contract manufacturing organizations in connection with non-clinical development, preclinical research, and the production of clinical study materials; and
- professional service fees for consulting and related services.

We base our expense accruals related to non-clinical development, preclinical studies, and clinical trials on our estimates of the services received and efforts expended pursuant to contracts with organizations/consultants that conduct and manage clinical studies on our behalf. The financial terms of these agreements vary from contract to contract and may result in uneven payment flows. Payments under some of these contracts may depend on many factors, such as the successful enrollment of patients, site initiation and the completion of clinical study milestones. Our service providers invoice us as milestones are achieved and monthly in arrears for services performed. In accruing service fees, we estimate the time period over which services will be performed and the level of effort to be expended in each period. If we do not identify costs that we have begun to incur or if we underestimate or overestimate the level of services performed or the costs of these services, our actual expenses could differ from our estimates. To date, we have not experienced significant changes in our estimates of accrued research and development expenses after a reporting period.

However, due to the nature of estimates, we cannot assure you that we will not make changes to our estimates in the future as we become aware of additional information about the status or conduct of our clinical studies and other research activities.

# **Contingent Consideration**

The Company initially values contingent consideration related to business combinations using a probability-weighted calculation of potential payment scenarios discounted at rates reflective of the risks associated with the expected future cash flows. Key assumptions used to estimate the fair value of contingent consideration include the probability of success, discount rate and updated timing of payment. After the initial valuation, the Company will use its best estimate to measure contingent consideration at each subsequent reporting period. Gains and losses are recorded in operating expenses within the consolidated statements of operations and comprehensive income.

# Stock-Based Compensation

We have issued options to purchase our common stock and restricted stock. Stock-based compensation cost is measured at the grant date based on the fair value of the award and is recognized as expense over the requisite service/vesting period. Determining the appropriate fair value model and calculating the fair value of stock-based payment awards require the use of highly subjective assumptions, including the expected life of the stock-based payment awards and stock price volatility.

We estimate the grant date fair value of stock options and the related compensation expense, using the Black-Scholes option valuation model. This option valuation model requires the input of subjective assumptions including: (1) expected life (estimated period of time outstanding) of the options granted, (2) volatility, (3) risk-free rate and (4) dividends. In general, the assumptions used in calculating the fair value of stock-based payment awards represent management's best estimates, but the estimates involve inherent uncertainties and the application of management judgment. As a result, if factors change and we use different assumptions, our stock-based compensation expense could be materially different in the future.

### Recent Accounting Pronouncements

None noted.

#### **Other Information**

# Net Operating Loss Carryforwards

As of December 31, 2021, we have federal and state income tax net operating loss ("NOL") carryovers of approximately \$72.370 million and \$51.930 million, respectively. Federal NOL carryovers as of December 31, 2017 totaling \$46.055 million and state NOL carryovers as of December 31, 2021 totaling \$49.894 million will expire at various dates through 2041 and state NOL carryovers as of December 31, 2021 of \$2.037 million can be carried forward indefinitely but limited to offset 80% of taxable income. Federal NOL carryovers generated during the years ended December 31, 2018 and forward totaling \$26.316 million will be carried forward indefinitely, but their utilization will be limited to 80% of taxable income. The Company has foreign net operating loss carryforwards of \$9.405 million as of December 31, 2021, which can be carried forward indefinitely. As of December 31, 2021 we also have federal and state research and development tax credit carryforwards of approximately \$2.456 million and \$0.503 million, respectively, to offset future income taxes, which expire at various times through 2041.

Utilization of these net operating loss and tax credit carryforwards may be subject to a substantial limitation under Sections 382 and 383 of the Internal Revenue Code of 1986, as amended, or the Code, and comparable provisions of state, local and foreign tax laws due to changes in ownership of our company that have occurred previously or that could occur in the future. Under Section 382 of the Code and comparable provisions of state, local and foreign tax laws, if a corporation undergoes an "ownership change," generally defined as a greater than 50% change by value in its equity ownership over a three-year period, the corporation's ability to use its pre-change net operating loss carryforwards and other pre-change tax attributes, such as research and development tax credits, to reduce its post-change income may be limited. We have not completed a study to determine whether our initial public offering, our registered direct offering, our follow-on public offerings, and other transactions that have occurred over the past three years may have triggered an ownership change limitation. We may also experience ownership changes in the future as a result of subsequent shifts in our stock ownership. As a result, if we generate taxable income, our ability to use our pre-change net operating loss and tax credits carryforwards to reduce U.S. federal and state taxable income may be subject to limitations, which could result in increased future tax liability to us. In addition, the TCJA enacted on December 22, 2017 limits the amount of NOLs that we are permitted to deduct in any taxable year to 80% of our taxable income in such year. The TCJA also eliminates the ability to carry back NOLs to prior years but allows NOLs generated after 2017 to be carried forward indefinitely. As such, there is a risk that due to such items, our existing NOLs could expire or be unavailable to offset future income.

# JOBS Act

Effective December 31, 2020, we are no longer considered an "emerging growth company" under the Jumpstart Our Business Startups Act of 2012.

# **Results of Operations**

# Comparison of Years Ended December 31, 2021 and 2020

The following table summarizes the results of our operations for the years ended December 31, 2021 and 2020:

		Year Ended December 31,		
	2021	2020	Change	
Collaboration Revenue	<u>\$</u>	\$ 12,059	\$ (12,059)	
Operating Expenses:				
Research and Development	(5,350,264)	(3,566,045)	(1,784,219)	
General and Administrative	(5,323,649)	(4,658,769)	(664,880)	
Goodwill Impairment	(4,037,811)	_	(4,037,811)	
Change in Fair Value of Contingent Consideration	475,956	1,230,170	(754,214)	
Gain on Disposal of Foreign Entity		113,717	(113,717)	
Total Operating Expenses	(14,235,768)	(6,880,927)	(7,354,841)	
Operating Loss Before Other Income	(14,235,768)	(6,868,868)	(7,366,900)	
Other Income, Net	272,480	19,153	253,327	
Loss Before Income Tax Benefit (Expense)	(13,963,288)	(6,849,715)	(7,113,573)	
Income Tax Benefit (Expense)	192,603	(12,055)	204,658	
Net Loss	\$ (13,770,685)	\$ (6,861,770)	\$ (6,908,915)	

Collaboration Revenue. There was no Collaboration Revenue for the year ended December 31, 2021, compared to \$0.012 million for the year ended December 31, 2020. The revenue recognized for the year ended December 31, 2020 related to the Panoptes acquisition and the accompanying revenue generated from government funds from the date of its acquisition.

Research and Development Expenses. Research and Development Expenses increased by \$1.8 million due to development costs for KIO-101, KIO-201 and KIO-301, as well as personnel related costs from the Panoptes acquisition. These increases were partially offset by a decrease in costs related to KIO-201, as well as costs related to the expiration of a prepaid agreement with a research vendor in the first quarter of 2020.

General and Administrative Expenses. General and Administrative Expenses increased by \$0.7 million due to increases in personnel related costs and professional fees.

Goodwill Impairment Loss. Goodwill Impairment Loss increased due to the write-off of Goodwill.

Change in Fair Value of Contingent Consideration. Contingent Consideration decreased \$0.8 million. The change in contingent consideration is primarily due to a change in the probability of success and discount rate for the calculation of fair value of the contingent consideration.

Other Income, Net. Other Income, Net increased by \$0.3 million due to gain of \$0.3 million as a result of the full forgiveness of the Loan under the PPP.

*Income Tax Benefit (Expense)*. Income Tax Benefit (Expense) increased by \$0.2 million. With the increase in the IPR&D asset for Bayon a portion of the valuation allowance was released as a result of the Bayon acquisition.

# **Liquidity and Capital Resources**

Since becoming a public company in 2015, we have financed our operations from several registered offerings and private placements of our securities, payments from license agreements, and U.S. and foreign government grants. From inception through June 23, 2022, we have raised a total of approximately \$118.6 million from such sales of our equity and debt securities, both as a public company and prior to our IPO, as well as approximately \$14.9 million in payments received under our license agreements and government grants and \$0.3 million received pursuant to the Loan under the PPP, which was fully forgiven in April of 2021.

On January 3, 2020, we completed a registered direct offering for 500,000 shares of Common Stock with a purchase price of \$10.00 per share. Our total net proceeds from the offering were approximately \$4.5 million.

On January 6, 2021, we completed a private placement of 1,531,101 shares of Common Stock and warrants to purchase up to 1,531,101 shares of Common Stock to an affiliate of Armistice Capital, LLC, with a combined purchase price per share and warrant of \$5.225. The total net proceeds from the private placement were approximately \$8.0 million. The warrants have an exercise price of \$5.225 per share, subject to adjustments as provided under the terms of the warrants, and will be exercisable on the six-month anniversary of their issuance date. The warrants are exercisable for five years from the issuance date.

On August 11, 2021, we completed a registered direct offering for 4,668,844 shares of Common Stock with a purchase price of \$2.3025 per share. We also completed a concurrent private placement of unregistered warrants to purchase up to an aggregate of 2,334,422 shares of Common Stock at an exercise price of \$2.24 per share that are exercisable immediately upon issuance and will expire five and one-half years following the date of issuance. The total net proceeds to us from the offering were approximately \$9.8 million.

At December 31, 2021, we had unrestricted cash and cash equivalents totaling approximately \$7.855 million.

# Comparison of Years Ended December 31, 2021 and 2020

The following table sets forth the primary sources and uses of cash for the years ended December 31, 2021 and 2020:

	Year Ended I	Year Ended December 31,	
	2021	2020	
Net Cash Used in Operating Activities	\$ (10,675,390)	\$ (7,317,169)	
Net Cash Used in Investing Activities	(157,020)	(244,438)	
Net Cash Provided by Financing Activities	\$ 17,582,926	\$ 4,997,503	

Operating Activities. During the year ended December 31, 2021, we recorded a net loss of \$13.8 million and adjusted primarily for goodwill impairment loss of \$4.0 million, non-cash expense for stock-based compensation in the amount of \$0.8 million, which was partially offset by an increase in tax credits receivable of \$0.4 million, a decrease in contingent consideration of \$0.5 million and a decrease in accounts payable and accrued expenses of \$0.3 million. During the year ended December 31, 2020, we recorded a net loss of \$6.9 million and adjusted primarily for a decrease in contingent consideration of \$1.2 million, which was partially offset by non-cash expense for stock-based compensation in the amount of \$0.7 million.

*Investing Activities*. During the year ended December 31, 2021, net cash used related to the acquisition of Bayon, as well as the purchase of office furniture and fixtures. During the year ended December 31, 2020, net cash used mainly related to acquisition of Panoptes and the dissolution of EyeGate Pharma S.A.S.

Financing Activities. During the year ended December 31, 2021, we received net proceeds of \$9.8 million from the completion of a registered direct offering, as well as net proceeds of \$8.0 million from the completion of a private placement. During the year ended December 31, 2020 we received net proceeds of \$4.5 million from the completion of a registered direct stock offering, \$0.3 million of Loan funds from the PPP and \$0.2 million from the exercise of warrants.

# Funding Requirements and Other Liquidity Matters

Our KIO-101, KIO-201 and KIO-301 product pipeline is still in various stages of clinical development. We expect to continue to incur significant expenses and increasing operating losses for the foreseeable future. We anticipate that our expenses will increase substantially if and as we:

- seek marketing approval for our KIO-101, KIO-201 or KIO-301 products or any other products that we successfully develop;
- establish a sales and marketing infrastructure to commercialize our KIO-101, KIO-201 or KIO-301 products in the United States, if approved; and
- add operational, financial and management information systems and personnel, including personnel to support our product development and future commercialization efforts.

Until such time, if ever, as we can generate substantial product revenue, we expect to finance our cash needs through a combination of equity offerings, debt financings, collaborations, strategic alliances and licensing arrangements. We do not have any committed external source of funds. To the extent that we raise additional capital through the sale of equity or convertible debt securities, the ownership interest of our Stockholders will be diluted, and the terms of these securities may include liquidation or other preferences that adversely affect the rights of a Common Stockholder. Debt financing, if available, may involve agreements that include covenants limiting or restricting our ability to take specific actions, such as incurring additional debt, making capital expenditures or declaring dividends. If we raise additional funds through collaborations, strategic alliances or licensing arrangements with pharmaceutical partners, we may have to relinquish valuable rights to our technologies, future revenue streams, research programs or product candidates, including our KIO-301, KIO-101 and KIO-201 products, on terms that may not be favorable to us. If we are unable to raise additional funds through equity or debt financings when needed, we may be required to delay, limit, reduce or terminate our product development or future commercialization efforts or grant rights to develop and market KIO-101, KIO-201 and KIO-301 products, or any other products that we would otherwise prefer to develop and market ourselves.

Based on our cash on hand at December 31, 2021, we believe we will have sufficient cash to fund planned operations into July 2022. However, the acceleration or reduction of cash outflows by management can significantly impact the timing needed for raising additional capital to complete development of its products. To continue development, we will need to raise additional capital through debt and/or equity financing, or access additional funding through grants. Although we successfully completed our IPO and several subsequent registered offerings and private placements of our securities, additional capital may not be available on terms favorable to us, if at all. We do not know if our future offerings, including offerings pursuant to our shelf registration statement, will succeed. Accordingly, no assurances can be given that management will be successful in these endeavors. Our recurring losses from operations have caused management to determine there is substantial doubt about our ability to continue as a going concern. Our Condensed Consolidated Financial Statements do not include any adjustments to reflect the possible future effects on the recoverability and classification of assets or the amounts and classification of liabilities or any other adjustments that might be necessary should we be unable to continue as a going concern.

# **Off-Balance Sheet Arrangements**

We had no material off-balance sheet arrangements at December 31, 2021.

# Item 7A. Quantitative and Qualitative Disclosures about Market Risk.

Not Applicable.

# Item 8. Consolidated Financial Statements and Supplementary Data.

The information required by this item is contained in the Consolidated Financial Statements filed as part of this Annual Report on Form 10-K/A are listed under Item 15 of Part IV below. Our Auditors are EisnerAmper LLP, New York, New York with a PCAOB ID Number 274.

# Item 9. Changes in and Disagreements with Accountants on Accounting and Financial Disclosure.

None.

## Item 9A. Controls and Procedures.

# (d) Disclosure Controls and Procedures

We maintain disclosure controls and procedures that are designed to ensure that information required to be disclosed in our reports filed under the Securities Exchange Act of 1934, as amended, is recorded, processed, summarized and reported within the time periods specified in the SEC's rules and forms, and that such information is accumulated and communicated to our management, including our Chief Executive Officer, to allow for timely decisions regarding required disclosure.

In connection with this annual report, as required by Rules 13a-15I and 15d-15(e) under the Securities Exchange Act of 1934, we carried out an evaluation of the effectiveness of the design and operation of our disclosure controls and procedures as of December 31, 2021, under the supervision of our Board of Directors and our Chief Executive Officer, who is our Principal Executive Officer and Principal Financial Officer. In designing and evaluating our disclosure controls and procedures, our management recognizes that any controls and procedures, no matter how well designed and operated, can provide only reasonable assurance of achieving the desired control objectives. Because of its inherent limitations, internal control over financial reporting may not prevent or detect misstatements. This assessment included review of the documentation of controls, evaluation of the design effectiveness of controls, testing of the operating effectiveness of controls and a conclusion on this evaluation.

Based upon the evaluation described above, our Chief Executive Officer concluded that our disclosure controls and procedures were not effective as of the end of the period described by this report due to the Company's restatement of its consolidated financial statements related to the accounting treatment of the goodwill and contingent consideration as described in the Explanatory Note to this Amendment, as of December 31, 2021 and material weaknesses identified in our internal control over financial reporting, described below. A material weakness is a deficiency, or a combination of deficiencies, in internal control over financial reporting, such that there is a reasonable possibility that a material misstatement of a company's annual or interim consolidated financial statements will not be prevented or detected on a timely basis.

## (b) Management's Annual Report on Internal Control over Financial Reporting

Our management is responsible for establishing and maintaining adequate internal control over financial reporting for the company in accordance with as defined in Rules 13a-15(f) and 15d-15(f) under the Exchange Act. Our internal control over financial reporting is designed to provide reasonable assurance regarding the reliability of financial reporting and the preparation of consolidated financial statements for external purposes in accordance with generally accepted accounting principles. Our internal control over financial reporting includes those policies and procedures that:

- pertain to the maintenance of records that, in reasonable detail, accurately and fairly reflect the transactions and dispositions of our assets:
- provide reasonable assurance that transactions are recorded as necessary to permit preparation of consolidated financial statements in accordance with generally accepted accounting principles, and that our receipts and expenditures are being made only in accordance with authorizations of our management and directors; and
- provide reasonable assurance regarding prevention or timely detection of unauthorized acquisition, use or disposition of our assets that could have a material effect on our consolidated financial statements.

Because of its inherent limitations, internal control over financial reporting may not prevent or detect misstatements. Management of the Company has assessed the effectiveness of the Company's internal control over financial reporting as of December 31, 2021. In making its assessment of internal control over financial reporting, management used the criteria established in Internal Control—Integrated Framework (2013) issued by the Committee of Sponsoring Organizations of the Treadway Commission (COSO). As a result of that evaluation, management concluded our internal control over financial reporting was not effective as of December 31, 2021, due to the restatement of our consolidated financial statements described in the Amendment and the material weaknesses described below.

In making the assessment, we identified material weaknesses in our internal control over financial reporting. A material weakness is a deficiency, or combination of deficiencies, in internal control over financial reporting, such that there is a reasonable possibility that a material misstatement of our annual or interim consolidated financial statements will not be prevented or detected on a timely basis. The material weaknesses that we identified were as follows:

- We did not design or maintain an effective control environment commensurate with our financial reporting requirements. We lacked a sufficient number of professionals with an appropriate level of accounting knowledge, training and experience to appropriately analyze, record and disclose accounting matters timely and accurately. Additionally, the limited personnel resulted in our inability to consistently establish appropriate authorities and responsibilities in pursuit of our financial reporting objectives, as demonstrated by, among other things, our insufficient segregation of duties in our accounting function. This material weakness further contributed to the material weakness below.
- We did not design and maintain formal accounting policies, processes, and controls to analyze, account for and disclose significant and unusual transactions, including accounting for business combinations, stock-based compensation, analysis of goodwill impairment and contingent consideration.

• For our systems, some of the former finance staff-maintained IT access to systems and controls.

Certain control deficiencies resulted in a misstatement to our annual or interim consolidated financial statements for the year ended December 31, 2021 and 2020 and could, in the future, result in a misstatement of the aforementioned accounts or disclosures that would result in a material misstatement of our annual or interim consolidated financial statements that would not be prevented or detected, and accordingly, we determined that these control deficiencies each constitute material weaknesses.

### (c) Remediation Activities

We have identified and implemented, and continue to implement, certain remediation efforts to improve the effectiveness of our internal control over financial reporting and disclosure controls and procedures. These remediation efforts are ongoing. The following remedial actions are underway:

- Given the departure of senior finance staff, we have hired a consultant with 25 years of senior finance experience and other
  additional full-time accounting resources with appropriate levels of experience and reallocated responsibilities across the
  accounting team.
- We are performing a detailed financial reporting risk assessment to identify areas that require improvement and are developing and will implement plans to address these areas.

The process of implementing an effective financial reporting system is a continuous effort that requires us to anticipate and react to changes in our business and the economic and regulatory environments and to expend significant resources to maintain a financial reporting system that is adequate to satisfy our reporting obligations. As we continue to evaluate and take actions to improve our internal control over financial reporting, we may take additional actions to address control deficiencies or modify certain of the remediation measures described above.

Considering the restatement of our consolidated financial statements included in this Amendment, we plan to enhance our processes to identify and appropriately apply applicable accounting requirements to better evaluate and understand the nuances of the complex accounting standards that apply to our consolidated financial statements. Our plans currently include providing enhanced access to accounting literature, research materials and documents and increased communication among our personnel and third-party professionals with whom we consult regarding complex accounting applications. The elements of our remediation plan can only be accomplished over time, and we can offer no assurance that these initiatives will ultimately have the intended effects.

While progress has been made to enhance our internal control over financial reporting, we are still in the process of implementing, documenting and testing these processes, procedures and controls. Additional time is required to complete implementation and to assess and ensure the sustainability of these procedures. We will continue to devote significant time and attention to these remedial efforts. However, the material weaknesses cannot be considered remediated until the applicable remedial controls operate for a sufficient period of time and management has concluded, through testing, that these controls are operating effectively.

# (d) Changes in Internal Control over Financial Reporting

There were no changes in our internal control over financial reporting (as defined in Rules 13a-15(f) and 15d-15(f) under the Exchange Act) that occurred during the fourth quarter of the fiscal year ended December 31, 2021 that have materially affected, or are reasonably likely to materially affect, our internal control over financial reporting.

Item	9B.	Other	Info	ormation.
------	-----	-------	------	-----------

None.

## PART III

# Item 10. Directors, Executive Officers and Corporate Governance.

#### **Executive Officers**

Biographical information regarding our executive officers is set forth below. Each executive officer is elected annually by our board and serves until his or her successor is appointed and qualified, or until such individual's earlier resignation or removal.

Name	Age	Position
Brian M. Strem, Ph.D.	42	President and Chief Executive Officer
Eric J. Daniels, MD, MBA	49	Chief Development Officer

Brian M. Strem, Ph.D. — Please refer to "— Directors" section below for Dr. Strem's biographical information.

Eric J. Daniels, MD, MBA has served as our Chief Development Officer since October 2021. Dr. Daniels is a co-founder of Bayon. Dr. Daniels is also a co-founder of Okogen, Inc., a development stage ophthalmic company focused on a novel therapeutic for the treatment of viral infections of the eye, and served as its Chief Operating Officer from 2015 through October 2021. Dr. Daniels served as Chief Executive Officer of OccuRx, a clinical stage biotechnology company targeting microvascular disease for ocular indications, from 2020 through October 2021. Dr. Daniels is a member of the medical advisory board of Bimini, LLC, a holding company with a portfolio of performing medtech assets, and served as its Consulting Chief Medical Officer from 2014 through October 2021. Dr. Daniels previously served as Vice President – Marketing & Sales of Tensys Medical, Inc. from 2012 through 2016, and in roles of increasing responsibility at Cytori Therapeutics from 2001 through 2012. Dr. Daniels received a BS in molecular and cell biology from the University of California Berkeley, an MD from the University of California Los Angeles School of Medicine, and an MBA from the University of California Los Angeles Anderson School of Management.

## **Directors**

Set forth below is certain information regarding the directors of the Company, based on information furnished to the Company by each director. The biographical description below for each director includes his age, all positions he holds with the Company, his principal occupation and business experience over the past five years, and the names of other publicly-held companies for which he currently serves as a director or has served as a director during the past five years. The biographical description below for each director also includes the specific experience, qualifications, attributes and skills that led to the conclusion by the board of directors that such person should serve as a director of the Company. In addition to such specific information, we also believe that all of our directors have a reputation for integrity, honesty and adherence to high ethical standards. Further, they have each demonstrated business acumen and an ability to exercise sound judgment as well as a commitment of service to the Company and our board.

On April 1, 2021, Thomas E. Hancock, Morton F. Goldberg, MD and Bernard Malfroy-Camine resigned from the board of directors. On April 1, 2021, the board of directors appointed Kenneth Gayron and Aron Shapiro as directors. On August 3, 2021, Keith Maher, MD and Steven J. Boyd resigned from the board of directors. On December 13, 2021, David Hollander, MD, MBA was appointed to the board of directors. On January 31, 2022, Erin Parsons was appointed to the board of directors.

The board of directors has determined that the director nominees and all the incumbent directors listed below are "independent" as such term is currently defined by applicable Nasdaq rules, except for Dr. Strem who is also an executive officer of the Company. The following information is current as of March 24, 2022, based on information furnished to the Company by each director:

## Directors of Kiora Pharmaceuticals, Inc.

Name	Age	Position with the Company	<b>Director Since</b>
Class I Directors – Term expires 2022			
Paul Chaney(2)(3)	64	Chairman	September 2007
Brian M. Strem, Ph.D.	42	President, CEO and Director	July 2021
Class II Directors – Term expires 2023			
Kenneth Gayron(1)(3)	52	Director	April 2021
Aron Shapiro(1)(2)	44	Director	April 2021
Praveen Tyle(1)(2)(3)	62	Director	June 2008
Class III Directors – Term expires 2024			
David Hollander, MD, MBA	47	Director	December 2021
Erin Parsons	46	Director	January 2022

- (1) Member of the compensation committee
- (2) Member of the nominating and corporate governance committee
- (3) Member of the audit committee

Class I Directors — Term expires 2022

Paul Chaney, Chairman, has served as a director since September 2007. He is co-founder, President & CEO of PanOptica, Inc, a private venture-backed biopharmaceutical company that licenses and develops drugs for the treatment of important ophthalmic conditions, and has held such positions since March 2009. Prior to founding PanOptica, Mr. Chaney was Executive Vice President and President of OSI-Eyetech Pharmaceuticals Inc., the wholly-owned eyecare biopharmaceutical subsidiary of OSI Pharmaceuticals, Inc. (OSI). Prior to its acquisition by OSI, Mr. Chaney served as Chief Operating Officer of Eyetech, Inc., where he was responsible for the launch of Macugen, the first anti-VEGF treatment for neovascular age-related macular degeneration (wet-AMD), and was part of the executive team which led Eyetech's initial public offering in 2004. Mr. Chaney has over 30 years of experience in the biopharmaceutical and ophthalmic medical device industry, including a variety of senior management positions at Pharmacia Corporation. He began his career as a sales representative for The Upjohn Company in 1980. Mr. Chaney has also served as a member of the board of directors of Sesen Bio, Inc. (formerly Eleven Biotherapeutics, Inc.), a biologics company focusing on targeted protein therapeutics, from February 2014 to August 2018. Mr. Chaney earned a double BA in English and Biological Sciences from the University of Delaware.

We believe Mr. Chaney's qualifications to sit on our board of directors include his executive leadership experience, including 20 years leading major ophthalmology businesses both in the U.S. and globally for both a large public pharmaceutical company and privately held start-ups. Mr. Chaney's responsibilities have spanned commercial operations, manufacturing, regulatory, business development, non-clinical and clinical development functions. He was responsible for building and leading the commercial organizations responsible for the launches of major glaucoma and retina therapeutics, and commercializing the ophthalmic device business for Pharmacia Corporation.

Brian M. Strem, Ph.D., President, Chief Executive Officer and Director, has served in those positions since July 23, 2021. Dr. Strem co-founded Bayon Therapeutics. Dr. Strem is a co-founder of Okogen, Inc., a development stage ophthalmic company focused on a novel therapeutic for the treatment of viral infections of the eye, and served as its CEO from May 2015 through July 2021. Prior to founding Okogen, Dr. Strem worked at Sound Pharmaceuticals, Inc., Allergan, Inc. and Shire, Plc, where he was responsible for business development and corporate strategy in ophthalmology, otology and regenerative medicine. Dr. Strem began his career at Cytori Therapeutics with elevating roles within the commercial and research and development departments. Dr. Strem received a BS in bioengineering from Cornell University and a Ph.D. in biomedical engineering from the University of California, Los Angeles.

We believe Dr. Strem's qualifications to sit on our board of directors include his executive leadership and business development experience and focus on corporate strategy.

Class II Directors — Term expires 2023

Kenneth Gayron, Director, has served as a director since April 2021. Mr. Gayron has served as Chief Financial Officer and Executive Vice President of Avid Technology, Inc., a leading technology provider for the media and entertainment industry, since May 2018. Mr. Gayron previously served as CFO and interim CEO for Numerex Corporation, a single source, leading provider of managed enterprise solutions enabling the Internet of Things, from March 2016 to February 2018. Prior to his tenure with Numerex, Mr. Gayron served as CFO of Osmotica Pharmaceutical Corp., a global specialty pharmaceutical company, from October 2013 to February 2016. Prior to Osmotica, Mr. Gayron acted as Vice President — Finance and Treasurer for Sensus, Inc., a global smart grid communications company, from February 2011 until September 2013. From April 2009 until January 2011, Mr. Gayron served as Treasurer of Nuance Communications, a software/services company. From 1992 until 2009, Mr. Gayron held positions of increasing responsibility with investment banks, including UBS, Bank of America and CIBC. Mr. Gayron received a BS in Finance from Boston College and an MBA from Cornell University.

We believe that Mr. Gayron's qualifications to sit on our board of directors include his executive leadership experience, financial experience and track record for enhancing operational capabilities to drive growth.

Aron Shapiro, Director, has served as a director since April 2021. Mr. Shapiro has served in positions of increasing responsibility at Ora, Inc., the world's leading full-service ophthalmic drug and device development firm, since July 1999, most recently serving as Senior Vice President and Partner, Asset Development and Partnering since August 2019, as Senior Vice President and Chief Commercial Officer between August 2017 and August 2019, and as Vice President between October 2010 and August 2017. At Ora, Mr. Shapiro is responsible for investment and strategic partnering was previously responsible for worldwide business development and sales activities. Mr. Shapiro received a BS in Biological Chemistry from Bates College.

We believe that Mr. Shapiro's qualifications to sit on our board of directors include his extensive clinical-regulatory strategy and business development experience in the ophthalmology space.

Praveen Tyle, PhD, Director, has served as a director since June 2008. Since April 2021, Dr. Tyle has served as President, CEO and member of the board of directors of Invectys, Inc. and Invectys USA, Inc., a biopharmaceutical company focused on the development of innovative immunotherapy approaches to treat cancer. From May 2016 to April 2021, Dr. Tyle has served as Executive Vice President of Research and Development of Lexicon Pharmaceuticals. Dr. Tyle was previously a member of the executive management team at Osmotica Pharmaceutical Corp., serving as President and Chief Executive Officer and member of the board of directors from January 2013 through April 2016 and as Executive Vice President and Chief Scientific Officer from August 2012 to December 2012. He is also a member of the boards of directors of Orient EuroPharma Co., Ltd. of Taiwan, and of Skye Bioscience, Inc. (OTC: SKYE), a biopharmaceutical company developing synthetic cannabinoid molecules to treat glaucoma and other diseases. Dr. Tyle has nearly 30 years of experience in the pharmaceutical industry with the majority of his tenure in senior executive leadership positions in areas of research and development, manufacturing, quality, business development and operations. Prior to joining Osmotica Pharmaceutical Corp., Dr. Tyle served as Executive Vice President (from January 2012 to August 2012) and Chief Scientific Officer (from October 2011 to August 2012) for the United States Pharmacopeia, or USP. Prior to joining USP, Dr. Tyle from 2008 to 2011, served as the Senior Vice President and Global Head of Business Development and Licensing at Novartis Consumer Health from March 2009 to September 2011. At Novartis Consumer Health, Dr. Tyle also served as Senior Vice President & Global Head of Research and Development from March 2009 to February 2010. Dr. Tyle holds a doctorate in pharmaceutics and pharmaceutical chemistry from the Ohio State University and a BS in Pharmacy (honors) from the Institute of Technology, Banaras Hindu University in India.

We believe Dr. Tyle's qualifications to sit on our board of directors include his executive research and development leadership experience and significant mergers and acquisitions and business development and licensing experience.

Class III Directors — Term expires in 2024

David Hollander, MD, MBA, Director, has served as a director since December 2021. Dr. Hollander has served as the Chief Research and Development Officer of Aerie Pharmaceuticals, Inc. since November 2019. Dr. Hollander began his career in industry in 2006 at Allergan as a Medical Director of Ophthalmology where he also held a number of leadership roles including Vice President of Eye Care for U.S. Medical Affairs, Vice President and Head of Eye Care for Global Medical Affairs, as well as Therapeutic Area Head in Clinical Development for Anterior Segment and Consumer Eye Care. During this time, Dr. Hollander continued to see patients and instruct residents and fellows in cataract surgery and corneal transplantation. Dr. Hollander previously served as Chief Medical Officer of Ora, Inc., the leading ophthalmic Contract Research Organization, from April 2016 to November 2019. While at Ora, Dr. Hollander oversaw medical operations across pharmaceutical and device clinical development, preclinical studies, as well as research and development into new regulatory endpoints, most notably the development of novel mobility courses for evaluating treatments for inherited retinal diseases. Dr. Hollander received his B.S. in chemistry with honors and distinction from Stanford University, and earned his medical degree at the University of Pennsylvania School of Medicine. Dr. Hollander also obtained an M.B.A. in Health Care Management from the Wharton School at the University of Pennsylvania.

We believe Dr. Hollander's qualifications to sit on our board of directors include his clinical, research and operational experience with a variety of ophthalmology companies.

**Erin Parsons, Director**, has served as a director since February 2022. Ms. Parsons has served as Founder and President of Parsons Medical Communications, LLC, an agency providing scientific and strategic consulting to small and large companies in the ophthalmic space, since its founding in 2010. Ms. Parsons has served as a member of the board of directors of Alimera Sciences, Inc. (Nasdaq: ALIM), a pharmaceutical company concerned with retinal health and vision, since December 2021. Ms. Parsons received a BS in Biology from Wake Forest University.

We believe Ms. Parsons' qualifications to sit on our board of directors include her extensive consulting experience with ophthalmology companies.

## Section 16(a) Beneficial Ownership Reporting Compliance

Our executive officers, directors and beneficial owners of more than 10% of our Common Stock are required under Section 16(a) of the Securities Exchange Act of 1934 to file reports of ownership and changes in ownership with the Securities and Exchange Commission. Copies of those reports must also be furnished to us.

Based solely on a review of the copies of the reports furnished to us, and written representations from certain reporting persons that no other reports were required, we believe that during the year ended December 31, 2021, the reporting persons complied on a timely basis with all Section 16(a) filing requirements applicable to them, except that due to administrative error and delays in obtaining EDGAR codes: (i) Eric J. Daniels, MD, MBA filed a Form 3 and Form 4 in connection with his October 21, 2021 appointment and concurrent option grant on November 11, 2021; (ii) Brian M. Strem, Ph.D. and Eric J. Daniels, MD, MBA filed a Form 4 in connection with shares received in the October 21, 2021 Bayon acquisition on November 22, 2021; (iii) Brian M. Strem, Ph.D. filed a Form 4 in connection with an option grant received upon appointment as of July 26, 2021 on August 2, 2021; and (iv) Kenneth Gayron filed a Form 3 in connection with his April 1, 2021 appointments on April 14, 2021.

# **Code of Business Conduct**

Our board of directors have adopted a code of business conduct that applies to each of our directors, officers and employees. The code addresses various topics, including:

- compliance with applicable laws, rules and regulations;
- conflicts of interest;
- public disclosure of information;
- insider trading;
- corporate opportunities;

#### **Table of Contents**

- competition and fair dealing;
- gifts:
- discrimination, harassment and retaliation;
- health and safety;
- · record-keeping;
- confidentiality;
- protection and proper use of company assets;
- payments to government personnel; and
- reporting illegal and unethical behavior.

The code of business conduct is posted on our website. Any waiver of the code of business conduct for an executive officer or director may be granted only by our board of directors or a committee thereof and must be timely disclosed as required by applicable law. The code of business conduct will implement whistleblower procedures that establish format protocols for receiving and handling complaints from employees. Any concerns regarding accounting or auditing matters reported under these procedures will be communicated promptly to the audit committee.

#### **Stockholder Nomination Procedures**

As of the date of this Annual Report on Form 10-K/A, there have been no material changes to the procedures by which stockholders may recommend nominees to our Board of Directors.

# **Audit Committee**

Our board of directors has established an audit committee, which is comprised of Kenneth Gayron, Paul Chaney and Praveen Tyle, each of whom is a non-employee member of the board of directors. Kenneth Gayron serves as the chair of the audit committee. Thomas Hancock served as chair of the audit committee prior to his resignation from the board of directors in April 2021. The audit committee met five times during 2021. The audit committee's main function is to oversee our accounting and financial reporting processes, internal systems of control, independent registered public accounting firm relationships and the audits of our consolidated financial statements. Pursuant to the audit committee charter, the functions of the committee include, among other things:

- appointing, approving the compensation of, and assessing the independence of our registered public accounting firm;
- overseeing the work of our registered public accounting firm, including through the receipt and consideration of reports from such firm;
- reviewing and discussing with management and the registered public accounting firm our annual and quarterly financial statements and related disclosures;
- monitoring our internal control over financial reporting and our disclosure controls and procedures;
- meeting independently with our registered public accounting firm and management;
- preparing the audit committee report required by SEC rules;
- reviewing and approving or ratifying any related person transactions; and

overseeing our risk assessment and risk management policies.

All members of our audit committee meet the requirements for financial literacy under the applicable rules and regulations of the SEC. Our board of directors has determined that Kenneth Gayron is an "audit committee financial expert" as defined by applicable SEC rules. In addition, our board of directors has also determined that Mr. Gayron has the requisite financial sophistication under applicable Nasdaq rules and regulations.

#### Item 11. Executive Compensation.

We are a "smaller reporting company" under Rule 405 of the Securities Act of 1933, as amended. As a result, we have elected to comply with the reduced disclosure requirements applicable to smaller reporting companies in accordance with SEC rules. Our named executive officers during the fiscal year ended December 31, 2021 were Brian M. Strem, Ph.D., our President and Chief Executive Officer, Franz Obermayr, Ph.D, our former Acting Chief Executive Officer, Stephen From, our former Executive Chairman, and Sarah Romano, our former Chief Financial Officer. Dr. Strem was appointed as President and Chief Executive Officer on July 23, 2021. Franz Obermayr, Ph.D. was appointed as our EVP Clinical Development effective July 23, 2021, and ceased serving as Acting Chief Executive Officer as of that date. Dr. Obermayr ceased serving as EVP Clinical Development effective December 31, 2021. Stephen From ceased serving as our Executive Chairman effective as of January 31, 2022. Sarah Romano resigned as our Chief Financial Officer effective as of February 25, 2022.

#### **Summary Compensation Table**

The following table sets forth information concerning the compensation of our named executive officers during our fiscal years ended December 31, 2021 and December 31, 2020.

Name and Drive and Desition	Year	Salary	Bonus <sup>(1)</sup>	Stock Awards	Option Awards <sup>(2)</sup>	All Other Compensation	Total
Name and Principal Position  Brian M. Strem, Ph.D President and Chief	rear	(\$)	(\$)	(\$)	(\$)	(\$)	(\$)
Executive Officer(3)	2021	169,231	_	_	274,750	_	443,981
	2020	_	_	_	_	_	_
Stephen From Former Executive Chairman;							
former President and Chief Executive							
Officer(4)	2021	245,292	160,000	108,900	57,500	_	571,692
	2020	400,000	160,000	129,282	193,923	_	883,205
Sarah Romano Former Chief Financial							
Officer(5)	2021	275,000	64,500	41,662	172,500	_	553,662
	2020	264,361	60,000	64,641	64,641	_	453,643
Franz Obermayr, Ph.D. Former Acting Chief							
Executive Officer; former EVP Clinical							
Development(6)	2021	287,958	_	_	172,500	120,999	581,457
	2020	8,476	_		_	_	8,476

- (1) The amounts in this column represent discretionary bonus payments granted by the board in the applicable fiscal year.
- (2) The amounts in this column represent the aggregate grant date fair value of option awards or stock awards granted to the officer in the applicable fiscal year, computed in accordance with FASB ASC Topic 718. See Note 12 to our consolidated financial statements included elsewhere in this Annual Report on Form 10-K/A for a discussion of the assumptions made by us in determining the grant date fair value of our equity awards. In accordance with SEC rules, the grant date fair value of an award subject to performance conditions is based on the probable outcome of the conditions.
- (3) Dr. Strem was appointed as our President and Chief Executive Officer as of July 23, 2021.
- (4) Mr. From was appointed as the Executive Chairman of our board of directors effective February 1, 2021, and had served as President and Chief Executive Officer prior to that date. Mr. From ceased serving as Executive Chairman as of January 31, 2022.
- (5) Ms. Romano resigned as our Chief Financial Officer as of February 25, 2022.

(6) Dr. Obermayr was appointed as Acting Chief Executive Officer between February 1, 2021 and July 23, 2021, and served as EVP Clinical Development before and following such appointment. Dr. Obermayr ceased serving as EVP Clinical Development as of December 31, 2021. 2020 Salary represents amounts paid to Dr Obermayr from December 18, 2020 to December 31, 2020.

# **Narrative Disclosure to Compensation Tables**

### **Employment Agreements**

# Brian M. Strem, Ph.D.

In connection with Dr. Strem's appointment as President and Chief Executive Officer, on July 22, 2021, we entered into an Employment Agreement with Dr. Strem. Pursuant to the agreement, Dr. Strem receives an annual base salary of \$400,000 and he is entitled to receive a performance bonus with a target of up to 50% of his annual base salary for the applicable fiscal year. Dr. Strem also received an option to purchase up to 100,000 shares of the Company's common stock, which will vest with respect to one-third of the underlying shares on the one-year anniversary of the grant date, and thereafter will vest in equal monthly installments over a two-year period. Dr. Strem is also entitled to receive two further options to purchase an aggregate of up to 100,000 shares of our common stock based on the achievement of market capitalization-based milestones as set forth in his agreement.

If the Company terminates Dr. Strem's employment without Cause or he resigns for Good Reason (as such terms are defined in his agreement), then Dr. Strem will be eligible to receive (i) continued payment of base salary for 3 months, which period will be extended to 6 months if the termination date is between 18 and 36 months following his start date and will be extended to 12 months if the termination date is on or after the 36-month anniversary of his start date or if termination occurs following a Change of Control (as such term is defined in his agreement); (ii) a lump-sum cash payment, payable no later than the last installment of his severance, equal to 0.25 multiplied by the maximum performance bonus that he would have been eligible to receive in the year of termination, which multiple will be increased to 0.5 if the termination date is between 18 and 36 months following his start date and will be increased to 1.0 if the termination date is on or after the 36-month anniversary of his start date or if termination, which period will be extended to 6 months if the termination date is between 18 and 36 months following his start date and will be extended to 12 months if the termination date is on or after the 36-month anniversary of his start date or if termination occurs following a Change of Control of us.

Additionally, if we terminate Dr. Strem's employment without Cause or he resigns for Good Reason, then that portion of his then unvested stock options and restricted stock awards that would have otherwise become vested over the 3 month period following such termination shall become fully vested and immediately exercisable on the date of such termination, which period will be extended to 6 months if the termination date is between 18 and 36 months following his start date and will be extended to 12 months if the termination date is on or after the 36-month anniversary of his start date. In the event that a Change of Control occurs, all of Dr. Strem's unvested stock options and restricted stock awards shall become fully vested and immediately exercisable.

# Stephen From

We originally entered into an amended and restated employment agreement with our President and Chief Executive Officer, Stephen From, effective as of April 28, 2006. Pursuant to this agreement, Mr. From received an annual base salary of \$275,078 and he was entitled to receive a bonus of up to 50% of his annual base salary for the applicable fiscal year, and which was \$130,000 for the year ended December 31, 2014.

In February 2016, we entered into a second amended and restated employment agreement with Mr. From that became effective upon our listing on the NASDAQ Capital Market on July 31, 2015. Pursuant to this agreement, Mr. From received an annual base salary of \$400,000 and was entitled to receive a bonus of up to 50% of his annual base salary for the applicable fiscal year.

On November 29, 2017, we entered into a Third Amended and Restated Employment Agreement with Mr. From, which was amended on November 26, 2019 (as amended, the "Third A&R Agreement"). The Third A&R Agreement provided for a severance payment to Mr. From upon the occurrence of a Change of Control (as defined in the agreement) of the Company, with the payment amount to be determined based on the value of the transaction that results in the Change of Control, up to a maximum of 1.5% of the transaction value. Additionally, the Third A&R Agreement increased the benefits that would have been realized by Mr. From upon termination by us without Cause or by Mr. From for Good Reason (as such terms are defined in the Third A&R Agreement) to include (i) 18 months of salary continuation payments, (ii) an amount equal to 1.5 multiplied by the maximum performance bonus that he would have been eligible to receive in the year of termination, assuming achievement of all applicable performance metrics at target level, (iii) 18 months of COBRA subsidy payments, and (iv) 18 months of accelerated vesting of stock options and/or restricted stock awards that are unvested at the time of termination.

In connection with Mr. From's appointment as Executive Chairman, on January 29, 2021, we entered into a Fourth Amended and Restated Employment Agreement with Mr. From, with a term extending until January 31, 2022 unless earlier terminated in accordance with its terms (the "Fourth A&R Agreement"). Pursuant to the Fourth A&R Agreement, Mr. From received a monthly base salary of \$20,000 for the first through sixth months and \$17,550 for the sixth through twelfth months. Effective upon Mr. From's termination of employment on January 31, 2022, Mr. From became eligible to receive (i) monthly payments of \$33,333.33 for eighteen months following the termination date, (ii) a lump sum cash payment of \$300,000 payable on date of the last monthly payment under clause (i), (iii) 18 months of COBRA subsidy payments, and (iv) 18 months of accelerated vesting of stock options and/or restricted stock awards that are unvested at the time of termination.

#### Sarah Romano

We originally entered into an offer letter with our Chief Financial Officer, Sarah Romano, effective as of January 1, 2018. Pursuant to the letter, Ms. Romano initially received an annual base salary of \$200,000 and she was entitled to receive a bonus with an annual target of up to 25% of her annual base salary.

On March 23, 2020, we entered into an Employment Agreement with Ms. Romano that superseded her offer letter. Pursuant to this agreement, Ms. Romano currently received an annual base salary of \$275,000 and was entitled to receive a bonus with an annual target of up to 30% of her annual base salary. The agreement also provided that upon termination of Ms. Romano by us without Cause or by Ms. Romano for Good Reason (as such terms are defined in the agreement), Ms. Romano will be eligible to receive (i) six months of salary continuation payments, (ii) an amount equal to 0.5 multiplied by the maximum performance bonus that she would have been eligible to receive in the year of termination, assuming achievement of all applicable performance metrics at target level, (iii) six months of COBRA subsidy payments, and (iv) six months of accelerated vesting of stock options and/or restricted stock awards that are unvested at the time of termination. Ms. Romano resigned as our Chief Financial Officer effective as of February 25, 2022.

### Franz Obermayr, Ph.D.

In connection with Dr. Obermayr's appointment as Acting Chief Executive Officer, on January 29, 2021, we entered into an amendment to Dr. Obermayr's previous managing director services agreement. Pursuant to the terms of the agreement, as amended, Dr. Obermayr received an annual base salary of €248,000 and was entitled to receive a performance bonus with a target of up to 30% of his annual base salary for the applicable fiscal year. Additionally, Dr. Obermayr was entitled to receive a retention bonus of €86,000, payable in two equal installments in June 2021 and December 2021. If Panoptes terminated Dr. Obermayr's employment without Cause or he resigned for Good Reason (as such terms are defined in the Obermayr Agreement), then, conditioned upon executing a release in favor of the Company, Dr. Obermayr would be eligible to receive (i) continued payment of base salary for six months, (ii) a lump-sum cash payment, payable no later than the last installment of his severance, equal to the maximum performance bonus that he would have been eligible to receive in the year of termination, and (iii) six months of accelerated vesting of stock options and/or restricted stock awards that are unvested at the time of termination. Dr. Obermayr transitioned from the role of Acting Chief Executive Officer to his previous role of EVP Clinical Operations effective July 23, 2021, and pursuant to his agreement, his base salary changed to €214,876.03 in connection with such transition. Dr. Obermayr ceased serving as our EVP Clinical Operations effective December 31, 2021.

# Change of Control

Each of our named executive officers is eligible to receive certain benefits in the event of a change in control or if his or her employment is terminated under certain circumstances, as described under "Potential Payments Upon Termination or Change in Control" below.

# **Equity Compensation**

We grant stock options and restricted shares to our named executive officers as the long-term incentive component of our compensation program. Stock options allow employees to purchase shares of our Common Stock at a price per share equal to the fair market value of our Common Stock on the date of grant and may or may not be intended to qualify as "incentive stock options" for United States federal income tax purposes. Generally, one third of the equity awards we grant vest on the first year anniversary, with the remainder vesting in equal monthly installments over 24 months, subject to the employee's continued employment with us on the vesting date and our board of directors has discretion to provide that granted options will vest on an accelerated basis if a change of control of our company occurs, either at the time such award is granted or afterward.

### Potential Payments Upon Termination or Change in Control

#### Brian M. Strem, Ph.D.

Pursuant to his employment agreement, if we terminate the employment of Dr. Strem without Cause or if he resigns for Good Reason, then he would be eligible to receive:

- continued payment of base salary for 3 months, which period will be extended to 6 months if the termination date is between 18 and 36 months following his start date and will be extended to 12 months if the termination date is on or after the 36-month anniversary of his start date or if termination occurs following a Change of Control (as such term is defined in his agreement);
- a lump-sum cash payment, payable no later than the last installment of his severance, equal to 0.25 multiplied by the maximum performance bonus that he would have been eligible to receive in the year of termination, which multiple will be increased to 0.5 if the termination date is between 18 and 36 months following his start date and will be increased to 1.0 if the termination date is on or after the 36-month anniversary of his start date or if termination occurs following a Change of Control;
- payment by us of monthly premiums under COBRA for up to 3 months following termination, which period will be extended to 6 months if the termination date is between 18 and 36 months following his start date and will be extended to 12 months if the termination date is on or after the 36-month anniversary of his start date or if termination occurs following a Change of Control of us; and
- 3 months of accelerated vesting of stock options and/or restricted stock awards that are unvested at the time of termination, which period will be extended to 6 months if the termination date is between 18 and 36 months following his start date and will be extended to 12 months if the termination date is on or after the 36-month anniversary of his start date.

"Cause" means (i) a willful failure to perform duties, (ii) a willful failure to comply with a valid directive of the board, (iii) engagement in dishonesty, illegal conduct, or misconduct that is materially injurious to us, (iv) embezzlement, misappropriation or fraud, (v) conviction or plea to a crime that constitutes a felony or misdemeanor involving moral turpitude, (vi) material violation of our written policies or code of conduct, or (vii) material breach of a material obligation under the employment agreement or other written agreement with us.

"Good Reason" means a resignation after one of the following conditions has come into existence without the officer's consent: (i) a material reduction in duties, authority or responsibility; (ii) a material reduction in annual base salary; or (iii) a material breach by us of his employment agreement.

Upon a Change in Control, as defined in Dr. Strem's employment agreement, all of Dr. Strem's outstanding unvested stock options and/or restricted stock awards would have become fully vested and immediately exercisable.

# Stephen From

Pursuant to his employment agreement, upon the termination Mr. From's employment on January 31, 2022, he became entitled to receive monthly payments of \$33,333.33 for 18 months following the termination date. Additionally, Mr. From will be eligible to receive:

• a lump sum cash payment of \$300,000 payable on date of the last monthly payment described above;

- payment by us of the monthly premiums under COBRA for Mr. From for up to 18 months following the termination; and
- 18 months of accelerated vesting of stock options and/or restricted stock awards that are unvested at the time of termination.

#### Sarah Romano

Pursuant to her employment agreement, if we had terminated the employment of Sarah Romano without Cause or if she had resigned for Good Reason, then she would have been eligible to receive:

- continued payment of base salary for six months;
- a lump-sum cash payment equal to 0.5 multiplied by the maximum performance bonus that she would have been eligible to receive in the year of termination, assuming achievement of all applicable performance metrics at target level;
- payment by us of the monthly premiums under COBRA for Ms. Romano for up to six months following the termination; and
- six months of accelerated vesting of stock options and/or restricted stock awards that are unvested at the time of termination.

"Cause" means the officer's unlawful or dishonest conduct, or a breach of any of her obligations made under her employment agreement, including, but to limited to, the confidentiality provisions thereof.

"Good Reason" means a resignation after one of the following conditions has come into existence without the officer's consent: (i) a material reduction in duties, authority or responsibility; (ii) a material reduction in annual base salary; (iii) a relocation of principal place of employment that increases her one-way commute by more than 50 miles; or (iv) a material breach by us of her employment agreement.

Upon a Change in Control, as defined in Ms. Romano's employment agreement, all of Ms. Romano's outstanding unvested stock options and/or restricted stock awards would have become fully vested and immediately exercisable.

Ms. Romano resigned as our Chief Financial Officer without Good Reason effective February 25, 2022.

# Franz Obermayr, Ph.D.

Pursuant to his employment agreement, upon Dr. Obermayr's termination of service on December 31, 2021, he became eligible to receive:

- continued payment of base salary for six months;
- a lump-sum cash payment equal to the maximum performance bonus that he would have been eligible to receive in the year of termination; and
- six months of accelerated vesting of stock options and/or restricted stock awards that are unvested at the time of termination.

"Cause" means the officer's unlawful or dishonest conduct, or a breach of any of her obligations made under her employment agreement, including, but to limited to, the confidentiality provisions thereof.

"Good Reason" means a resignation after one of the following conditions has come into existence without the officer's consent: (i) a material reduction in duties, authority or responsibility, other than a removal as Acting Chief Executive Officer; (ii) a material reduction in annual base salary other than as contemplated in the agreement; (iii) a material relocation of principal place of employment; or (iv) a material breach by us of his agreement.

# Change in Control Severance Plan

On November 27, 2017, we adopted a Change in Control Severance Plan, which we amended and restated on November 26, 2019 (as amended and restated, the "Change in Control Severance Plan"). The Change in Control Severance Plan provides us with assurance that we will have the continued dedication of, and the availability of objective advice and counsel from, executives and other employees and promotes certainty and minimize potential disruption for our employees in the event we are faced with or undergo a change in control. All of our full-time employees are participants in the Change in Control Severance Plan, with the exception of Dr. Strem. Under the Change in Control Severance Plan, upon a termination of employment without Cause by us or for Good Reason by the employee (as such terms are defined in the Change in Control Severance Plan), in either case during the period starting on the date when the definitive agreement for a Change in Control (as defined in the Change in Control Severance Plan) is executed and ending on the six-month anniversary following the consummation of such Change in Control transaction, subject to the execution of a release of claims, our full-time employees (other than Dr. Strem) would be entitled to the following compensation and benefits:

- a lump sum severance payment equal to three weeks of such employee's then-effective base salary rate for each year of service completed by the employee, subject to the following minimum and maximum amounts:
- for all participants that are executive officers or have the title of vice president or higher, a minimum amount equal to 26 weeks of base salary and a maximum amount equal to 52 weeks of base salary, and
- for all other participants, a minimum amount equal to eight weeks of base salary and a maximum amount equal to 26 weeks of base salary;
- a lump sum payment of the employee's prorated annual incentive award for the year of termination, determined assuming achievement of target performance;
- the payment of any annual incentive that has been earned but not yet paid in respect of any performance period that has concluded as of the executive officer's termination of employment; and
- payment of health insurance premiums under COBRA for six months following the date of termination, provided that all such
  premium payments will cease if the executive officer becomes entitled to receive health insurance coverage under another
  employer-provided plan.

In the event that any payments under the plan are subject to Section 280G of the Internal Revenue Code, such payments will be reduced, unless not reducing the amount would result in an after-tax benefit to the employee of at least 5% greater than the reduced amount. The Change in Control Severance Plan does not provide excise tax gross-ups on payments to participants.

# **Employee Benefits and Perquisites**

Our named executive officers are eligible to participate in our health and welfare plans to the same extent as all full-time employees. We do not provide our named executive officers with perquisites or other personal benefits other than reimbursement of their healthcare premiums (prior to our offering health plans), as described in the Summary Compensation Table.

# Outstanding Equity Awards at 2021 Fiscal Year-End

The following table shows certain information regarding outstanding equity awards held by our named executive officers as of December 31, 2021.

Generally, one-third of the options and shares of restricted stock granted to our named executive officers vest on the one-year anniversary of grant, with the remaining options or shares, as applicable, vesting monthly for two years thereafter, subject to our repurchase right in the event that the executive's service terminates before vesting in such shares. For information regarding the vesting acceleration provisions applicable to the options held by our named executive officers, please see "Employment Agreements" above.

# **Option Awards**

Name	Grant Date	Number of Securities Underlying Unexercised Options (#) Vested	Number of Securities Underlying Unexercised Options (#) Unvested	Option Exercise Price (\$)	Option Expiration Date
Brian M Strem, Ph.D.	27-Jul-21		100,000	3.12	27-Jul-31
Eric J. Daniels, MD, MBA	21-Oct-21	_	50,000	1.99	21-Oct-31
Stephen From <sub>(2)</sub>	14-Jan-11	303	_	9.75	14-Jan-21
	14-Jan-11	3,162	_	9.75	14-Jan-21
	23-Dec-12	728	_	9.75	23-Dec-22
	19-Feb-15	242	_	90.00	19-Feb-25
	24-Feb-15	11,665	_	86.25	24-Feb-25
	28-Aug-15	3,333	_	53.85	28-Aug-25
	25-Jan-16	1,333	_	25.50	25-Jan-26
	29-Mar-16	3,568	_	45.75	29-Mar-26
	18-Jul-16	4,610	_	36.30	18-Jul-26
	18-May-17	1,666	_	27.00	18-May-27
	21-Jun-17	8,333	_	20.25	21-Jun-27
	28-Feb-18	10,000		8.55	28-Feb-28
	1-Feb-19	12,592	$741_{(1)}$	7.20	1-Feb-29
	14-Feb-20	18,333	11,667 <sub>(1)</sub>	6.55	1-Feb-30
	1-Feb-21	_	$10,000_{(1)}$	6.46	1-Feb-31
Sarah Romano <sub>(3)</sub>	24-Oct-16	500	<u> </u>	24.30	24-Oct-26
<b>(·)</b>	12-Dec-16	500	_	25.80	12-Dec-26
	21-Jun-17	2,666	_	20.25	21-Jun-27
	28-Feb-18	1,666	_	8.55	28-Feb-28
	1-Feb-19	3,148	185 <sub>(1)</sub>	7.20	1-Feb-29
	14-Feb-20	6,111	3,889(1)	6.55	1-Feb-30
	1-Feb-21	, <u> </u>	$30,000_{(1)}$	6.46	1-Feb-31

<sup>(1)</sup> One-third of these options vest on the one-year anniversary of the grant date, with the remainder vesting in equal monthly installments over the remaining two years, subject to continued service through each applicable vesting date.

All option awards were granted under our 2005 Equity Incentive Plan, or the 2005 Plan, and our 2014 Equity Incentive Plan, or the 2014 Plan.

# Limitations of Liability and Indemnification Matters

Our restated certificate of incorporation and our amended and restated bylaws provide that we will indemnify our directors and officers to the fullest extent permitted by the Delaware General Corporation Law, which prohibits our restated certificate of incorporation from limiting the liability of our directors for the following:

- any breach of the director's duty of loyalty to us or our stockholders;
- acts or omissions not in good faith or that involve intentional misconduct or a knowing violation of law;
- unlawful payment of dividends or unlawful stock repurchases or redemptions; or
- any transaction from which the director derived an improper personal benefit.

<sup>(2)</sup> Mr. From ceased serving as Executive Chairman as of January 31, 2022.

<sup>(3)</sup> Ms. Romano resigned as Chief Financial Officer as of February 25, 2022.

Our restated certificate of incorporation and our amended and restated bylaws also provide that if Delaware law is amended to authorize corporate action further eliminating or limiting the personal liability of a director, then the liability of our directors will be eliminated or limited to the fullest extent permitted by Delaware law, as so amended. This limitation of liability does not apply to liabilities arising under the federal securities laws and does not affect the availability of equitable remedies such as injunctive relief or rescission.

Our restated certificate of incorporation and our amended and restated bylaws also provide that we shall have the power to indemnify our employees and agents to the fullest extent permitted by law. Our amended and restated bylaws also permit us to secure insurance on behalf of any officer, director, employee or other agent for any liability arising out of his or her actions in this capacity, regardless of whether our amended and restated bylaws would permit indemnification. We have obtained directors' and officers' liability insurance.

We entered into separate indemnification agreements with our directors and executive officers, in addition to indemnification provided for in our restated certificate of incorporation and amended and restated bylaws. These agreements, among other things, provide for indemnification of our directors and executive officers for certain expenses, judgments, fines and settlement amounts, among others, incurred by such person in any action or proceeding arising out of such person's services as a director or executive officer in any capacity with respect to any employee benefit plan or as a director, partner, trustee or agent of another entity at our request. We believe that these provisions in our restated certificate of incorporation and amended and restated bylaws and indemnification agreements are necessary to attract and retain qualified persons as directors and executive officers.

The above description of the indemnification provisions of our restated certificate of incorporation, our amended and restated bylaws and our indemnification agreements is not complete and is qualified in its entirety by reference to these documents.

The limitation of liability and indemnification provisions in our restated certificate of incorporation and amended and restated bylaws may discourage stockholders from bringing a lawsuit against directors for breach of their fiduciary duties. They may also reduce the likelihood of derivative litigation against directors and officers, even though an action, if successful, might benefit us and our stockholders. A stockholder's investment may be harmed to the extent we pay the costs of settlement and damage awards against directors and officers pursuant to these indemnification provisions. Insofar as indemnification for liabilities under the Securities Act may be permitted to directors, officers or persons controlling us pursuant to the foregoing provisions, we have been informed that in the opinion of the SEC such indemnification is against public policy as expressed in the Securities Act and is therefore unenforceable. There is no pending litigation or proceeding naming any of our directors or officers as to which indemnification is being sought, nor are we aware of any pending or threatened litigation that may result in claims for indemnification by any director or officer.

# **Director Compensation**

We use a combination of cash and stock-based incentive compensation to attract and retain qualified candidates to serve on our board of directors. In setting director compensation, the board of directors and the compensation committee consider the significant amount of time that directors expend in fulfilling their duties to the Company as well as the skill-level required by the Company of members of the board of directors. Brian M. Strem, Ph.D., our President and Chief Executive Officer, receives no compensation for his service as a director, and Stephen From, our former Executive Chairman, received no compensation for his service as a director.

Each independent member of our board of directors who is not our employee is entitled to receive the following cash compensation for board services, as applicable:

- \$40,000 per year for service as a board of directors member;
- \$60,000 per year for service as non-executive chairman or lead independent director of the board of directors;
- \$15,000 per year for service as chairman of the audit committee;
- \$15,000 per year for service as chairman of the compensation committee;
- \$7,500 per year for service as chairman of the nominating and corporate governance committee;
- \$10,000 per year for service as non-chairman member of the audit committee;
- \$7,500 per year for service as non-chairman member of the compensation committee; and

\$5,000 per year for service as non-chairman member of the nominating and corporate governance committee.

The amounts listed above will be reduced proportionally to the extent that a director attends, either telephonically or in person, fewer than 75% of the meetings of the board or committees on which such director serves, as applicable.

Each new independent non-employee member of our board of directors that is elected to our board of directors will receive a grant of non-statutory stock options under the 2014 Equity Incentive Plan. Such option will be granted following his or her initial election to the board of directors and will be a non-statutory stock option to purchase shares of Common Stock with an exercise price equal to the fair market value of our Common Stock on the grant date. These initial option grants will vest with respect to one-third (1/3) of the underlying shares on the first anniversary of the applicable grant date and ratably in monthly installments over the following 24 months. For purposes of our director grant program, an independent non-employee director is a director who is not employed by us and who does not receive compensation from us (excluding the non-employee director compensation described above) or have a business relationship with us that would require disclosure under certain SEC rules, and who has been determined to be independent under applicable Nasdaq rules by our board of directors.

In addition, each non-employee director is to be eligible to receive an annual non-statutory stock option to purchase 5,000 shares of our Common Stock with an exercise price equal to the fair market value of our Common Stock on the grant date. Automatic annual grants vest in full on the one-year anniversary of the grant date.

All options granted to the non-employee directors as described above will have a maximum term of ten years.

We also reimburse our non-employee directors for their reasonable out-of-pocket expenses incurred in attending board of directors and committee meetings.

### **Director Compensation Table**

The following table presents the compensation provided by us to the non-employee directors who served during the fiscal year ended December 31, 2021.

Name	Fees earned or paid in cash (\$)	Option awards (\$)	Total (\$)
Steven J. Boyd (4)	_	_	
Paul Chaney	76,325	20,090	96,415
Kenneth Gayron (5)	45,000	15,592	60,592
Morton Goldberg (6)	9,625	20,090	29,715
Thomas E. Hancock (6)	13,750	20,090	33,840
David Hollander, MBA, MD (7)	_	_	_
I. Keith Maher; MD (4)	_	_	_
Bernard Malfroy-Camine (6)	11,750	20,090	31,840
Aron Shapiro (5)	37,125	15,592	52,717
Praveen Tyle, Ph.D.	66,750	20,090	86,840

- (1) Brian M. Strem, Ph.D., our President and Chief Executive Officer, and Stephen From, our former Executive Chairman, are not included in this table as Dr. Strem is, and Mr. From was, our employee, and thus received no compensation for their service as directors. The compensation received by Dr. Strem and Mr. From as an employee of the Company is shown in the Summary Compensation Table earlier in this proxy statement.
- (2) Based on the aggregate grant date fair value computed awards in accordance with the provisions of FASB ASC 718, "Compensation Stock Compensation" excluding the impact of estimated forfeitures. Assumptions used in the calculation of this amount are included in Note 12 to our audited consolidated financial statements included in this Annual Report on Form 10-K/A.
- (3) The aggregate number of option awards outstanding at our 2021 fiscal year end and held by the non-employee directors as of that date were as follows: 42,568 for Mr. Chaney, 17,156 for Mr. Gayron, 0 for Dr. Hollander, 17,156 for Mr. Shapiro and 42,568 for Dr. Tyle.
- (4) Mr. Boyd and Dr. Maher each resigned from the board of directors effective August 3, 2021.

- (5) Messrs. Gayron and Shapiro were each appointed to the board of directors effective April 1, 2021.
- (6) Mr. Hancock, Dr. Goldberg and Dr. Malfroy-Camine resigned from the board of directors effective April 1, 2021.
- (7) Dr. Hollander was appointed to the board of directors effective December 31, 2021.

# Item 12. Security Ownership of Certain Beneficial Owners and Management and Related Stockholder Matters.

# **Security Ownership of Certain Beneficial Owners**

The following table sets forth information with respect to the beneficial ownership of our Common Stock as of March 1, 2022, by:

- each of our executive officers;
- each of our directors and director nominees;
- all of our directors and executive officers as a group; and
- each person or group of affiliated persons known by us to beneficially own more than 5% of our Common Stock.

Beneficial ownership is determined in accordance with the rules and regulations of the SEC. In general, a person is deemed to be the beneficial owner of (i) any shares of our Common Stock over which such person has sole or shared voting power or investment power, plus (ii) any shares which such person has the right to acquire beneficial ownership of within 60 days of March 1, 2022, whether through the exercise of options, warrants or otherwise.

		Common Stock					
	Beneficia	illy Owned					
Name of Beneficial Owner	Shares	Percent <sup>(2)</sup>					
5% or Greater Stockholders							
Armistice Capital Master Fund, Ltd.(3)	2,131,101	14.4 %					
510 Madison Avenue, 22nd Floor New York, NY 10022							
Named Executive Officers, Directors and Nominees							
Brian M. Strem, Ph.D. (4)	27,348	*					
Eric Daniels, MD, MBA (5)	9,520	*					
Paul Chaney(6)	20,323	*					
Kenneth Gayron(7)	1,333	*					
David Hollander, MD, MBA	<del>-</del>	*					
Erin Parsons	_	*					
Aron Shapiro(8)	1,333	*					
Praveen Tyle(9)	18,010	*					
All current executive officers, directors and nominees as a group (total 9 persons)(10)	77,867	0.6 %					

<sup>\*</sup> Represents beneficial ownership of less than one percent (1%) of our outstanding Common Stock.

<sup>(1)</sup> Unless otherwise indicated, the address of each beneficial owner listed below is c/o Kiora Pharmaceuticals, Inc., 1371 East 2100 South, Suite 200, Salt Lake City, UT 84105.

<sup>(2)</sup> Based on 12,663,965 shares of Common Stock outstanding on March 1, 2022, together with the applicable options and warrants for each stockholder that are exercisable within 60 days.

- (3) This information is based solely upon an amended Schedule 13G filed jointly by Armistice Capital, LLC and Steven Boyd with Securities and Exchange Commission on February 15, 2022. Consists of 2,131,101 shares underlying warrants exercisable within 60 days of March 1, 2022 held by Armistice Capital Master Fund Ltd. Armistice Capital, LLC and Steven Boyd have voting and investment power with respect to such shares. Armistice Capital, LLC and Steven Boyd disclaim beneficial ownership of the securities except to the extent of their respective pecuniary interests therein.
- (4) Consists of 27,348 shares held.
- (5) Consists of 9,520 shares held.
- (6) Consists of 14,242 shares held and 6,081 shares issuable pursuant to stock options exercisable within 60 days of March 1, 2022.
- (7) Consists of 1,333 shares issuable pursuant to stock options exercisable within 60 days of March 1, 2022.
- (8) Consists of 1,333 shares issuable pursuant to stock options exercisable within 60 days of March 1, 2022.
- (9) Consists of 4,126 shares held and 13,884 shares issuable pursuant to stock options exercisable within 60 days of March 1, 2022.
- (10) Consists of (i) 47,075 shares held and (ii) 30,792 shares issuable pursuant to stock options exercisable within 60 days of March 1, 2022

#### **Equity Compensation Plan Information**

The following table sets forth information as of December 31, 2021 concerning the number of shares of Common Stock issuable under our existing equity compensation plans.

Plan Category	Number of Securities to be Issued Upon Exercise of Outstanding Options, Restricted Stock Units, Warrants and Rights	l Ou	Veighted Average Exercise Price of ttstanding Options, rrants, and Rights (b)	Number of Securities Remaining Available For Future Issuance Under Equity Compensation Plans (Excluding Securities Reflected in Column (a))		
Equity compensation plans approved by security						
holders(1)	830,315	\$	10.56	128,333		
Equity compensation plans not approved by security holders	_		_	_		
Total	830,315	\$	10.56	128,333		

<sup>(1)</sup> Consists of our 2014 Plan and our 2005 Plan.

# Item 13. Certain Relationships and Related Transactions, and Director Independence.

The following is a description of transactions since January 1, 2020 to which we have been a party, in which the amount involved exceeded or will exceed the average of 1% of our total assets as of December 31, 2019 and December 31, 2020, and in which any of our directors, executive officers or beneficial owners of more than 5% of our Common Stock, or an affiliate or immediate family member thereof, had or will have a direct or indirect material interest, other than compensation, termination and change-in-control arrangements, which are described under "Executive Compensation." We also describe below certain other transactions with our directors, executive officers and stockholders.

All of the transactions set forth below were approved by a majority of our board of directors, including a majority of the independent and disinterested members of our board of directors. We believe that we have executed all of the transactions set forth below on terms no less favorable to us than we could have obtained from unaffiliated third parties. It is our intention to ensure that all future transactions between us and our officers, directors and principal stockholders and their affiliates are approved by the audit committee and a majority of the members of our board of directors, including a majority of the independent and disinterested members of our board of directors, and are on terms no less favorable to us than those that we could obtain from unaffiliated third parties.

# **Bayon Acquisition**

On October 21, 2021, we entered into a Stock Purchase Agreement (the "Bayon Purchase Agreement") with the former shareholders of Bayon. Pursuant to the Purchase Agreement, we acquired all of the outstanding shares of Bayon, and Bayon became our whollyowned subsidiary. For a description of the terms of the Bayon acquisition and the Bayon Purchase Agreement, see Note 16 to our consolidated financial statements included elsewhere in this Annual Report on Form 10-K/A. Brian M. Strem, Ph.D., our President and Chief Executive Officer and Eric J. Daniels, MD, MBA, our Chief Development Officer, are former shareholders of Bayon, and received 9,517 and 9,520 shares of Common Stock, respectively, at the closing of the Bayon acquisition. Drs. Strem and Daniels will also be entitled to receive up to approximately \$7.1 million in milestone payments, which we may elect to pay in cash or in shares.

# **Panoptes Acquisition**

On December 18, 2020, we entered into a Share Purchase Agreement (the "Panoptes Purchase Agreement") with the former shareholders of Panoptes. Pursuant to the Panoptes Purchase Agreement, we acquired all of the outstanding equity interests of Panoptes, and Panoptes became our wholly-owned subsidiary. For a description of the terms of the Panoptes acquisition and the Panoptes Purchase Agreement, see Note 16 to our consolidated financial statements included elsewhere in this Annual Report on Form 10-K/A. Dr. Franz Obermayr, our former EVP Clinical Operations and former Acting Chief Executive Officer and Dr. Stefan Sperl, our EVP CMC and Operations, are former shareholders of Panoptes, and received 101,613 and 99,939 shares of Common Stock, respectively, and 5.2715 and 5.1870 shares of Series D Preferred Stock, respectively, at the closing of the Panoptes acquisition. Drs. Obermayr and Sperl will also be entitled to receive up to 214.5202 and 211.4182 shares, respectively, of Series D Preferred Stock in connection with the issuance of holdback shares on the 18 month anniversary of closing and each of Drs. Obermayr and Sperl will be entitled to receive up to approximately \$1,847,338 in milestone payments, which we may elect to pay in cash or in shares.

# **January 2021 Private Placement**

On January 6, 2021, we entered into a Securities Purchase Agreement (the "Purchase Agreement") with Armistice Capital Master Fund, Ltd. ("Armistice"), pursuant to which we issued to Armistice in a private placement (the "Private Placement") 1,531,101 shares of our Common Stock and warrants to purchase 1,531,101 shares of our Common Stock. The combined purchase price per share and warrant was \$5.225. The Private Placement closed on January 6, 2021. The warrants have an exercise price of \$5.225 per share, subject to adjustments as provided under the terms of the warrants, and became exercisable on the six month anniversary of their issuance date. The warrants are exercisable for five years from the issuance date. In connection with the Private Placement, we also entered into a Registration Rights Agreement with Armistice (the "Registration Rights Agreement"), pursuant to which we were required to file a registration statement with the Securities and Exchange Commission following the closing of the Private Placement to register for resale the shares of Common Stock and the shares of Common Stock issuable upon the exercise of the Warrants sold in the Private Placement. Such registration agreement was filed April 16, 2021 and declared effective on April 30, 2021.

# **Indemnification Agreements**

We have entered into separate indemnification agreements with our directors and executive officers, in addition to indemnification provided for in our restated certificate of incorporation and amended and restated bylaws. These agreements, among other things, provide for indemnification of our directors and executive officers for certain expenses, judgments, fines and settlement amounts, among others, incurred by such person in any action or proceeding arising out of such person's services as a director or executive officer in any capacity with respect to any employee benefit plan or as a director, partner, trustee or agent of another entity at our request. We believe that these provisions in our restated certificate of incorporation and amended and restated bylaws and indemnification agreements are necessary to attract and retain qualified persons as directors and executive officers.

# Table of Contents

# **Director Independence**

The board of directors has determined that the directors listed in Part III, Item 10 of this Annual Report on Form 10-K/A are "independent" as such term is currently defined by applicable Nasdaq rules, except for Dr. Strem who is also an executive officer of the Company.

The Board of Directors has determined that all members of the Audit Committee, the Compensation Committee and the Nominating and Corporate Governance Committee of the Board of Directors are "independent" as such term is currently defined by Nasdaq rules. Additionally, the Board has Directors has determined that all members of the Audit Committee of the Board of Directors meet the criteria for independence set forth under the rules of the Securities and Exchange Commission.

# Item 14. Principal Accounting Fees and Services.

Fees for professional services provided by EisnerAmper LLP, our independent registered public accounting firm, during the fiscal years ended December 31, 2020 and December 31, 2021, in each of the following categories is as set forth in the table below.

	2020	2021
Audit Fees(1)	\$ 171,600	\$ 226,430
Audit-Related Fees(2)	\$ 25,153	\$ —
Tax Fees(3)	\$ —	\$ —
All Other Fees(4)	\$ —	\$ —
Total Fees	\$ 196,753	\$ 226,430

- (1) Audit Fees include fees for services rendered for the audit of our annual consolidated financial statements, the review of the consolidated financial statements included in our quarterly reports on Form 10-Q, assistance with and review of documents filed with the SEC and consents and other services normally provided in connection with statutory and regulatory filings or engagements.
- (2) Audit-Related Fees would principally include fees incurred for due diligence in connection with potential transactions and accounting consultations. For 2020, such fees were incurred in connection with the Panoptes acquisition.
- (3) Tax Fees would include fees for services rendered for tax compliance, tax advice, and tax planning. There were no tax fees incurred with EisnerAmper LLP in 2020 and 2021.
- (4) All Other Fees would include fees for all other services rendered to us that do not constitute Audit Fees, Audit-Related Fees, or Tax Fees. There were no other fees incurred with EisnerAmper LLP in 2020 and 2021.

All of the services performed in the years ended December 31, 2020 and 2021 were pre-approved by the audit committee. It is the audit committee's policy to pre-approve all audit and permitted non-audit services to be provided to us by the independent registered public accounting firm. The audit committee's authority to pre-approve non-audit services may be delegated to one or more members of the audit committee, who shall present all decisions to pre-approve an activity to the full audit committee at its first meeting following such decision. In addition, the audit committee has considered whether the provision of the non-audit services above is compatible with maintaining the independent registered public accounting firm's independence.

#### PART IV

# Item 15. Exhibits, Consolidated Financial Statement Schedules.

- (a) Documents Filed. The following documents are filed as part of this Annual Report on Form 10-K/A:
- (1) Consolidated Financial Statements. The Consolidated Financial Statements of Kiora Pharmaceuticals, Inc. and its subsidiaries filed under this Item 15:

	Page
Index to Consolidated Financial Statements	F-1
Report of Independent Registered Public Accounting Firm, EisnerAmper LLP, New York, New York	F-2
Consolidated Balance Sheets as of December 31, 2021 and 2020 (As Restated)	F-4
Consolidated Statements of Operations and Comprehensive Loss for the Years Ended December 31, 2021 and 2020 (As Restated)	F-5
Consolidated Statements of Stockholders' Equity for the Years Ended December 31, 2021 and 2020 (As Restated)	F-6
Consolidated Statements of Cash Flows for the Years Ended December 31, 2021 and 2020 (As Restated)	F-8
Notes to Consolidated Financial Statements (As Restated)	F-9

- (2) Consolidated Financial Statement Schedules: None. Consolidated financial statement schedules have been omitted since the required information is included in our Consolidated Financial Statements contained elsewhere in this Annual Report on Form 10-K/A.
- (3) Exhibits. The exhibits listed in the accompanying Exhibit Index are filed as a part of this Annual Report on Form 10-K/A.
- (b) Exhibits: The exhibits listed in the accompanying Exhibit Index are filed as a part of this Annual Report on Form 10-K/A.
- (c) Separate Consolidated Financial Statements and Schedules: None. Consolidated financial statement schedules have been omitted since the required information is included in our Consolidated Financial Statements contained elsewhere in this Annual Report on Form 10-K/A.

# INDEX TO CONSOLIDATED FINANCIAL STATEMENTS KIORA PHARMACEUTICALS, INC.

(formerly EyeGate Pharmaceuticals, Inc.)

Report of Independent Registered Public Accounting Firm	F-2
Consolidated Balance Sheets as of December 31, 2021 and 2020 (As Restated)	F-4
Consolidated Statements of Operations and Comprehensive Loss for the Years Ended December 31, 2021 and 2020 (As Restated)	F-5
Consolidated Statements of Stockholders' Equity for the Years Ended December 31, 2021 and 2020 (As Restated)	F-6
Consolidated Statements of Cash Flows for the Years Ended December 31, 2021 and 2020 (As Restated)	F-8
Notes to Consolidated Financial Statements (As Restated)	F_9

#### REPORT OF INDEPENDENT REGISTERED PUBLIC ACCOUNTING FIRM

To the Board of Directors and Stockholders of Kiora Pharmaceuticals, Inc.

#### Opinion on the Financial Statements

We have audited the accompanying consolidated balance sheets of Kiora Pharmaceuticals, Inc. (the "Company") as of December 31, 2021 and 2020, and the related consolidated statements of operations and comprehensive loss, stockholders' equity, and cash flows for each of the years then ended, and the related notes (collectively referred to as the "financial statements"). In our opinion, the financial statements present fairly, in all material respects, the financial position of the Company as of December 31, 2021 and 2020, and the results of its operations and its cash flows for each of the years then ended, in conformity with accounting principles generally accepted in the United States of America.

#### Correction of a Misstatement

As discussed in Note 2 to the financial statements, the 2021 and 2020 financial statements have been restated to correct certain misstatements.

#### Going Concern

The accompanying financial statements have been prepared assuming that the Company will continue as a going concern. As discussed in Note 1 to the financial statements, the Company has incurred losses from operations and negative cash flows from operations that raise substantial doubt about its ability to continue as a going concern. Management's plans in regard to these matters are also described in Note 1. The financial statements do not include any adjustments that might result from the outcome of this uncertainty.

#### Basis for Opinion

These financial statements are the responsibility of the Company's management. Our responsibility is to express an opinion on the Company's financial statements based on our audits. We are a public accounting firm registered with the Public Company Accounting Oversight Board (United States) ("PCAOB") and are required to be independent with respect to the Company in accordance with the U.S. federal securities laws and the applicable rules and regulations of the Securities and Exchange Commission and the PCAOB.

We conducted our audits in accordance with the standards of the PCAOB. Those standards require that we plan and perform the audit to obtain reasonable assurance about whether the financial statements are free of material misstatement, whether due to error or fraud. The Company is not required to have, nor were we engaged to perform, an audit of its internal control over financial reporting. As part of our audits, we are required to obtain an understanding of internal control over financial reporting but not for the purpose of expressing an opinion on the effectiveness of the Company's internal control over financial reporting. Accordingly, we express no such opinion.

Our audits included performing procedures to assess the risks of material misstatement of the financial statements, whether due to error or fraud, and performing procedures that respond to those risks. Such procedures included examining, on a test basis, evidence regarding the amounts and disclosures in the financial statements. Our audits also included evaluating the accounting principles used and significant estimates made by management, as well as evaluating the overall presentation of the financial statements. We believe that our audits provide a reasonable basis for our opinion.

# Critical Audit Matter

The critical audit matter communicated below is a matter arising from the current period audit of the financial statements that was communicated or required to be communicated to the audit committee and that: (1) relates to accounts or disclosures that are material to the financial statements and (2) involved our especially challenging, subjective, or complex judgments. The communication of the critical audit matter does not alter in any way our opinion on the financial statements, taken as a whole, and we are not, by communicating the critical audit matter below, providing a separate opinion on the critical audit matter or on the accounts or disclosures to which it relates.

#### **Table of Contents**

Intangible Assets Impairment Analysis

As of December 31, 2021, the Company had intangible assets and in-process research and development of approximately \$10.8 million. During the year ended December 31, 2021, the Company recorded a goodwill impairment loss of approximately \$4.0 million. As described in Note 3 to the financial statements, the Company performs its impairment test of these items annually, or whenever events or changes in circumstances indicate that the carrying value of the Company assets exceeds its fair value. The Company performed its annual impairment test of these items in the fourth quarter of 2021. The Company's impairment test involves comparing the carrying value if its intangible assets to their estimated fair value. The Company's fair value estimates require management to make significant estimates and assumptions including projected cash flows, and discount rates. Further, the Company retained an independent, third-party valuation firm to assist management in performing a valuation of the Company and the in-process research and development as of December 31, 2021.

We identified the impairment test of intangible assets and in-process research and development, and goodwill as a critical audit matter due to the significant judgements made by management in the estimates and assumptions used in developing the fair value estimates. This in turn led to a high degree of auditor judgement, subjectivity, and effort in performing procedures to evaluate the reasonableness of management's significant estimates and assumptions. Additionally, the audit effort involved the use of professionals with specialized skill and knowledge.

Addressing the matter involved performing procedures and evaluating audit evidence in connection with forming our overall opinion on the financial statements. We obtained an understanding and evaluated the design of controls over the Company's impairment test of intangible assets and in-process research and development, and goodwill, including developing the estimate of fair value. We evaluated the current status of the Company's active research and development programs. In addition, we utilized our valuation specialists with specialized skills and knowledge, in evaluating the reasonableness of the Company's methodology for estimating fair value using the income approach; evaluating the discount rates used by management by comparing it to a range of discount rates developed using the modified capital asset pricing model; and evaluating the mathematical accuracy of certain calculations included in the income approach.

/s/ EisnerAmper LLP

We have served as the Company's auditor since 2014.

EISNERAMPER LLP

New York. New York

April 15, 2022 except for the effects of the restatement discussed in Note 2 to the financial statements, as to which the date is July 6, 2022

# KIORA PHARMACEUTICALS, INC. (formerly EyeGate Pharmaceuticals, Inc.) CONSOLIDATED BALANCE SHEETS (As restated)

	December 31,			
		2021		2020
ASSETS				
Current Assets:	Φ.	<b>7</b> 0 <b>7</b> 4 6 0 0	Φ.	4 405 655
Cash and Cash Equivalents	\$	7,854,690	\$	1,185,677
Prepaid Expenses and Other Current Assets		606,520		449,569
Other Receivables		529,560		90,975
Total Current Assets		8,990,770		1,726,221
Property and Equipment, Net		73,999		30,566
Restricted Cash		45,000		45,000
Goodwill		_		3,631,212
Intangible Assets and In-Process R&D, Net		10,768,164		9,730,164
Operating Lease Assets with Right-of-Use		209,411		83,928
Other Assets		42,964		57,073
Total Assets	\$	20,130,308	\$	15,304,164
LIABILITIES AND STOCKHOLDERS' EQUITY				
Current Liabilities:				
Accounts Payable	\$	160,621	\$	434,763
Loan Payable		_		212,281
Accrued Expenses		1,330,141		1,289,261
Operating Lease Liabilities		118,846		48,303
Total Current Liabilities		1,609,608	-	1,984,608
Non-Current Liabilities:	_			
Contingent Consideration		3,048,955		2,547,074
Deferred Tax Liability		802,131		728,926
Paycheck Protection Program Loan		, <u> </u>		278,190
Non-Current Operating Lease Liabilities		90,566		35,625
Total Non-Current Liabilities	_	3,941,652		3,589,815
Total Liabilities		5,551,260		5,574,423
	_	-,,		0,011,120
Commitments and Contingencies (Note 14)				
Stockholders' Equity:				
Preferred Stock, \$0.01 Par Value: 10,000,000 shares authorized at December 31, 2021 and 2020;				
3,750 designated Series A, 0 shares issued and outstanding at December 31, 2021 and 2020,				
10,000 designated Series B, 0 shares issued and outstanding at December 31, 2021 and 2020;				
10,000 shares designated Series C, 0 shares issued and outstanding at December 31, 2021 and				
2020, 20,000 shares designated Series D, 7 and 4,138 shares issued and outstanding at				
December 31, 2021 and 2020, respectively		_		41
Common Stock, \$0.01 Par Value: 50,000,000 shares authorized at December 31, 2021 and 2020;				
12,663,965 and 5,556,394 shares issued and outstanding at December 31, 2021 and 2020,				
respectively		126,640		55,564
Additional Paid-In Capital		135,418,188		116,783,602
Accumulated Deficit		(120,879,349)	(	(107,108,664)
Accumulated Other Comprehensive Income		(86,431)		(802)
Total Stockholders' Equity		14,579,048		9,729,741
Total Liabilities and Stockholders' Equity	\$	20,130,308	\$	15,304,164
	<u> </u>		_	

# KIORA PHARMACEUTICALS, INC. (formerly EyeGate Pharmaceuticals, Inc.) CONSOLIDATED STATEMENTS OF OPERATIONS AND COMPREHENSIVE LOSS (As restated)

	Year Ended D	ecember 31,
	2021	2020
Collaboration Revenue	<u>\$</u>	\$ 12,059
Operating Expenses:		
Research and Development	5,350,264	3,566,045
General and Administrative	5,323,649	4,658,769
Goodwill Impairment	4,037,811	_
Change in fair value of contingent consideration	(475,956)	(1,230,170)
Gain on Disposal of Foreign Entity	_	(113,717)
Total Operating Expenses	14,235,768	6,880,927
Operating Loss Before Other Income	(14,235,768)	(6,868,868)
Other Income, Net:		
Gain on Forgiveness of Loan	278,190	_
Interest Income	1,141	23,339
Interest Expense	(6,851)	(4,186)
Total Other Income, Net	272,480	19,153
Loss Before Income Tax Benefit (Expense)	(13,963,288)	(6,849,715)
Income Tax Benefit (Expense)	192,603	(12,055)
Net Loss	\$ (13,770,685)	\$ (6,861,770)
Net Loss per Common Share - Basic and Diluted	\$ (1.43)	\$ (1.49)
Weighted Average Shares Outstanding - Basic and Diluted	9,643,961	4,591,491
Other Comprehensive Loss:		
Net Loss	\$ (13,770,685)	\$ (6,861,770)
Dissolution of Foreign Entity		(113,717)
Foreign Currency Translation Adjustments	(85,629)	(26,550)
Comprehensive Loss	\$ (13,856,314)	\$ (7,002,037)

# KIORA PHARMACEUTICALS, INC. (formerly EyeGate Pharmaceuticals, Inc.) CONSOLIDATED STATEMENTS OF STOCKHOLDERS' EQUITY (As restated) Years Ended December 31, 2021 and 2020

	Prefer Shares	red Stock Amount	Common Stock Shares Amount		Additional Paid-In Capital	Accumulated Other Comprehensive Loss	Accumulated Deficit	Total Stockholders' Equity
Balance at December 31, 2020	4,138	\$ 41	5,556,394	\$ 55,564	\$ 116,783,602	\$ (802)	\$ (107,108,664)	\$ 9,729,741
Stock-Based Compensation	_	_	_	_	842,475	_	_	842,475
Issuance of Common Stock from Warrants, Net	_	_	10,417	104	49,897	_	_	50,001
Conversion of Series C Preferred Stock into Common Stock	(4,092)	(41)	852,500	8,525	(8,484)	_	_	_
Conversion of Series D Preferred Stock into Common Stock	(39)	_	10,911	109	(109)	_	_	_
Issuance of Common Stock from Private Placement, Net of Offering Costs of \$11,142	_	_	1,531,101	15,311	7,973,550	_	_	7,988,861
Issuance of Common Stock from Registered Direct Offering, Net of Offering Costs of \$993,666	_	_	4,668,844	46,689	9,709,659	_	_	9,756,348
Shares issued to Bayon Shareholders at Acquisition	_	_	33,798	338	67,598	_	_	67,936
Foreign Currency Translation Adjustment Net Loss	_=					(85,629)	(13,770,685)	(85,629) (13,770,685)
Balance at December 31, 2021	7	<u>s — </u>	12,663,965	\$ 126,640	\$ 135,418,188	\$ (86,431)	\$ (120,879,349)	\$ 14,579,048

# KIORA PHARMACEUTICALS, INC. (formerly EyeGate Pharmaceuticals, Inc.) CONSOLIDATED STATEMENTS OF STOCKHOLDERS' EQUITY (As restated) Years Ended December 31, 2020 and 2019

	Prefer Shares	red Sto		Commo	on Stock Amount	Additional Paid-In Capital	Paid-In Comprehensive		 Accumulated Deficit		Total ockholders' Equity
Balance at December 31, 2019	4,092	\$	41	4,077,755	\$ 40,778	\$ 106,689,065	\$	139,465	\$ (100,246,894)	\$	6,622,455
Stock-Based Compensation	_		_	_	_	723,856		_	_		723,856
Issuance of Common Stock in Offerings, Net of Offering Costs of \$498,687	_		_	500,000	5,000	4,496,313		_	_		4,501,313
Issuance of Shares of Common Stock from Warrant Exercises	_		_	45,417	454	217,546		_	_		218,000
Shares Issued to Panoptes Stockholders at Acquisition	46		_	884,222	8,842	4,657,312		_	_		4,666,154
Dissolution of Foreign Entity	_		_	_	_	_		(113,717)	_		(113,717)
Issuance of Common Stock from Restricted Stock Award Grants	_		_	49,000	490	(490)			_		
Foreign Currency Translation Adjustment Net Loss								(26,550)	(6,861,770)		(26,550) (6,861,770)
Balance December 31, 2020	4,138	\$	41	5,556,394	\$ 55,564	\$ 116,783,602	\$	(802)	\$ (107,108,664)	\$	9,729,741

# KIORA PHARMACEUTICALS, INC. (formerly EyeGate Pharmaceuticals, Inc.) CONSOLIDATED STATEMENTS OF CASH FLOWS (As restated)

Operating Activities         again         2820           Net Loss         \$ (13,770,685)         \$ (8,687,770)           Adjustments to Reconcile Net Loss to Net Cash Used in Operating Activities:         \$ (13,770,685)         \$ (3,877,685)         \$ (3,877,685)         \$ (3,877,685)         \$ (3,877,685)         \$ (3,877,685)         \$ (3,877,685)         \$ (3,877,685)         \$ (3,877,685)         \$ (3,877,685)         \$ (3,877,685)         \$ (3,877,685)         \$ (3,287,685)<		Year Ended December 31,				
Net Loss         \$ (13,770,685)         \$ (6,861,770)           Adjustments to Reconcile Net Loss to Net Cash Used in Operating Activities:         Very Cash Cash Cash Used in Operating Activities:           Depreciation and Amortization of Intangible Assets         45,296         33,399           Reduction of Right-of-Use Assets         181,977         166,822           Stock-Based Compensation         (505,675)         (1,230,170)           Change in fair value of Contingent consideration         (505,675)         (1,230,170)           Expiration of Prepaid Agreement	On anoting Assisting	_	2021		2020	
Adjasments to Reconcile Net Loss to Net Cash Used in Operating Activities:	•	¢	(12 770 695)	¢.	(6 961 770)	
Depreciation and Amortization of Intangible Assets         45,296         33,399           Reduction of Right-of-Use Assets         181,977         166,822           Stock-Based Compensation         650,675         1,230,170           Expiration of Prepaid Agreement         —         159,484           Deferred Taxes         (192,603)         12,055           Paycheck Protection Program Loan Forgiveness         (278,190)         —           Goodwill Impairment Loss         4,037,811         —           Goodwill Impairment Loss         (156,951)         (146,971)           Refundable Tax Credit Receivable         (441,196)         (18,957)           Other Assets         141,111         18,916           Other Assets         (181,977)         (166,822)           Deferred Revenue         —         —           Lease Liabilities         (10,652)         (73,17,189)           Leavel Liabilities         (10,675,390)         (73,17,189)           Net Cash Used in Operating Activities         (10,675,390)         (73,17,199)           Investing Activities         (10,675,390)         (73,17,199)           Purchase of Property and Equipment         (63,865)         (20,077)           Acqualisions, net of cash acquired         (93,155)         (110,6		Ф	(13,770,083)	Ф	(0,801,770)	
Reduction of Right-of-Use Assets         181,977         166,822           Stock-Based Compensation         842,475         723,856           Change in fair value of contingent consideration         (505,675)         (1,230,170)           Expiration of Prepaid Agreement         —         159,848           Deferred Taxes         (192,603)         12,055           Qoodwill Impairment Loss         (278,190)         —           Changes in Operating Assets and Liabilities, Net of Effects of Business Acquired:         16,951         (146,971)           Changes in Operating Assets and Liabilities, Net of Effects of Business Acquired:         14,111         18,916           Changes in Operating Assets and Other Current Assets         (144,196)         (18,957)           Other Assets         (14,111)         18,916           Account Stapable         (310,665)         136,697           Lease Liabilities         (18,197)         (166,822)           Deferred Revenue         —         —           Accured Expenses         40,882         (14,4172)           Net Cash Used in Operating Activities         (10,675,300)         (73,171,610)           Investing Activities         (10,075,300)         (20,077)           Acquisitions, net of cash acquired         (50,000)         (20,007)	• •		45 206		22 200	
Stock-Based Compensation         \$42,475         723,856           Change in fair value of contingent consideration         505,675         (1,230,170)           Expiration of Prepaid Agreement         —         159,848           Deferred Taxes         (192,003)         1,055           Pay-check Protection Program Loan Forgiveness         (178,190)         —           Goodwill Impairment Loss         4,037,811         —           Changes in Operating Assets and Liabilities, Net of Effects of Business Acquired:         ***           Prepaid Expenses and Other Current Assets         (156,951)         (146,971)           Refundable Tax Credit Receivable         (441,196)         (18,957)           Other Assets         14,111         18,916           Acounts Payable         (310,665)         136,697           Lease Liabilities         (168,222)         —           Deferred Revenue         —         —         —           Act Losal Used in Operating Activities         (10,675,390)         (7,317,169)           Investing Activities:           Purchase of Property and Equipment         (63,865)         (20,077)           Acquastions, net of cash acquired         (93,155)         (110,644)           Dissolution of Foreign Entity         —         — <td></td> <td></td> <td></td> <td></td> <td></td>						
Change in fair value of contingent consideration         (505,675)         (1,230,170)           Expiration of Prepaid Agreement         159,848           Deferred Taxes         (192,603)         12,055           Paycheck Protection Program Loan Forgiveness         (278,190)         —           Goodwill Impairment Loss         (4037,811)         —           Changes in Operating Assets and Liabilities, Net of Effects of Business Acquired:         I156,951         (146,971)           Refundable Tax Credit Receivable         (441,196)         (18,957)           Other Assets         (411,111)         18,966           Accounts Payable         (310,665)         136,697           Lease Liabilities         (181,977)         (166,822)           Deferred Revenue         —         —           Accrued Expenses         40,882         (144,072)           Net Cash Used in Operating Activities         (30,655)         (30,710)           Investing Activities           Purchase of Property and Equipment         (63,865)         (20,077)           Acquisitions, net of cash acquired         (31,557)         (110,643)           Dissolution of Foreign Entity         —         (113,717)           Net Cash Used in Investing Activities         18,750,16         5,000,000			,		,	
Expiration of Prepaid Agreement         — 159,848           Deferred Taxes         (192,603)         12,055           Paycheck Protection Program Loan Forgiveness         (278,190)         — 6           Goodwill Impairment Loss         4,037,811         — 6           Changes in Operating Assets and Liabilities, Net of Effects of Business Acquired:         Trepaid Expenses and Other Current Assets         (156,951)         (146,971)           Refundable Tax Credit Receivable         (411)         18,966           Other Assets         14,111         18,916           Accounts Payable         (310,665)         136,697           Lease Liabilities         (18,977)         (166,822)           Deferred Revenue         — — — — — — — — — — — — — — — — — — —						
Deferred Taxes         (192,603)         12,055           Paycheck Protection Program Loan Forgiveness         (278,190)         —           Goodwill Impairment Loss         4,037,811         —           Changes in Operating Assets and Liabilities, Net of Effects of Business Acquired:         (156,951)         (146,971)           Prepaid Expenses and Other Current Assets         (141,196)         (18,957)           Other Assets         (141,111)         18,966           Accounts Payable         (181,977)         (166,822)           Lease Liabilities         (181,977)         (166,822)           Deferred Revenue         —         —           Accrued Expenses         40,882         (144,072)           Net Cash Used in Operating Activities         (10,675,390)         (7,317,169)           Investing Activities         (10,644)         (10,644)         (10,644)         (10,644)         (10,644)         (10,644)         (10,644)         <			(303,673)			
Paycheck Protection Program Loan Forgiveness         (278,190)         —           Goodwill Impairment Loss         4,037,811         —           Changes in Operating Assets and Liabilities, Net of Effects of Business Acquired:         ***Prepaid Expenses and Other Current Assets         (146,971)         (146,971)         Refundable Tax Credit Receivable         (441,196)         (18,957)         (168,957)         (168,957)         (166,822)         136,667         136,667         136,697         136,697         136,697         136,692         136,697         136,692         137,11,699         136,692         136,692         136,71,169         136,692         136,71,169         136,692         137,11,699         136,692         137,11,699         136,692         137,11,699         137,11,699         136,692         137,11,699         137,11,699         136,692         136,692         137,11,699         136,692         136,097         136,692         136,692         137,11,692         136,692         136,692         136,692			(100 (02)			
Changes in Operating Assets and Liabilities, Net of Effects of Business Acquired:   Prepaid Expenses and Other Current Assets			. , ,		12,055	
Changes in Operating Assets and Liabilities, Net of Effects of Business Acquired:         (156,951)         (146,971)           Prepaid Expenses and Other Current Assets         (441,196)         (18,957)           Other Assets         14,111         18,916           Accounts Payable         (310,665)         136,697           Lease Liabilities         (181,977)         (166,822)           Deferred Revenue         40,882         (144,072)           Net Cash Used in Operating Activities         (10,675,390)         (7,317,169)           Investing Activities           Uses of Property and Equipment         (63,865)         (20,077)           Acquisitions, net of cash acquired         (93,155)         (110,644)           Dissolution of Foreign Entity         -         (113,717)           Net Cash Used in Investing Activities         (157,020)         (244,438)           Financing Activities           Financing Activities           Net Cash Used in Investing Activities         18,750,016         5,000,000           Financing Activities         (1,004,809)         4,98,873           Proceeds from Stock Offerings         18,750,016         5,000,000           Stock Issaance Costs         (1,004,809)			. , ,		_	
Prepaid Expenses and Other Current Assets         (156,951)         (14,971)           Refundable Tax Creit Receivable         (14,196)         (18,957)           Other Assets         14,111         18,916           Accounts Payable         (310,665)         136,697           Lease Liabilities         (181,977)         (166,822)           Deferred Revenue         ————————————————————————————————————			4,037,811		_	
Refundable Tax Credit Receivable         (441,196)         (18,957)           Other Assets         14,111         18,916           Accounts Payable         (310,665)         136,697           Lease Liabilities         (181,977)         (166,822)           Deferred Revenue         —         —           Accrued Expenses         40,882         (144,072)           Net Cash Used in Operating Activities         (10,675,390)         (7,317,169)           Investing Activities           Use of Property and Equipment         (63,865)         (20,077)           Acquisitions, net of cash acquired         (93,155)         (110,644)           Dissolution of Foreign Entity         —         (113,717)           Net Cash Used in Investing Activities         (157,020)         (244,438)           Financing Activities           Financing Activities           Financing Activities         18,750,016         5,000,000           Stock Issuance Costs         (1,004,809)         (498,687)           Exercise of Warrants         5,001         218,000           Repayment of Loan Payable         (212,282)         —           Exercise of Warrants         5,001         4,997,503 <td colsp<="" td=""><td></td><td></td><td>(4.5.6.0.54)</td><td></td><td>(1.16.051)</td></td>	<td></td> <td></td> <td>(4.5.6.0.54)</td> <td></td> <td>(1.16.051)</td>			(4.5.6.0.54)		(1.16.051)
Other Assets         14,111         18,916           Accounts Payable         (310,665)         136,697           Lease Liabilities         (181,977)         (166,822)           Deferred Revenue         —         —           Accrued Expenses         40,882         (144,072)           Net Cash Used in Operating Activities         (10,675,390)         (7,317,169)           Investing Activities:           Purchase of Property and Equipment         (63,865)         (20,077)           Acquisitions, net of cash acquired         (93,155)         (110,644)           Dissolution of Foreign Entity         —         (113,717)           Net Cash Used in Investing Activities         (157,020)         (244,438)           Financing Activities:           Froceeds from Stock Offerings         18,750,016         5,000,000           Stock Issuance Costs         (1,004,809)         (498,687)           Exercise of Warrants         50,001         218,000           Stock Issuance Costs         (1,004,809)         (498,687)           Exercise of Warrants         50,001         218,000           Step Appropriate Loan Payable         (212,282)         —           Paycheck Protection Program Loan Proceeds         —         <	* *		( , ,		( , ,	
Accounts Payable         (310,665)         136,697           Lease Liabilities         (181,977)         (166,822)           Deferred Revenue         —         —           Accrued Expenses         40,882         (144,072)           Net Cash Used in Operating Activities         (10,675,390)         (7,317,169)           Investing Activities:           Purchase of Property and Equipment         (63,865)         (20,077)           Acquisitions, net of cash acquired         (93,155)         (110,644)           Dissolution of Foreign Entity         —         (13,717)           Net Cash Used in Investing Activities         (157,020)         (244,438)           Financing Activities           Financing Activities           Financing Activities         18,750,016         5,000,000           Stock Issuance Costs         (1,004,809)         (498,687)           Exercise of Warrants         50,001         218,000           Exercise of Warrants         50,001         218,000           Repayment of Loan Payable         (212,282)         —           Paycheck Protection Program Loan Proceeds         —         278,190           Net Cash Provided by Financing Activities         17,582,926         4,997,503<						
Lease Liabilities						
Deferred Revenue         —         —           Accrued Expenses         40,882         (144,072)           Net Cash Used in Operating Activities         (10,675,390)         (7,317,169)           Investing Activities:           Purchase of Property and Equipment         (63,865)         (20,077)           Acquisitions, net of cash acquired         (93,155)         (110,644)           Dissolution of Foreign Entity         —         (113,717)           Net Cash Used in Investing Activities         (157,020)         (244,438)           Financing Activities:           Froceeds from Stock Offerings         18,750,016         5,000,000           Stock Issuance Costs         (1,004,809)         (498,687)           Exercise of Warrants         50,001         218,000           Repayment of Loan Payable         (212,282)         —           Paycheck Protection Program Loan Proceeds         —         278,190           Net Cash Provided by Financing Activities         17,582,926         4,997,503           Effect of Exchange Rate Changes on Cash         (81,503)         (26,931)           Net Increase (Decrease) in Cash         (81,503)         (2,591,035)           Cash, Including Restricted Cash, Beginning of Year         1,230,677         3,821,7	,		( ) )		,	
Accrued Expenses         40,882         (144,072)           Net Cash Used in Operating Activities         (10,675,390)         (7,317,169)           Investing Activities:           Purchase of Property and Equipment         (63,865)         (20,077)           Acquisitions, net of cash acquired         (93,155)         (110,644)           Dissolution of Foreign Entity         — (113,717)           Net Cash Used in Investing Activities         (157,020)         (244,438)           Financing Activities:           Proceeds from Stock Offerings         18,750,016         5,000,000           Stock Issuance Costs         (1,004,809)         (498,687)           Exercise of Warrants         50,001         218,000           Stock Issuance Costs         50,001         218,000           Exercise of Warrants         50,001         218,000           Repayment of Loan Payable         (212,282)         —           Paycheck Protection Program Loan Proceeds         — 278,190           Net Cash Provided by Financing Activities         17,582,926         4,997,503           Effect of Exchange Rate Changes on Cash         (81,503)         (26,931)           Net Increase (Decrease) in Cash         (81,503)         (2,591,035)           Cash, Including Restricted			(181,977)		(166,822)	
Net Cash Used in Operating Activities         (10,675,390)         (7,317,169)           Investing Activities:         Very Cash of Property and Equipment         (63,865)         (20,077)           Acquisitions, net of cash acquired         (93,155)         (110,644)           Dissolution of Foreign Entity         — (113,717)           Net Cash Used in Investing Activities         (157,020)         (244,438)           Financing Activities:           Proceeds from Stock Offerings         18,750,016         5,000,000           Stock Issuance Costs         (1,004,809)         (498,687)           Exercise of Warrants         50,001         218,000           Repayment of Loan Payable         (212,282)         —           Paycheck Protection Program Loan Proceeds         — 278,190           Net Cash Provided by Financing Activities         17,582,926         4,997,503           Effect of Exchange Rate Changes on Cash         (81,503)         (26,931)           Net Increase (Decrease) in Cash         (81,503)         (25,91,035)           Cash, Including Restricted Cash, Beginning of Year         1,230,677         3,821,712           Cash, Including Restricted Cash, End of Year         \$7,899,690         1,230,677           Supplemental Disclosures of Noncash Operating and Financing Activities         \$8,525 </td <td></td> <td></td> <td>_</td> <td></td> <td></td>			_			
Investing Activities:   Purchase of Property and Equipment	•		40,882			
Purchase of Property and Equipment         (63,865)         (20,077)           Acquisitions, net of cash acquired         (93,155)         (110,644)           Dissolution of Foreign Entity         —         (113,717)           Net Cash Used in Investing Activities         (157,020)         (244,438)           Financing Activities:           Proceeds from Stock Offerings         18,750,016         5,000,000           Stock Issuance Costs         (1,004,809)         (498,687)           Exercise of Warrants         50,001         218,000           Repayment of Loan Payable         (212,282)         —           Paycheck Protection Program Loan Proceeds         —         278,190           Net Cash Provided by Financing Activities         17,582,926         4,997,503           Effect of Exchange Rate Changes on Cash         (81,503)         (26,931)           Net Increase (Decrease) in Cash         (81,503)         (25,91,035)           Cash, Including Restricted Cash, Beginning of Year         1,230,677         3,821,712           Cash, Including Restricted Cash, End of Year         \$7,899,690         1,230,677           Supplemental Disclosures of Noncash Operating and Financing Activities:         Conversion of Series C Preferred Stock into Common Stock         \$8,525         —           Conversion	Net Cash Used in Operating Activities	_	(10,675,390)		(7,317,169)	
Purchase of Property and Equipment         (63,865)         (20,077)           Acquisitions, net of cash acquired         (93,155)         (110,644)           Dissolution of Foreign Entity         —         (113,717)           Net Cash Used in Investing Activities         (157,020)         (244,438)           Financing Activities:           Proceeds from Stock Offerings         18,750,016         5,000,000           Stock Issuance Costs         (1,004,809)         (498,687)           Exercise of Warrants         50,001         218,000           Repayment of Loan Payable         (212,282)         —           Paycheck Protection Program Loan Proceeds         —         278,190           Net Cash Provided by Financing Activities         17,582,926         4,997,503           Effect of Exchange Rate Changes on Cash         (81,503)         (26,931)           Net Increase (Decrease) in Cash         (81,503)         (2591,035)           Cash, Including Restricted Cash, Beginning of Year         1,230,677         3,821,712           Cash, Including Restricted Cash, End of Year         \$7,899,600         1,230,677           Supplemental Disclosures of Noncash Operating and Financing Activities:         Conversion of Series C Preferred Stock into Common Stock         \$8,525         —           Conversion	Invacting Activities					
Acquisitions, net of cash acquired         (93,155)         (110,644)           Dissolution of Foreign Entity         — (113,717)           Net Cash Used in Investing Activities         (157,020)         (244,438)           Financing Activities:           Proceeds from Stock Offerings         18,750,016         5,000,000           Stock Issuance Costs         (1,004,809)         (498,687)           Exercise of Warrants         50,001         218,000           Repayment of Loan Payable         (212,282)         —           Paycheck Protection Program Loan Proceeds         — 278,190           Net Cash Provided by Financing Activities         17,582,926         4,997,503           Effect of Exchange Rate Changes on Cash         (81,503)         (26,931)           Net Increase (Decrease) in Cash         (81,503)         (25,91,035)           Cash, Including Restricted Cash, Beginning of Year         1,230,677         3,821,712           Cash, Including Restricted Cash, End of Year         \$ 7,899,690         1,230,677           Supplemental Disclosures of Noncash Operating and Financing Activities:         Conversion of Series C Preferred Stock into Common Stock         \$ 8,525         —           Conversion of Series D Preferred Stock into Common Stock         \$ 109         —           Creation of Right-of-Use Asset	S		(63 865)		(20.077)	
Dissolution of Foreign Entity         — (113,717)           Net Cash Used in Investing Activities         (157,020)         (244,438)           Financing Activities:           Proceeds from Stock Offerings         18,750,016         5,000,000           Stock Issuance Costs         (1,004,809)         (498,687)           Exercise of Warrants         50,001         218,000           Repayment of Loan Payable         (212,282)         —           Paycheck Protection Program Loan Proceeds         —         278,190           Net Cash Provided by Financing Activities         17,582,926         4,997,503           Effect of Exchange Rate Changes on Cash         (81,503)         (26,931)           Net Increase (Decrease) in Cash         (81,503)         (25,91,035)           Cash, Including Restricted Cash, Beginning of Year         1,230,677         3,821,712           Cash, Including Restricted Cash, End of Year         \$ 7,899,690         1,230,677           Supplemental Disclosures of Noncash Operating and Financing Activities:         Conversion of Series C Preferred Stock into Common Stock         \$ 8,525         —           Conversion of Series D Preferred Stock into Common Stock         \$ 109         —           Creation of Right-of-Use Assets and Related Lease Liabilities         313,312         166,824			( , ,		( , ,	
Net Cash Used in Investing Activities         (157,020)         (244,438)           Financing Activities:         Proceeds from Stock Offerings         18,750,016         5,000,000           Stock Issuance Costs         (1,004,809)         (498,687)           Exercise of Warrants         50,001         218,000           Repayment of Loan Payable         (212,282)         —           Paycheck Protection Program Loan Proceeds         —         278,190           Net Cash Provided by Financing Activities         17,582,926         4,997,503           Effect of Exchange Rate Changes on Cash         (81,503)         (26,931)           Net Increase (Decrease) in Cash         (81,503)         (25,91,035)           Cash, Including Restricted Cash, Beginning of Year         1,230,677         3,821,712           Cash, Including Restricted Cash, End of Year         \$7,899,600         \$1,230,677           Supplemental Disclosures of Noncash Operating and Financing Activities:         Conversion of Series C Preferred Stock into Common Stock         \$8,525         —           Conversion of Series D Preferred Stock into Common Stock         \$8,525         —           Creation of Right-of-Use Assets and Related Lease Liabilities         \$113,312         \$166,824			(93,133)			
Financing Activities:           Proceeds from Stock Offerings         18,750,016         5,000,000           Stock Issuance Costs         (1,004,809)         (498,687)           Exercise of Warrants         50,001         218,000           Repayment of Loan Payable         (212,282)         —           Paycheck Protection Program Loan Proceeds         —         278,190           Net Cash Provided by Financing Activities         17,582,926         4,997,503           Effect of Exchange Rate Changes on Cash         (81,503)         (26,931)           Net Increase (Decrease) in Cash         (81,503)         (2,591,035)           Cash, Including Restricted Cash, Beginning of Year         1,230,677         3,821,712           Cash, Including Restricted Cash, End of Year         \$7,899,690         \$1,230,677           Supplemental Disclosures of Noncash Operating and Financing Activities:         Conversion of Series C Preferred Stock into Common Stock         \$8,525         —           Conversion of Series D Preferred Stock into Common Stock         \$8,525         —           Conversion of Right-of-Use Assets and Related Lease Liabilities         \$313,312         \$166,824		_	(157,020)	_		
Proceeds from Stock Offerings         18,750,016         5,000,000           Stock Issuance Costs         (1,004,809)         (498,687)           Exercise of Warrants         50,001         218,000           Repayment of Loan Payable         (212,282)         —           Paycheck Protection Program Loan Proceeds         —         278,190           Net Cash Provided by Financing Activities         17,582,926         4,997,503           Effect of Exchange Rate Changes on Cash         (81,503)         (26,931)           Net Increase (Decrease) in Cash         6,669,013         (2,591,035)           Cash, Including Restricted Cash, Beginning of Year         1,230,677         3,821,712           Cash, Including Restricted Cash, End of Year         \$7,899,690         \$1,230,677           Supplemental Disclosures of Noncash Operating and Financing Activities:         Conversion of Series C Preferred Stock into Common Stock         \$8,525         —           Conversion of Series D Preferred Stock into Common Stock         \$8,525         —           Creation of Right-of-Use Assets and Related Lease Liabilities         \$313,312         \$166,824	Net Cash Used in Investing Activities	_	(157,020)	_	(244,438)	
Proceeds from Stock Offerings         18,750,016         5,000,000           Stock Issuance Costs         (1,004,809)         (498,687)           Exercise of Warrants         50,001         218,000           Repayment of Loan Payable         (212,282)         —           Paycheck Protection Program Loan Proceeds         —         278,190           Net Cash Provided by Financing Activities         17,582,926         4,997,503           Effect of Exchange Rate Changes on Cash         (81,503)         (26,931)           Net Increase (Decrease) in Cash         6,669,013         (2,591,035)           Cash, Including Restricted Cash, Beginning of Year         1,230,677         3,821,712           Cash, Including Restricted Cash, End of Year         \$7,899,690         \$1,230,677           Supplemental Disclosures of Noncash Operating and Financing Activities:         Conversion of Series C Preferred Stock into Common Stock         \$8,525         —           Conversion of Series D Preferred Stock into Common Stock         \$8,525         —           Creation of Right-of-Use Assets and Related Lease Liabilities         \$313,312         \$166,824	Financing Activities					
Stock Issuance Costs         (1,004,809)         (498,687)           Exercise of Warrants         50,001         218,000           Repayment of Loan Payable         (212,282)         —           Paycheck Protection Program Loan Proceeds         —         278,190           Net Cash Provided by Financing Activities         17,582,926         4,997,503           Effect of Exchange Rate Changes on Cash         (81,503)         (26,931)           Net Increase (Decrease) in Cash         6,669,013         (2,591,035)           Cash, Including Restricted Cash, Beginning of Year         1,230,677         3,821,712           Cash, Including Restricted Cash, End of Year         \$ 7,899,690         \$ 1,230,677           Supplemental Disclosures of Noncash Operating and Financing Activities:         Conversion of Series C Preferred Stock into Common Stock         \$ 8,525         \$ —           Conversion of Series D Preferred Stock into Common Stock         \$ 109         \$ —           Creation of Right-of-Use Assets and Related Lease Liabilities         \$ 313,312         \$ 166,824			18 750 016		5,000,000	
Exercise of Warrants         50,001         218,000           Repayment of Loan Payable         (212,282)         —           Paycheck Protection Program Loan Proceeds         —         278,190           Net Cash Provided by Financing Activities         17,582,926         4,997,503           Effect of Exchange Rate Changes on Cash         (81,503)         (26,931)           Net Increase (Decrease) in Cash         6,669,013         (2,591,035)           Cash, Including Restricted Cash, Beginning of Year         1,230,677         3,821,712           Cash, Including Restricted Cash, End of Year         \$ 7,899,690         \$ 1,230,677           Supplemental Disclosures of Noncash Operating and Financing Activities:         Conversion of Series C Preferred Stock into Common Stock         \$ 8,525         —           Conversion of Series D Preferred Stock into Common Stock         \$ 109         \$ —           Creation of Right-of-Use Assets and Related Lease Liabilities         \$ 313,312         \$ 166,824	ě					
Repayment of Loan Payable (212,282) — Paycheck Protection Program Loan Proceeds — 278,190 Net Cash Provided by Financing Activities 17,582,926 4,997,503  Effect of Exchange Rate Changes on Cash (81,503) (26,931) Net Increase (Decrease) in Cash (6,669,013 (2,591,035)) Cash, Including Restricted Cash, Beginning of Year 1,230,677 3,821,712  Cash, Including Restricted Cash, End of Year \$7,899,690 \$1,230,677  Supplemental Disclosures of Noncash Operating and Financing Activities:  Conversion of Series C Preferred Stock into Common Stock \$8,525 \$— Conversion of Series D Preferred Stock into Common Stock \$109 \$— Creation of Right-of-Use Assets and Related Lease Liabilities \$313,312 \$166,824						
Paycheck Protection Program Loan Proceeds  Net Cash Provided by Financing Activities  17,582,926  4,997,503  Effect of Exchange Rate Changes on Cash  Net Increase (Decrease) in Cash  Cash, Including Restricted Cash, Beginning of Year  Cash, Including Restricted Cash, End of Year  Supplemental Disclosures of Noncash Operating and Financing Activities:  Conversion of Series C Preferred Stock into Common Stock  Supplemental Disclosures of Noncash Operating and Financing Activities:  Conversion of Series C Preferred Stock into Common Stock  Supplemental Disclosures of Noncash Operating and Financing Activities:  Conversion of Series C Preferred Stock into Common Stock  Supplemental Disclosures of Noncash Operating and Financing Activities:  Conversion of Series D Preferred Stock into Common Stock  Supplemental Disclosures of Noncash Operating and Financing Activities:  Conversion of Series D Preferred Stock into Common Stock  Supplemental Disclosures of Noncash Operating and Financing Activities:  Conversion of Series D Preferred Stock into Common Stock  Supplemental Disclosures of Noncash Operating and Financing Activities:  Conversion of Series D Preferred Stock into Common Stock  Supplemental Disclosures of Noncash Operating and Financing Activities:  Conversion of Series D Preferred Stock into Common Stock  Supplemental Disclosures of Noncash Operating and Financing Activities:  Conversion of Series D Preferred Stock into Common Stock  Supplemental Disclosures of Noncash Operating and Financing Activities:  Conversion of Series D Preferred Stock into Common Stock  Supplemental Disclosures of Noncash Operating and Financing Activities:  Conversion of Series D Preferred Stock into Common Stock  Supplemental Disclosures of Noncash Operating and Financing Activities:  Conversion of Series D Preferred Stock into Common Stock  Supplemental Disclosures of Noncash Operating and Financing Activities:  Conversion of Series D Preferred Stock into Common Stock  Supplemental Disclosures of Noncash Operating and Financing Ac			,		210,000	
Net Cash Provided by Financing Activities 17,582,926 4,997,503  Effect of Exchange Rate Changes on Cash (81,503) (26,931)  Net Increase (Decrease) in Cash 6,669,013 (2,591,035)  Cash, Including Restricted Cash, Beginning of Year 1,230,677 3,821,712  Cash, Including Restricted Cash, End of Year \$7,899,690 \$1,230,677  Supplemental Disclosures of Noncash Operating and Financing Activities:  Conversion of Series C Preferred Stock into Common Stock \$8,525 \$—  Conversion of Series D Preferred Stock into Common Stock \$109 \$—  Creation of Right-of-Use Assets and Related Lease Liabilities \$313,312 \$166,824			(212,202)		278 100	
Effect of Exchange Rate Changes on Cash  Net Increase (Decrease) in Cash  Cash, Including Restricted Cash, Beginning of Year  Cash, Including Restricted Cash, End of Year  Supplemental Disclosures of Noncash Operating and Financing Activities:  Conversion of Series C Preferred Stock into Common Stock  Supplemental Disclosures of Noncash Operating and Financing Activities:  Conversion of Series C Preferred Stock into Common Stock  Supplemental Disclosures of Noncash Operating and Financing Activities:  Conversion of Series C Preferred Stock into Common Stock  Supplemental Disclosures of Noncash Operating and Financing Activities:  Conversion of Series C Preferred Stock into Common Stock  Supplemental Disclosures of Noncash Operating and Financing Activities:  Conversion of Series C Preferred Stock into Common Stock  Supplemental Disclosures of Noncash Operating and Financing Activities:  Conversion of Series C Preferred Stock into Common Stock  Supplemental Disclosures of Noncash Operating and Financing Activities:  Conversion of Series C Preferred Stock into Common Stock  Supplemental Disclosures of Noncash Operating and Financing Activities:  Conversion of Series C Preferred Stock into Common Stock  Supplemental Disclosures of Noncash Operating and Financing Activities:  Conversion of Series C Preferred Stock into Common Stock  Supplemental Disclosures of Noncash Operating and Financing Activities:  Conversion of Series C Preferred Stock into Common Stock  Supplemental Disclosures of Noncash Operating and Financing Activities:  Conversion of Series C Preferred Stock into Common Stock  Supplemental Disclosures of Noncash Operating and Financing Activities:  Conversion of Series C Preferred Stock into Common Stock  Supplemental Disclosures of Noncash Operating and Financing Activities:  Conversion of Series C Preferred Stock into Common Stock  Supplemental Disclosures of Noncash Operating and Financing Activities:  Conversion of Series C Preferred Stock into Common Stock  Supplemental Disclosures of Noncash Oper	•	_	17 592 026	_		
Net Increase (Decrease) in Cash Cash, Including Restricted Cash, Beginning of Year  Cash, Including Restricted Cash, Beginning of Year  1,230,677  3,821,712  Cash, Including Restricted Cash, End of Year  \$7,899,690 \$1,230,677   Supplemental Disclosures of Noncash Operating and Financing Activities:  Conversion of Series C Preferred Stock into Common Stock \$8,525 \$- Conversion of Series D Preferred Stock into Common Stock \$109 \$- Creation of Right-of-Use Assets and Related Lease Liabilities \$313,312 \$166,824	Net Cash Florided by Financing Activities	_	17,362,920	_	4,997,303	
Net Increase (Decrease) in Cash Cash, Including Restricted Cash, Beginning of Year  Cash, Including Restricted Cash, Beginning of Year  1,230,677  3,821,712  Cash, Including Restricted Cash, End of Year  \$7,899,690 \$1,230,677   Supplemental Disclosures of Noncash Operating and Financing Activities:  Conversion of Series C Preferred Stock into Common Stock \$8,525 \$- Conversion of Series D Preferred Stock into Common Stock \$109 \$- Creation of Right-of-Use Assets and Related Lease Liabilities \$313,312 \$166,824	Effect of Exchange Rate Changes on Cash		(81.503)		(26.931)	
Cash, Including Restricted Cash, Beginning of Year 1,230,677 3,821,712  Cash, Including Restricted Cash, End of Year \$ 7,899,690 \$ 1,230,677  Supplemental Disclosures of Noncash Operating and Financing Activities:  Conversion of Series C Preferred Stock into Common Stock \$ 8,525 \$ —  Conversion of Series D Preferred Stock into Common Stock \$ 109 \$ —  Creation of Right-of-Use Assets and Related Lease Liabilities \$ 313,312 \$ 166,824		_		_		
Cash, Including Restricted Cash, End of Year  \$\frac{1,230,677}{\$}\$  Supplemental Disclosures of Noncash Operating and Financing Activities:  Conversion of Series C Preferred Stock into Common Stock \$\$8,525 \$\$-\$  Conversion of Series D Preferred Stock into Common Stock \$\$109 \$\$-\$  Creation of Right-of-Use Assets and Related Lease Liabilities \$\$313,312 \$\$166,824			, ,			
Supplemental Disclosures of Noncash Operating and Financing Activities:  Conversion of Series C Preferred Stock into Common Stock  Conversion of Series D Preferred Stock into Common Stock  S 8,525 \$ —  Creation of Right-of-Use Assets and Related Lease Liabilities  \$ 313,312 \$ 166,824		\$		\$		
Conversion of Series C Preferred Stock into Common Stock\$ 8,525\$ —Conversion of Series D Preferred Stock into Common Stock\$ 109\$ —Creation of Right-of-Use Assets and Related Lease Liabilities\$ 313,312\$ 166,824		Ė	, .,	-	, -,-,	
Conversion of Series D Preferred Stock into Common Stock \$ 109 \$ — Creation of Right-of-Use Assets and Related Lease Liabilities \$ 313,312 \$ 166,824	Supplemental Disclosures of Noncash Operating and Financing Activities:					
Creation of Right-of-Use Assets and Related Lease Liabilities \$ 313,312 \$ 166,824	Conversion of Series C Preferred Stock into Common Stock		8,525		_	
	Conversion of Series D Preferred Stock into Common Stock	\$	109	\$	_	
	Creation of Right-of-Use Assets and Related Lease Liabilities	\$	313,312	\$	166,824	
		\$	_	\$	490	

# 1. Organization, Business, and Liquidity

Kiora is a clinical-stage specialty pharmaceutical company developing and commercializing therapies for the treatment of ophthalmic diseases. On November 5, 2021, Kiora Pharmaceuticals, Inc. (formerly known as EyeGate Pharmaceuticals, Inc.) ("Kiora" or the "Company") filed with the Secretary of State of the State of Delaware, a Certificate of Ownership and Merger, merging its whollyowned Delaware subsidiary, Kiora Pharmaceuticals, Inc., (incorporated in October 2021) into the Company and amending the Company's certificate of incorporation to change its name to "Kiora Pharmaceuticals, Inc." effective November 8, 2021 (the "Name Change"). The Company also amended and restated its bylaws to reflect the change to the Company's name (the "Bylaws Amendment"). The Name Change and the Bylaws Amendment each became effective on November 8, 2021. The Company's common shares commenced trading on the Nasdaq Capital Market under the new ticker symbol "KPRX" and a new CUSIP number (49721T101) effective at the market open on November 8, 2021.

Our lead product is KIO-301 with an initial focus on patients with later stages of disease progression due to Retinitis Pigmentosa (any and all sub-forms). KIO-301 is a potential vision-restoring small molecule that acts as a "photoswitch" specifically designed to restore vision in patients with inherited and age-related degenerative retinal diseases. The molecule is specifically designed to restore the eyes' ability to perceive and interpret light in visually impaired patients. It selectively enters viable downstream retinal ganglion cells (no longer receiving electrical input due to degenerated rods and cones) and is intended to turn them into light sensing cells, capable of signaling the brain as to the presence or absence of light. We expect to initiate a Phase 1b clinical trial in the third quarter of 2022. On March 17, 2022, we were granted Orphan Drug Designation from the U.S. FDA for the Active Pharmaceutical Ingredient ("API") in KIO-301. KIO-301 (formerly known as B-203) was acquired through the Bayon Therapeutics, Inc. ("Bayon") transaction which closed October 21, 2021.

KIO-101 is a product that focuses on patients with Ocular Presentation of Rheumatoid Arthritis ("OPRA"). KIO-101 is a next-generation, non-steroidal, immune-modulatory and small-molecule inhibitor of Dihydroorotate Dehydrogenase ("DHODH") with what we believe to be best-in-class picomolar potency and a validated immune modulating mechanism designed to overcome the off-target side effects and safety issues associated with commercially available DHODH inhibitors. In the fourth quarter of 2021, we reported top-line safety and tolerability from a phase 1b proof-of-concept ("POC") study evaluating KIO-101 in patients with ocular surface inflammation. We expect to initiate a Phase 2 clinical trial in the second half of 2022. KIO-101 (formerly known as PP-001) was acquired through the acquisition of Panoptes Pharma Ges.m.b.H "Panoptes" in the fourth quarter of 2020.

In addition, we are developing KIO-201, for patients undergoing PRK surgery for corneal wound repair after refractive surgery. KIO-201 is a modified form of the natural polymer hyaluronic acid, designed to protect the ocular surface to permit re-epithelialization of the cornea and improve and maintain ocular surface integrity. KIO-201 has unique properties that help hydrate and protect the ocular surface.

Since its inception, Kiora has devoted substantially all of its efforts to business planning, research and development, and raising capital.

The accompanying Consolidated Financial Statements have been prepared assuming that Kiora will continue as a going concern, which contemplates the realization of assets and satisfaction of liabilities in the normal course of business. At December 31, 2021, Kiora had unrestricted Cash and Cash Equivalents of \$7.9 million, and an Accumulated Deficit of \$120.9 million. Kiora has incurred losses and negative cash flows since inception, and future losses are anticipated. Based on its cash on hand at December 31, 2021, the Company anticipates having sufficient cash to fund planned operations into July 2022, however, the acceleration or reduction of cash outflows by Company management can significantly impact the timing for the need to raise additional capital to complete development of its products. To continue development, Kiora will need to raise additional capital through equity financing, license agreements, and/or additional U.S. government grants. Although historically the Company has been successful at raising capital, most recently raising net proceeds of approximately \$9.8 million in a registered direct offering that closed on August 11, 2021, additional capital may not be available on terms favorable to Kiora, if at all. The Company does not know if any future offerings, including offerings pursuant to its shelf registration statement, will succeed. Accordingly, no assurances can be given that Company management will succeed in these endeavors. The Company's recurring losses from operations have caused management to determine there is substantial doubt about the Company's ability to continue as a going concern. The Consolidated Financial Statements do not include any adjustments to reflect the possible future effects on the recoverability and classification of assets or the amounts and classification of liabilities or any other adjustments that might be necessary should the Company be unable to continue as a going concern.

# 2. Restatement of Financial Statements

Based on management's evaluation, management and the Audit Committee, in consultation with the Company's financial and legal advisors, the Company have concluded that restatement of its previously issued financial statements as of and for the years ended December 31, 2021 and 2020 is necessary to correct certain misstatements in accounting. As a result, the Company is amending its Annual Report on Form 10-K/A, originally filed with the SEC on April 15, 2022, for each of the two years ended December 31, 2021 and 2020. Specifically, the restatement is necessary to correct misstatements related to the Company's accounting for its acquisitions including related contingent consideration, valuation of goodwill and inprocess R&D, subsequent assessment of goodwill and intangible assets for impairment, and the corresponding effects on net income (loss) and stockholders' equity. The restatement also impacts the unaudited quarterly periods for the three months ended March 31, 2021, and the three months and year to date periods ended June 30, 2021 and September 30, 2021. Refer to Note 17. See below for the adjustments related to each of the three prior acquisitions.

In connection with the Company's acquisition of Panoptes Pharma Ges.m.b.H ("Panoptes") in December 2020, shares of the Company's common stock that were held back at closing and that will be issued on the 18-month anniversary of the acquisition, subject to deduction for any indemnification claims, post-closing adjustments and other specified matters (the "Holdback Shares"), were originally accounted for as contingent consideration and recorded as a liability of \$1.353 million. Upon further evaluation, the Company determined that the Holdback Shares should not have been accounted for as contingent consideration and instead recorded as equity as the shares are issuable due to the passage of time. Additionally, upon acquisition, the Company classified an assumed loan payable within contingent consideration that should have been classified as a current liability of \$0.212 million. The Company is correcting these misstatements as of December 18, 2020, the acquisition date resulting in an increase in additional paid-in capital of \$1.500 million, an increase in goodwill of \$0.147 million, and a decrease in contingent consideration of \$1.353 million. The Company will be required to pay the former shareholders of Panoptes cash earnout payments in the event developmental milestones are achieved. Due to the effects of a re-evaluation of the probability of success and discount rate for the in-process research and development ("IPR&D") assets acquired, the Company is recording a reduction in the estimated fair value of the contingent consideration for the year ended December 31, 2021, in the amount of \$0.474 million. The fair value of the contingent consideration is re-assessed at each respective balance sheet date with a corresponding adjustment to earnings until the contingency is resolved.

In connection with the Company's acquisition of Jade Therapeutics, Inc. ("Jade") in March 2016, the Company is required to pay the former shareholders of Jade a cash earnout payment in the event any product developed by Jade prior to its acquisition, or derivative of such product, subsequently receives FDA approval. However, since a determination, which was made effective in the fourth quarter of fiscal 2020, the Company's KIO-201 product candidate is now being developed as a drug rather than a device, and the expected development time for KIO-201 has been extended. As a result of that extended timeline, the Company is recording a reduction in the estimated fair value of the contingent consideration for KIO-201 as of December 31, 2020. This reduction in estimated probability weighted fair value resulted in a change in the carrying value of the liability and correspondingly to the change in fair value of contingent consideration as of and for each of the years ended December 31, 2021 and 2020 in the amount of \$0.100 million and \$1.230 million respectively. The fair value of the contingent consideration is re-assessed at each respective balance sheet date with the corresponding adjustment to earnings until the contingency is resolved. In addition, the Company is re-establishing the fair value of IPR&D for KIO-201 in the amount of \$3.912 million by reversing the impairment originally recorded.

In connection with the Company's acquisition of Bayon Therapeutics, Inc. ("Bayon") in October 2021, the Company determined that the estimated fair value of in-process R&D initially recorded was misstated due to an error in utilizing outdated probability of success rates and discount rates. To correct the misstatement, the Company reevaluated the fair value assigned to the in-process R&D at the acquisition date and updated the probability of success as it relates to cash earnout payments in the event developmental milestones are achieved, updated the discount rate, and adjusted the expected future income. This resulted in an increase to the in-process R&D of \$0.302 million and deferred tax liability of \$0.076 million and a reduction to goodwill of \$0.607 million, and contingent consideration of \$0.381 million.

After reflecting the corrections above, the Company reperformed its impairment analysis of indefinite-lived intangible assets and goodwill. Goodwill was determined to be fully impaired and since goodwill is evaluated at the reporting unit level, this resulted in the impairment of the goodwill recently acquired in the acquisition of Bayon of \$0.407 million.

Within the restated consolidated financial statements, the Company has also corrected immaterial errors related to the classification of the change in fair value of contingent consideration and gain on disposal of a foreign entity from other income to operating income within the accompanying consolidated statement of operations and comprehensive loss for the years ended December 31, 2021 and 2020.

In summary, the Company's intangible assets including in-process R&D, goodwill, and contingent consideration from the above acquisitions have all been corrected as of the respective date of the acquisitions and then subsequently to reflect any updated information and estimates that become available in each of the subsequent periods. In addition, the Company's annual assessment of goodwill and intangible asset impairment were also updated to reflect these corrections for the years ended December 31, 2021 and 2020.

The related footnotes have also been updated for the restatements. The following tables summarize the effect of the restatement on each financial statement line items as of the dates, and for the period, indicated:

# Balance sheet as of December 31, 2020

	As of December 31, 2020					
Balance Sheet	As Previously Reported		2020 Restatement Adjustment			As Restated
Total Current Assets	\$	1,726,221		Aujustinent —	\$	1,726,221
Property and Equipment, Net		30,566		_		30,566
Restricted cash		45,000		_		45,000
Goodwill		3,484,607	\$	146,605		3,631,212
Intangible Assets and In-process R&D, Net		9,730,164		_		9,730,164
Operating Leases Assets with Right-of-Use		83,928		_		83,928
Other Assets		57,073		_		57,073
Total assets	\$	15,157,559		146,605	\$	15,304,164
Liabilities and stockholders' equity						
Total current liabilities	\$	1,772,327		212,281	\$	1,984,608
Contingent Consideration		5,342,950		(2,795,876)		2,547,074
Deferred Tax Liability		728,926		_		728,926
Paycheck Protection Program Loan		278,190		_		278,190
Non-current Operating Lease Liabilities		35,625		_		35,625
Total Non-Current Liabilities		6,385,691		(2,795,876)		3,589,815
Total liabilities		8,158,018		(2,583,595)		5,574,423
Stockholders' equity						
Preferred Stock, \$0.01 par value		41		_		41
Common Stock, \$0.01 par value		55,564		_		55,564
Additional paid-in-capital		115,283,572		1,500,030		116,783,602
Accumulated deficit	(	(108,338,834)		1,230,170	(	(107,108,664)
Accumulated Other Comprehensive Income		(802)		_		(802)
Total stockholders' equity		6,999,541		2,730,200		9,729,741
Total liabilities and stockholders' equity	\$	15,157,559	\$	146,605	\$	15,304,164

# Statement of Operations and Comprehensive Income for the year ended December 31, 2020

	For the year ended December 31, 2020				
Statement of Operations and Comprehensive Loss	As Previously Reported	As restated			
Collaboration Revenue	\$ 12,059	Adjustment	\$ 12,059		
Conduction revenue	Ψ 12,037		Ψ 12,037		
Research and Development	3,566,045	_	3,566,045		
General and Administrative	4,658,769	_	4,658,769		
Change in Fair Value of Contingent Consideration	_	\$ (1,230,170)	(1,230,170)		
Gain on Disposal of Foreign Entity	_	(113,717)	(113,717)		
Total Operating Expenses	8,224,814	(1,343,887)	6,880,927		
Operating Loss before Other Income	(8,212,755)	1,343,887	(6,868,868)		
Other Income, net:					
Gain on Disposal of Foreign Entity	113,717	(113,717)	_		
Interest Income	23,339	_	23,339		
Interest Expense	(4,186)	_	(4,186)		
Total other (expense) income	132,870	(113,717)	19,153		
Loss before Income Tax Benefit (Expense)	(8,079,885)	1,230,170	(6,849,715)		
Income Tax Benefit (Expense)	(12,055)	_	(12,055)		
Net loss	\$ (8,091,940)	\$ 1,230,170	\$ (6,861,770)		
Weighted Average Shares Outstanding - Basic and Diluted	4,576,058	15,433	4,591,491		
Basic and Diluted net loss per share	\$ (1.77)		\$ (1.49)		
Other comprehensive loss:					
Net loss	(8,091,940)	\$ 1,230,170	(6,861,770)		
Dissolution of Foreign Entity	(113,717)	_	(113,717)		
Foreign Currency Translate Adjustments	(26,550)		(26,550)		
Comprehensive loss	\$ (8,232,207)	\$ 1,230,170	\$ (7,002,037)		

# Stockholders' Equity as of December 31, 2020

	As of December 31, 2020							
Stockholders' equity	As Previously Reported				2020 Restatement Adjustment			As restated
Preferred Stock, \$0.01 par value	\$	41		_	\$	41		
Common Stock, \$0.01 par value		55,564		_		55,564		
Additional paid-in-capital		115,283,572	\$	1,500,030		116,783,602		
Accumulated deficit	(	108,338,834)		1,230,170		(107,108,664)		
Accumulated Other Comprehensive Income		(802)		_		(802)		
Total stockholders' equity	\$	6,999,541	\$	2,730,200	\$	9,729,741		

# Statement of Cash flows for the year ended December 31, 2020

	For the year ended December 31, 2020			
Statement of Cash Flows	As Previously Reported	2020 Restatement Adjustment	As restated	
Operating Activities				
Net loss	\$ (8,091,940)	\$ 1,230,170	\$ (6,861,770)	
Adjustments to Reconcile Net Loss to Net Cash Used in Operating Activities:				
Depreciation and Amortization of Intangible Assets	33,399	_	33,399	
Reduction of Right-of-Use Assets	166,822		166,822	
Stock-Based Compensation	723,856	_	723,856	
Change in Fair Value of Contingent Consideration	_	(1,230,170)	(1,230,170)	
Expiration of a Prepaid Agreement	159,848	_	159,848	
Deferred Taxes	12,055		12,055	
Changes in Operating Assets and Liabilities, Net of Effects of Business Acquired:				
Prepaid Expenses and Other Current Assets	(146,971)		(146,971)	
Refundable Tax Credit Receivable	(18,957)	_	(18,957)	
Other Assets	18,916		18,916	
Accounts Payable	136,697	_	136,697	
Lease Liabilities	(166,822)		(166,822)	
Accrued Expenses	(144,072)	_	(144,072)	
Net cash used in operating activities	(7,317,169)		(7,317,169)	
Net cash used in investing activities	(244,438)	_	(244,438)	
Net cash provided by financing activities	4,997,503	_	4,997,503	
Effects of Exchange Rate Changes on Cash	(26,931)	_	(26,931)	
Net Cash Increase or decrease	(2,591,035)		(2,591,035)	
Cash, Including Restricted Cash, Beginning of Year	3,821,712	_	3,821,712	
Cash, Including Restricted Cash, End of Year	\$ 1,230,677		\$ 1,230,677	

# Balance Sheet as of December 31, 2021

	As of December 31, 2021							
Balance Sheet	4			20 Restatement Adjustment		1 Restatement Adjustment		As Restated
Total Current Assets	\$	8,990,770	_	Aujustinent		Aujustment	\$	8,990,770
Property and Equipment, Net	Ψ	73,999		_		_	Ψ	73,999
Restricted cash		45,000		_		_		45,000
Goodwill			\$	146,605	\$	(146,605)		
Intangible Assets and In-process R&D, Net		8,695,850				2,072,314		10,768,164
Operating Leases Assets with Right-of-Use		209,411		_		_		209,411
Other Assets		42,964		_		_		42,964
Total assets	\$	18,057,994	\$	146,605	\$	1,925,709	\$	20,130,308
Liabilities and stockholders' equity							_	
Total current liabilities		1,609,608		_		_		1,609,608
Contingent Consideration		6,518,770		(2,583,595)		(886,220)		3,048,955
Deferred Tax Liability		614,436		_		187,695		802,131
Non-current Operating Lease Liabilities		90,566		_		_		90,566
Total Non-Current Liabilities		7,223,772		(2,795,876)		(698,525)		3,941,652
Total liabilities		8,833,380		(2,583,595)		(698,525)		5,551,260
Stockholders' equity								
Preferred Stock, \$0.01 par value		_		_		_		_
Common Stock, \$0.01 par value		126,640		_		_		126,640
Additional paid-in-capital		133,918,158		1,500,030		_		135,418,188
Accumulated deficit	(	(124,733,753)		1,230,170		2,624,234		(120,879,349)
Accumulated Other Comprehensive Income		(86,431)		_		_		(86,431)
Total stockholders' equity		9,224,614		2,730,200		2,624,234		14,579,048
Total liabilities and stockholders' equity	\$	18,057,994	\$	146,605	\$	1,925,709	\$	20,130,308

# Statement of Operations and Comprehensive Loss for the year ended December 31, 2021

	For the year ended December 31, 2021		
	As Previously		
Statement of Operations and Comprehensive Loss	Reported	Adjustment	As restated
Research and Development	\$ 5,350,264	_	\$ 5,350,264
General and Administrative	5,323,649	_	5,323,649
Goodwill Impairment	4,498,234	\$ (460,423)	4,037,811
Intangible Asset Impairment	1,770,314	(1,770,314)	_
Change in Fair Value of Contingent Consideration	_	(475,956)	(475,956)
Total Operating Expenses	16,942,461	(2,706,693)	14,235,768
Operating Loss before Other Income	(16,942,461)	2,706,693	(14,235,768)
Other income, net:			
Gain on Forgiveness of Loan	278,190	_	278,190
Change in Fair Value of Contingent Consideration	(29,719)	29,719	_
Interest Expense	(6,851)	_	(6,851)
Interest Income	1,141		1,141
Total other income	242,761	29,719	272,480
Loss before Income Tax Benefit (Expense)	(16,699,700)	2,736,412	(13,963,288)
Income Tax Benefit (Expense)	304,781	(112,178)	192,603
Net loss	\$ (16,394,919)	\$ 2,624,234	\$ (13,770,685)
Weighted Average Shares Outstanding - Basic and Diluted	9,240,500	403,461	9,643,961
Basic and Diluted net loss per share	\$ (1.77)	_	\$ (1.43)
·			
Other comprehensive loss:			
Net loss	(16,394,919)	\$ 2,624,234	(13,770,685)
Foreign Currency Translate Adjustments	(85,629)	_	(85,629)
Comprehensive loss	\$ (16,480,548)	\$ 2,624,234	\$ (13,856,314)

# Stockholders' Equity as of December 31, 2021

	As of December 31, 2021					
Stockholders' equity		As Previously Reported	2020 Restatement Adjustment	2021 Restatement Adjustment	As restated	
Preferred Stock, \$0.01 par value		_	_	_	_	
Common Stock, \$0.01 par value	\$	126,640	_	_	\$ 126,640	
Additional paid-in-capital		133,918,158	\$ 1,500,030	_	135,418,188	
Accumulated deficit		(124,733,753)	1,230,170	\$ 2,624,234	(120,879,349)	
Accumulated Other Comprehensive Income		(86,431)	_	_	(86,431)	
Total stockholders' equity	\$	9,224,614	\$ 2,730,200	\$ 2,624,234	\$ 14,579,048	

# Statement of Cash Flows for the year ended December 31, 2021

	For the year ended December 31, 2021		
Statement of Cash Flows	As Previously 2021 Restatement Reported Adjustment As		
Operating Activities	reported	Ta a summer	As restated
Net loss	\$ (16,394,919)	\$ 2,624,234	\$ (13,770,685)
Adjustments to Reconcile Net Loss to Net Cash Used in Operating Activities:			. ( ) , ,
Depreciation and Amortization of Intangible Assets	45,296	_	45,296
Reduction of Right-of-Use Assets	181,977	_	181,977
Stock-Based Compensation	842,475	_	842,475
Contingent Consideration	(212,281)	(293,394)	(505,675)
Deferred Taxes	(304,782)	112,179	(192,603)
Paycheck Protection Program Loan Forgiveness	(278,190)	_	(278,190)
Goodwill Impairment Loss	4,498,234	(460,423)	4,037,811
Intangible Asset Impairment Loss	1,770,314	(1,770,314)	_
Changes in Operating Assets and Liabilities, Net of Effects of Business Acquired:			
Prepaid Expenses and Other Current Assets	(156,951)		(156,951)
Refundable Tax Credit Receivable	(441,196)	_	(441,196)
Other Assets	14,111	_	14,111
Accounts Payable	(310,665)	_	(310,665)
Lease Liabilities	(181,977)	_	(181,977)
Accrued Expenses	40,882		40,882
Net cash used in operating activities	(10,887,672)	212,282	(10,675,390)
Net cash used in investing activities	(157,020)	_	(157,020)
Financing Activities			
Proceeds stock offerings	18,750,016	_	18,750,016
Stock Issuance costs	(1,004,809)	_	(1,004,809)
Exercise Warrants	50,001	_	50,001
Repayment of Loan Payable		(212,282)	(212,282)
Net cash provided by financing activities	17,795,208	(212,282)	17,582,926
Effects of Exchange Rate Changes on Cash	(81,503)	_	(81,503)
Net Cash Increase or decrease	6,669,013	_	6,669,013
Cash, Including Restricted Cash, Beginning of Year	1,230,677	_	1,230,677
Cash, Including Restricted Cash, End of Year	\$ 7,899,690		\$ 7,899,690

# 3. Summary of Significant Accounting Policies

Basis of Presentation and Principles of Consolidation

The accompanying Consolidated Financial Statements include the accounts of the Company and its subsidiaries, EyeGate Pharma S.A.S. (through its dissolution on December 30, 2020), Jade Therapeutics, Inc. ("Jade"), Kiora Pharmaceuticals GmbH ("Kiora GmbH") (formerly known as Panoptes Pharma Ges.m.b.H or "Panoptes") (effective December 18, 2020 when the Company acquired all of the capital stock of Panoptes), Bayon (effective October 21, 2021 when the Company acquired all of the capital stock of Bayon), and Kiora Pharmaceuticals Pty Ltd ("Kiora Pty") (formerly known as Bayon Therapeutics Pty Ltd), collectively referred to as "the Company". All inter-company balances and transactions have been eliminated in consolidation. These Consolidated Financial Statements have been prepared in accordance with accounting principles generally accepted in the United States ("U.S. GAAP").

#### Use of Estimates

The preparation of financial statements in conformity with U.S. GAAP requires management to make significant estimates and assumptions that affect the reported amounts of assets and liabilities, and disclosure of contingent assets and liabilities, at the date of the financial statements, and the reported amounts of expenses during the reporting periods. The Company makes significant estimates and assumptions in recording the accruals for the Company's clinical trial and research activities, establishing the useful lives of intangible assets and property and equipment, conducting impairment reviews of goodwill, IPR&D, revenue recognition, stock-based compensation, and contingent considerations payable. The Company bases its estimates on historical experience and various other assumptions that it believes to be reasonable under the circumstances. Although the Company monitors and regularly assesses these estimates, actual results could differ significantly from these estimates. The Company records changes in estimates in the period that it becomes aware of the change.

# Foreign Currency Translation

Operations of Kiora GmbH are, and prior to its dissolution on December 31, 2020, operations of EyeGate Pharma S.A.S. were, conducted in euros which represent its functional currency. Operations of Kiora Pty are conducted in Australian dollars, which represent its functional currency. Balance sheet accounts of such subsidiaries were translated into U.S. dollars at the exchange rate in effect at the balance sheet date and income statement accounts were translated to the average rate of exchange prevailing during the period. Translation adjustments resulting from this process, are included in accumulated other comprehensive loss on the Consolidated Balance Sheets

# Cash and Cash Equivalents and Restricted Cash

The Company considers all highly liquid investments purchased with a maturity of 90 days or less when acquired that are not restricted as to withdrawal, to be the equivalent of cash for the purpose of balance sheet and statement of cash flows presentation. The Company invests its cash in either U.S. government or treasury money market funds with maturities of 90 days or less. At December 31, 2021 and 2020, the Company has classified \$0.045 million as restricted cash.

# Property and Equipment

Property and equipment is stated at cost less accumulated depreciation. Depreciation is provided for on a straight-line basis over the estimated useful life of 2 to 5 years for all assets. Maintenance and repair costs are expensed as incurred. The Company reviews its property and equipment whenever events or changes in circumstances indicate that the carrying value of certain assets might not be recoverable and recognizes an impairment loss when it is probable that the estimated cash flows are less than the carrying value of the asset

# Impairment of Long-Lived Assets

The Company evaluates potential impairment of long-lived assets and long-lived assets to be disposed of and considers whether long-lived assets held for use have been impaired whenever events or changes in circumstances indicate that the related carrying amount may not be recoverable, or that the period of their recovery may have changed. Management makes significant estimates and assumptions regarding future sales, cost trends, productivity and market maturity in order to test for impairment. Management reports those long-lived assets to be disposed of and assets held for sale at the lower of carrying amount or fair value less cost to sell. Based on current facts, estimates and assumptions, management believes that no assets are impaired at December 31, 2021. There is no assurance that management's estimates and assumptions will not change in future periods.

# Research and Development Expenses

The Company expenses research and development ("R&D") expenditures as incurred. R&D expenses are comprised of costs incurred in performing R&D activities, including salaries, benefits, facilities, research-related overhead, sponsored research costs, contracted services, license fees, expenses related to generating, filing, and maintaining intellectual property and other external costs. Because the Company believes that, under its current process for developing its products, the viability of the products is essentially concurrent with the establishment of technological feasibility, no costs have been capitalized to date.

#### Goodwill

Goodwill is the excess of the acquisition cost of a business over the fair value of the identifiable net assets acquired. In 2021, this consists of the goodwill of the Company's subsidiaries Jade, Kiora GmbH, and Bayon. In 2020, this consists of the goodwill of the Company's subsidiaries Jade and Kiora GmbH. Goodwill is not amortized and is tested for impairment on an annual basis in the fourth quarter of each fiscal year and whenever events or circumstances change that would more likely than not reduce the fair value of a reporting unit below its carrying amount. The Company performed qualitative and quantitative impairment evaluations on its goodwill as of December 31, 2021. Goodwill as of December 31, 2021 was reduced to zero after taking an impairment loss of \$4.037 million. The Fair Value is determined using the income approach with a reconciliation to the Company's stock price. The impairment is reported on the consolidated statements of operations. Goodwill as of December 31, 2020 was \$3.631 million.

#### In-Process Research and Development

The Company records in-process R&D projects acquired in asset acquisitions that have not reached technological feasibility and which have no alternative future use. For in-process R&D projects acquired in business combinations, the Company capitalizes the in-process R&D project and periodically evaluates this asset for impairment until the R&D process has been completed. Once the R&D process is complete, the Company amortizes the R&D asset over its remaining useful life. At December 31, 2021 and 2020, there is \$10.599 million and \$9.536 million respectively of in-process R&D as part of intangible asset and in-process R&D on the Consolidated Balance Sheets.

# Accrued Clinical Expenses

As part of the Company's process of preparing the Consolidated Financial Statements, the Company is required to estimate its accrued expenses. This process includes reviewing open contracts and purchase orders, communicating with its applicable personnel to identify services that have been performed on its behalf and estimating the level of service performed and the associated costs incurred for the service when the Company has not yet been invoiced or otherwise notified of actual costs. The majority of the Company's service providers invoice monthly in arrears for services performed. The Company makes estimates of its accrued expenses as of each balance sheet date in the financial statements based on facts and circumstances known at the time. The Company periodically confirms the accuracy of these estimates with the service providers and makes adjustments if necessary.

# Business Segment and Geographical Information

The Company identifies operating segments as components of the enterprise for which separate discrete financial information is available for evaluation by the chief operating decision maker, or decision-making group, in making decisions on how to allocate resources and assess performance. The Company views its operations and manages its business as fully integrated and operating in one business segment (research and development), and the Company operates in three geographic segments.

# Income Taxes

The Company will record a deferred income tax asset and liability for the expected future income tax consequences of events that have been recognized in the Company's Consolidated Financial Statements and income tax returns. The Company will record a deferred income tax asset and liability based on differences between the financial statement carrying, or "book", amounts of assets and liabilities, and the tax bases of the assets and liabilities using the enacted income tax regulations in effect in the years in which the differences are expected to reverse. A valuation allowance against deferred income tax asset will be recorded if, based on the weight of available evidence, it is more likely than not that some or all of the deferred income tax assets will not be realized. As of December 31, 2021 and 2020, all of the Company's net deferred income tax assets were subject to a full valuation allowance. As of December 31, 2021 and 2020, the Company has a net deferred tax liability of \$0.802 million and \$0.729 million, respectively.

The Company recognizes the impact of an uncertain income tax position in the financial statements if it believes that the position is more likely than not to be sustained by the relevant taxing authority. As of December 31, 2021, the Company had no unrecognized uncertain income tax positions.

#### Refunds for Research and Development

Kiora, through its Kiora GmbH subsidiary, is entitled to receive certain refunds associated with its research and development expenses in Austria. These refunds are realized in the form of a cash payment in the year following the incurred research & development expenses. The Company records the refundable payment as a reduction in expense in the year in which the research and development expenses are incurred.

#### Concentration of Credit Risk and Off-Balance-Sheet Risk

Financial instruments that potentially subject the Company to significant concentrations of credit risk consist principally of cash and cash equivalents. The Company invests cash in accredited financial institutions and cash equivalents in widely held money market funds. Consequently, such funds are subject to minimal credit risk.

The Company has no significant off-balance-sheet risk such as foreign exchange contracts, option contracts, or other foreign hedging arrangements.

# Comprehensive Loss

Comprehensive loss is defined as the change in stockholders' equity during a period from transactions and other events and circumstances from non-owner sources. The foreign currency translation adjustments are the Company's only component of other comprehensive loss.

# Stock-Based Compensation

Stock-based compensation represents the cost related to stock-based awards granted to employees and others. The Company measures stock-based compensation cost to employees at grant date, based on the estimated fair value of the award, and recognizes the cost as expense on a straight-line basis over the employee requisite service period. The Company estimates the fair value of stock options using the Black-Scholes valuation model. The Company recognizes compensation expense for non-employee stock option grants at the fair value of the goods or services received or the equity instruments issued, whichever is more reliably measurable. The Company recorded compensation expense for non-employee awards with graded vesting using the accelerated expense attribution method. The Company's policy is to record forfeitures as they occur.

# Net Loss per Share - Basic and Diluted

Basic and diluted net loss per share is computed by dividing net loss available to common shareholders by the weighted-average number of common shares outstanding for the period, which, for basic net loss per share, does not include the weighted-average unvested restricted common stock that has been issued but is subject to forfeiture of 41,216 shares for year ended December 31, 2021 and 77,262 shares for the year ended December 31, 2020.

Dilutive common equivalent shares consist of stock options, warrants, and preferred stock and are calculated using the treasury stock method, which assumes the repurchase of common shares at the average market price during the period. Under the treasury stock method, options and warrants will have a dilutive effect when the average price of common stock during the period exceeds the exercise price of options or warrants. Common equivalent shares do not qualify as participating securities. In periods where the Company records a net loss including the years ended December 31, 2021 and 2020, unvested restricted common stock and potential common stock equivalents are not included in the calculation of diluted net loss per share as their effect would be anti-dilutive. All shares of Common Stock that may potentially be issued in the future are as follows:

	Year Ended D	December 31,
	2021	2020
Common Stock Warrants	6,757,180	2,726,700
Employee Stock Options	515,922	246,893
Preferred Stock	2,089	865,500
Total Shares of Common Stock Issuable	7,275,191	3,839,093

#### Related-Party Transactions

During the year ended December 31, 2021, the Company entered into certain related-party transactions, making payments for services to one vendor and six consultants, all of whom also are stockholders of the Company. These transactions generally are ones that involve a stockholder or option holder of the Company to whom the Company also makes payments during the year, typically as a consultant or a service provider. Additionally, on January 6, 2021, the Company completed a private placement of 1,531,101 shares of Common Stock and warrants to purchase up to 1,531,101 shares of Common Stock to an affiliate of Armistice Capital, LLC, with a combined purchase price per share and warrant of \$5.225. Steven J. Boyd and Keith Maher, each of whom were members of the Company's board of directors through August 3, 2021, are affiliates of Armistice Capital, LLC, and Mr. Boyd held voting and investment power over such entity. The total net proceeds from the private placement were approximately \$8.0 million. Lastly, on October 21, 2021, the Company acquired Bayon of which the Company's CEO, Brian Strem, was a Co-Founder and Managing Director. Except for the private placement and Bayon acquisition as described previous, the transactions with related parties during the year ended December 31, 2021 are not material to the accompanying Consolidated Financial Statements.

During the year ended December 31, 2020, the Company entered into certain related-party transactions, making payments for services to two vendors, seven consultants and two public universities, all of whom also are stockholders of the Company. The Company made payments related to manufacturing services to one vendor in the amount of approximately \$502,000. Except for the manufacturing services as described previous, the transactions with related parties during the year ended December 31, 2020 are not material to the accompanying Consolidated Financial Statements.

#### Fair Value of Financial Instruments

Each period we revalue our contingent consideration obligations associated with business acquisitions to their fair value. The estimate of the fair value of contingent consideration is determined by applying probability of success, discount rate, and updated timing of the payment. The outstanding payments relate to obligation from acquisitions made by the Company. Below is the list of obligations for each relevant transaction are as of December 31, 2021 as follows:

Acquisition	Milestone Achievement Condition	Contingent Consideration Payable		
Bayon				
	Successful completion of Phase 1b	\$	0.495 million	
	Successful completion of Phase 2	\$	0.990 million	
	Successful completion of Phase 3	\$	4.000 million	
	FDA approval	\$	1.650 million	
Panoptes				
	Beginning of Phase 3	\$	4.750 million	
	FDA approval	\$	4.750 million	
Jade:				
	FDA approval	\$	2.164 million	

Changes in the fair value of contingent consideration are included within "Operating Expenses" in our consolidated statements of operations and comprehensive loss. Below are the status of each transactions contingent consideration:

Bayon: As of December 31, 2021, the Company had contingent consideration at fair value of \$0.876 million as a result of the Bayon acquisition which closed on October 21, 2021.

Panoptes: The Panoptes transaction closed December 18, 2020. As of December 31, 2020, the Company recorded contingent consideration of \$2.067 million. During the year ended December 31, 2021, the Company recorded a decrease in estimated fair value of \$0.474 million. The estimated fair value of contingent consideration as of December 31, 2021 was \$1.593 million.

Jade: As of December 31, 2020, the Company had a fair value of contingent consideration of \$0.480 million. During the year ended December 31, 2021, the contingent consideration was increased by \$0.100 million for a change in fair value. As of December 31, 2021, the Company had fair value of contingent consideration of \$0.580 million.

At December 31, 2021 and 2020, the Company had no other assets or liabilities that are subject to fair value methodology and estimation in accordance with U.S. GAAP.

Recent Accounting Pronouncements

None noted.

#### 4. Fair Value

There were no assets measured at fair value on a recurring basis and there were no liabilities valued at fair value using Level 1 or 2 inputs. The following table provides information for liabilities measured at fair value on a recurring basis using Level 3 inputs:

	December 31, 2021	December 31, 2020
Contingent Consideration:		
Current	_	_
Noncurrent	3,048,955	2,547,074
Total Contingent Consideration	\$ 3,048,955	\$ 2,547,074

The Company initially values contingent consideration related to business combinations using a probability-weighted calculation of potential payment scenarios discounted at rates reflective of the risks associated with the expected future cash flows for certain milestones. Key assumptions used to estimate the fair value of contingent consideration include projected financial information, market data and the probability and timing of achieving the specific targets as discussed in Note 16. Acquisitions. After the initial valuation, the Company generally uses its best estimate to measure contingent consideration at each subsequent reporting period using the following unobservable Level 3 inputs:

	Valuation Technique	Unobservable Inputs	2021 Range	2020 Range
	Discounted cash flow	Payment discount rate	13.1 %	6 12.6 %
Bayon		Payment period	2023 - 2028	_
Panoptes		Payment period	2024 - 2028	2023 - 2025
Jade		Payment period	2026	2026
Bayon		Probability of Success for payment	12% - 72%	_
Panoptes		Probability of Success for payment	17% - 36%	20% - 45%
Jade		Probability of Success for payment	47 %	6 45 %

Significant changes in these assumptions could result in a significantly higher or lower fair value. The contingent consideration reported in the above table resulted is adjusted quarterly based upon the passage of time or the anticipated success or failure of achieving certain milestones. The changes in contingent consideration of \$0.502 million as of December 31, 2021, was primarily driven by probability of success and timing of milestone payments and was recorded as a change in fair value of contingent consideration within the consolidated statements of operation and comprehensive loss.

### 5. Property and Equipment

Property and equipment at December 31, 2021 and 2020 consists of the following:

	Estimated Useful Life (Years)	2021	2020
Laboratory Equipment	3	\$ 88,399	\$ 82,653
Office Equipment	3	3,614	3,888
Office Furniture	5	72,549	14,430
Leasehold Improvements	2	22,569	22,569
Total Property and Equipment, Gross		 187,131	123,540
Less Accumulated Depreciation		113,132	92,974
Total Property and Equipment, Net		\$ 73,999	\$ 30,566

Depreciation expense was \$20,296 and \$8,399 for the years ended December 31, 2021 and 2020, respectively.

#### 6. Accrued Expenses

Accrued expenses consist of the following:

	December 31,			31,
		2021		2020
Payroll and Benefits	\$	937,970	\$	629,465
Professional Fees		194,425		328,420
Clinical Trials		168,785		203,646
Other		28,961		127,730
Total Accrued Expenses	\$	1,330,141	\$	1,289,261

#### 7. Debt

In May 2020, the Company received loan funds (the "Loan") from the Paycheck Protection Program ("PPP") of \$0.278 million. In April 2021, the Company was notified by the Small Business Administration ("SBA") that this Loan was forgiven in full.

The Company has no additional indebtedness at December 31, 2021 and 2020.

### 8. Intangible Assets and In-Process R&D

Intangible assets at December 31, 2021 consist of the rights to trade-secrets and know-how related to the manufacturing of KIO-201. During the third quarter of 2018, the Company entered into an intellectual property license agreement with SentrX Animal Care, Inc. ("SentrX") with respect to certain rights relating to the manufacturing of KIO-201. The intangible assets were recorded at \$0.250 million, representing the upfront payment paid to SentrX. Additionally, SentrX is eligible to receive milestone payments totaling up to \$4.750 million, upon and subject to the achievement of certain specified development and commercial milestones. These future milestone payments to SentrX will increase the carrying value of the intangible assets. The Company's intangible assets are amortized on a straight-line basis over the estimated useful lives. Additionally, in-process R&D as of December 31, 2021 and December 31, 2020 consists of projects acquired from the acquisitions of Jade, Bayon and Panoptes that have not reached technological feasibility and which have no alternative future use. Once the R&D process is complete, the Company will amortize the R&D asset over its remaining useful life. The Company periodically evaluates these assets for impairment.

Intangible assets and in-process R&D at December 31, 2021 and 2020 consists of the following:

	Estimated Useful Life (Years)	2021	2020
Trade Secrets	10	\$ 250,000	\$ 250,000
Less: Accumulated Amortization		(81,250)	(56,250)
Intangible Assets, Net		168,750	193,750
In-Process R&D		10,599,414	9,536,414
Total Intangible Assets and In-Process R&D, Net		\$ 10,768,164	\$ 9,730,164

Amortization expense on intangible assets was \$25,000 for each of the years ended December 31, 2021 and 2020.

### 9. Capital Stock

On January 3, 2020, the Company completed a registered direct offering with institutional investors for 500,000 shares of Common Stock with a purchase price of \$10.00 per share. The total net proceeds to the Company, after deducting the placement agent fees and offering expenses, were approximately \$4.5 million.

On June 25, 2020, following the Company's 2020 Annual Meeting of Stockholders, the Company filed a Certificate of Amendment to its Restated Certificate of Incorporation that decreased the number of authorized shares of the Company's common stock from 120,000,000 to 50,000,000.

In connection with the Panoptes acquisition, on December 18, 2020, the Company filed a Certificate of Designation of Preferences, Rights and Limitations for up to 20,000 shares of Series D Convertible Preferred Stock with the Delaware Secretary of State. The Series D Convertible Preferred Stock has a stated value of \$1,000 per share and a conversion price of \$3.5321 per share but may not be converted until stockholder approval is obtained. The Series D Preferred Stock is only entitled to dividends in the event dividends are paid on the Company's shares of Common Stock and does not have any preferences over the Company's shares of Common Stock or any voting rights, except in limited circumstances.

On January 6, 2021, the Company completed a private placement of 1,531,101 shares of Common Stock and warrants to purchase up to 1,531,101 shares of Common Stock to an affiliate of Armistice Capital, LLC, with a combined purchase price per share and warrant of \$5.225. The total net proceeds from the private placement were approximately \$8.0 million. The warrants have an exercise price of \$5.225 per share, subject to adjustments as provided under the terms of the warrants and will be exercisable on the six-month anniversary of their issuance date. The warrants are exercisable for five years from the issuance date.

On July 27, 2021, a holder elected to convert 4,092 shares of Series C Preferred stock that were issued in a public offering on April 17, 2018 into 852,500 shares of Common Stock.

On August 11, 2021, the Company completed a registered direct offering priced at-the-market under Nasdaq Rules for 4,668,844 shares of Common Stock with a purchase price of \$2.3025 per share. The Company also completed a concurrent private placement of unregistered warrants to purchase up to an aggregate of 2,334,422 shares of Common Stock at an exercise price of \$2.24 per share that are exercisable immediately upon issuance and will expire five and one-half years following the date of issuance. In addition, the Company issued to the placement agent warrants to purchase up to 233,442 shares of Common Stock at an exercise price of \$2.8781 per share, which expire five years following the date of issuance. The total net proceeds to the Company from the offering were approximately \$9.8 million.

On September 17, 2021, holders elected to convert 39 shares of Series D Preferred stock that were issued in connection with the Panoptes acquisition into 10,911 shares of Common Stock.

#### 10. Warrants

At December 31, 2021 and 2020, the following warrants were outstanding:

	Number of Awards	Weighted Average Exercise Price	Weighted Average Remaining Term in Years
Outstanding at December 31, 2019	2,875,006	\$ 14.14	3.37
Issued	25,000	12.50	4.01
Exercised	(45,417)	4.80	2.29
Expired	(127,889)	139.28	_
Outstanding at December 31, 2020	2,726,700	\$ 8.41	2.45
Issued	4,098,965	3.39	4.68
Exercised	(10,417)	4.80	1.29
Expired	(58,068)	52.50	_
Outstanding at December 31, 2021	6,757,180	\$ 4.99	3.42

All of the warrant agreements provide for a cashless exercise in the event a registration statement covering the issuance of the shares of common stock underlying the warrants is not effective, whereby the number of shares to be issued upon exercise of such warrants will be reduced based on the exercise price and the market value of the shares at the time of exercise. The outstanding warrants expire from 2022 through 2027.

#### 11. Panoptes Holdback shares

In connection with the Company's acquisition of Panoptes Pharma Ges.m.b.H in December 2020, 1,500 shares of Series D Convertible Preferred Stock which is convertible into 424,685 shares of the Company's common stock were held back at closing. These shares will be issued in common stock, subject to post-closing adjustments and on the 18-month anniversary of the acquisition or June 2022. The shares reflect consideration for the acquisition of Panoptes even as payment was delayed until 18 months post-closing and were valued as of the acquisition date. These shares are classified as equity.

### 12. Equity Incentive Plan

In 2005, the Company approved the 2005 Equity Incentive Plan (the "2005 Plan"). The 2005 Plan provides for the granting of options, restricted stock or other stock-based awards to employees, officers, directors, consultants, and advisors. During 2010, the maximum number of shares of Common Stock that may be issued pursuant to the 2005 Plan was increased to 59,414 shares. The Board of Directors (the "Board") is responsible for administration of the 2005 Plan. The Company's Board determines the term of each option, the option exercise price, the number of shares for which each option is granted and the rate at which each option is exercisable. Incentive stock options may be granted to any officer or employee at an exercise price per share of not less than the fair value per common share on the date of the grant (not less than 110% of fair value in the case of holders of more than 10% of the Company's voting stock) and with a term not to exceed ten years from the date of the grant (five years for incentive stock options granted to holders of more than 10% of the Company's voting stock). Nonqualified stock options may be granted to any officer, employee, consultant, or director at an exercise price per share of not less than the par value per share. Following adoption of the 2014 Equity Incentive Plan (the "2014 Plan"), no further grants were made under the 2005 Plan. General terms of the 2014 Plan remain the same as that of the 2005 plan.

The Company's Board adopted the 2014 Plan and the Employee Stock Purchase Plan (the "ESPP"), and the Company's Stockholders approved the 2014 Plan and the ESPP Plan in February 2015. As of December 31, 2021, the maximum number of shares of Common Stock that may be issued pursuant to the 2014 Plan and the ESPP was 806,005 and 11,371 shares, respectively.

In January 2021, the number of shares of common stock issuable under the 2014 Plan automatically increased by 23,333 shares pursuant to the terms of the 2014 Plan. Additionally, in June 2021, the number of shares of common stock issuable under the 2014 Plan was increased by 200,000 shares, as approved by the Company's Stockholders. These additional shares are included in the total of 806,005 shares issuable under the 2014 Plan.

The following is a summary of stock option activity for the years ended December 31, 2021 and 2020:

	Number of Options	Weighted-Average Exercise Price	Weighted-Average Contractual Life (In Years)
Outstanding at December 31, 2019	174,175	\$ 27.42	6.22
Granted	93,165	6.31	
Expired	(17,114)	10.59	
Forfeited	(3,333)	7.20	
Outstanding at December 31, 2020	246,893	\$ 20.90	7.20
Exercisable at December 31, 2020	142,061	\$ 31.58	5.85
Vested and Expected to Vest at December 31, 2020	246,893	\$ 20.90	7.20
Granted	345,865	4.11	
Expired	(32,544)	25.86	
Forfeited	(44,292)	6.49	
Outstanding at December 31, 2021	515,922	\$ 10.43	8.30
Exercisable at December 31, 2021	201,653	\$ 22.00	6.37
Vested and Expected to Vest at December 31, 2021	515,922	\$ 10.43	8.30

During the years ended December 31, 2021 and 2020, the Board approved the grant of options to purchase 345,865 and 93,165 shares of its Common Stock, respectively. All option grants were pursuant to the 2014 Plan. In general, options granted under the 2014 Plan vest with respect to one-third of the underlying shares on the one-year anniversary of the grant date and the remainder ratably over a 24-month period.

For the years ended December 31, 2021 and 2020, the fair value of each option grant has been estimated on the date of grant using the Black-Scholes Option Pricing Model with the following weighted-average assumptions:

	2021	2020
Risk-Free Interest Rate	1.82 %	1.82 %
Expected Life	10.0 years	10.0 years
Expected Average Volatility	140 %	153 %
Expected Dividend Yield	0 %	0 %

Using the Black-Scholes Option Pricing Model, the estimated weighted average fair value of an option to purchase one share of common stock granted during the years ended December 31, 2021 and 2020 was \$4.91 and \$6.26, respectively.

The following is a summary of restricted stock activity for the years ended December 31, 2021 and 2020:

	Number of Shares	Weighted-Average Grant Date Fair Value	Weighted-Average Remaining Recognition Period
Non-vested Outstanding at December 31, 2019	50,187	\$ 8.64	1.49
Awarded	49,000	6.55	
Vested	(31,767)	8.69	
Non-vested Outstanding at December 31, 2020	67,420	\$ 7.10	1.66
Vested	(46,437)	7.33	
Forfeited	(5,971)	6.66	
Non-vested Outstanding at December 31, 2021	15,012	\$ 6.55	1.09

During year ended December 31, 2021, 5,971 shares of restricted stock, which had not vested, were forfeited and returned to the Company. During the years ended December 31, 2021 and 2020, the Board approved the grant of 0 and 49,000 restricted shares of Common Stock, respectively. All grants of restricted shares were pursuant to the 2014 Plan. These vest with respect to one-third of the underlying shares on the one-year anniversary of the grant date and the remainder ratably over a 24-month period.

The total stock-based compensation expense for employees and non-employees is included in the accompanying Consolidated Statements of Operations and as follows:

	Year Ended	December 31,
	2021	2020
Research and Development	\$ 246,386	\$ 197,806
General and Administrative	596,089	526,050
Total Stock-Based Compensation Expense	\$ 842,475	\$ 723,856

The fair value of options granted for the years ended December 31, 2021 and 2020 was approximately \$1.233 million and \$0.580 million, respectively. There was no restricted stock granted for the year ended December 31, 2021. As of December 31, 2021 and 2020, there was approximately \$1.001 million and \$0.780 million of total unrecognized compensation expense related to unvested stock-based compensation arrangements granted, which cost is expected to be recognized over a weighted average period of 2.27 and 1.95 years, respectively. The aggregate intrinsic value of stock options outstanding at December 31, 2021 and 2020 was \$0.

As of December 31, 2021, there were 110,874 shares of Common Stock available for grant under the 2014 Plan and 7,806 shares available under the Company's ESPP.

#### 13. Income Taxes

The components of loss before income taxes are as follows:

2021	2020
2021	2020
10,639,818)	\$ (6,766,157)
(3,323,470)	(83,558)
13,963,288)	\$ (6,849,715)
	10,639,818) (3,323,470)

The components of income tax (benefit) expense are as follows:

	Year Ended December 31,			
		2021		2020
Deferred Taxes:				
Federal	\$	(24,086)	\$	(529)
State		(168,517)		12,584
Total Deferred Taxes	\$	(192,603)	\$	12,055
Income Tax (Benefit) Expense	\$	(192,603)	\$	12,055

The difference between the effective rate reflected in the provision (benefit) for income taxes on loss before taxes and the amounts determined by applying the applicable statutory U.S. tax rate are analyzed below:

	Year Ended Dec	ember 31, 2020
United States Federal Income Tax Rate	21.00 %	21.00 %
State Taxes, Net of Federal Benefit	3.35	(1.59)
Permanent Differences	0.72	(15.00)
Goodwill Impairment	(6.07)	_
Change in Valuation Allowance	(21.33)	17.53
Research and Development Credits	1.09	1.65
Tax Rate Differential	1.00	(2.12)
State Non-Income Based Tax	0.01	0.01
Stock-Based Compensation	_	(1.32)
Gain on Dissolution of Foreign Subsidiary	_	(15.81)
Other	1.61	(4.50)
Effective Tax Rate Expense	1.38 %	(0.15)%

The Company's deferred tax assets and liabilities consist of the following:

	Year Ended	December 31,
	2021	2020
Net Deferred Tax Liability:		
Net Operating Loss Carryforwards	\$ 20,689,134	\$ 17,042,422
Research and Development Credit Carryforwards	2,853,598	2,695,773
Capitalized Research and Development	5,640,428	6,251,945
Stock-Based Compensation	835,432	781,252
Cash Versus Accrual Adjustments	128,188	223,674
Total Deferred Tax Assets	30,146,780	26,995,066
Valuation Allowance	(28,298,339)	(25,320,159)
Net Deferred Tax Asset	1,848,441	1,674,907
Depreciation and Amortization	(956)	(1,083)
In-Process Research and Development	(2,649,616)	(2,402,750)
Net Deferred Tax Liability	\$ (802,131)	\$ (728,926)

As of December 31, 2021, the Company has federal and state net operating loss carryforwards of approximately \$72.370 million and \$51.930 million, respectively, to offset future federal and state taxable income. Federal NOL carryforwards as of December 31, 2017 totaling \$46.054 million, and state NOL carryforwards as of December 31, 2021 totaling \$49.894 million will expire at various dates through 2041 and state NOL carryovers as of December 31, 2021 of \$2.037 million can be carried forward indefinitely but limited to offset 80% of taxable income. Federal NOL carryforwards generated during the years ended December 31, 2018 and forward totaling \$26.316 million will carry forward indefinitely, but their utilization will be limited to 80% of taxable income. The Company has foreign net operating loss carryforwards of \$9.405 million as of December 31, 2021, which can be carried forward indefinitely. As of December 31, 2021, the Company also has federal and state research and development tax credit carryforwards of approximately \$2.456 million and \$0.503 million, respectively, to offset future income taxes, which expire at various times through 2041. The federal and state net operating loss and research tax credit carryforwards may be subject to the limitations provided in the Internal Revenue Code ("IRC") Sections 382 and 383. Approximately \$0.639 million of the federal net operating loss attributable to Jade is subject to a Section 382 limitation. Jade's carryover of its research and development credits will be subject to the Section 383 limitation.

On March 27, 2020, the Coronavirus Aid, Relief and Economic Security Act (the "CARES" Act) was enacted. The CARES Act included several income tax provisions including NOL carryback provisions and other tax benefits. The Company does not expect that the CARES Act will have a material impact on its income tax provision.

The Company files United States federal income tax returns and income tax returns in the Commonwealth of Massachusetts, California, North Carolina and Utah, as well as foreign tax returns for its subsidiaries in Austria and Australia. The Company filed all

foreign tax returns for its former French subsidiary EyeGate Pharma S.A.S., which was dissolved December 31, 2020. The Company is not under examination by any jurisdiction for any tax year.

The Company has recorded a valuation allowance against its United States deferred tax assets in each of the years ended December 31, 2021, and 2020 because the Company's management believes that it is more likely than not that these assets will not be realized. The valuation allowance increased (decreased) by approximately \$2.978 million and \$(0.958) million during the years ended December 31, 2021 and 2020, respectively, primarily as a result of the increase in net operating losses and credits, adjustments for accrual to cash basis items, and capitalized research and development expenses.

As of December 31, 2021 and 2020, the Company had no unrecognized tax benefits or related interest and penalties accrued. The Company will recognize interest and penalties related to income taxes in income tax expense. The Company has not, as yet, conducted a study of R&D credit carryforwards, which are fully reserved for. This study may result in an adjustment to the Company's R&D credit carryforwards and related valuation allowance, however, until a study is completed and any adjustment is known, no amounts are being presented as an uncertain tax position.

The net operating loss and tax credit carryforwards are subject to review by the Internal Revenue Service in accordance with the provisions of Section 382 of the Internal Revenue Code. Under this Internal Revenue Code section, substantial changes in the Company's ownership may limit the amount of net operating loss carryforwards that could be utilized annually in the future to offset the Company's taxable income. Specifically, this limitation may arise in the event of a cumulative change in ownership of the Company of more than 50% within a three-year period. Any such annual limitation may significantly reduce the utilization of the Company's net operating loss carryforwards before they expire. The closing of the Company's initial public offering, alone or together with transactions that have occurred or that may occur in the future, may trigger an ownership change pursuant to Section 382, which could limit the amount of research and development tax credit and net operating loss carryforwards that could be utilized annually in the future to offset the Company's taxable income, if any. Any such limitation as the result of the Company's additional sales of common stock by the Company could have a material adverse effect on the Company's results of operations in future years.

#### 14. Commitments and Contingencies

Leases

The Company is a party to three real property operating leases for the rental of office or lab space. The Company has office space in Waltham, Massachusetts of up to 4,516 square feet with a term through March 31, 2022. The Company also has office and laboratory space of approximately 3,540 square feet in Salt Lake City, Utah with a term through November 30, 2023, which is now used for its corporate headquarters. The Company has office space in Vienna, Austria of approximately 1,555 square feet with a term through October 31, 2023 as a result of the Panoptes acquisition effective December 18, 2020.

Additional right-of-use assets and lease liabilities were recorded upon the new lease agreements or extensions that were effective as of December 31, 2021.

Operating lease assets and liabilities are recognized at the lease commencement date at the present value of lease payments to be paid. Operating lease assets represent the Company's right to use an underlying asset and are based upon the operating lease liabilities adjusted for prepayments or accrued lease payments. To determine the present value of lease payments to be paid, the Company estimated incremental secured borrowing rates corresponding to the maturities of the leases. The Company estimated a rate of 10% based on prevailing financial market conditions, comparable company and credit analysis, and management judgment. The Company recognizes expense for its leases on a straight-line basis over the lease term. Operating lease expense, consisting of the reduction of the right-of-use asset and the imputed interest on the lease liability, totaled \$0.215 million and \$0.174 million for the years ended December 31, 2021 and 2020, respectively.

Maturities of lease liabilities were as follows as of December 31, 2021:

	Operating Leases	
2022	\$ 133,33	9
2023	95,08	6
Less: Imputed Interest	(19,01-	4)
Lease Liabilities	\$ 209,41	1

### License Agreements

The Company is a party to seven license agreements as described below. These license agreements require the Company to pay or receive royalties or fees to or from the licensor based on revenue or milestones related to the licensed technology.

On July 2, 2013, the Company (through its subsidiary, Kiora Pharmaceuticals GmbH) entered into a patent and know-how assignment agreement with 4SC Discovery GmbH ("4SC") transferring to it all patent rights and know-how to the compound KIO-101. The Company is responsible for paying royalties of 3.25% on net sales of KIO-101.

On July 2, 2013, the Company (through its subsidiary, Kiora Pharmaceuticals, GmbH) entered into an out-license agreement with 4SC granting 4SC the exclusive worldwide right to commercialize the compound KIO-101 for rheumatoid arthritis and inflammatory bowel disease, including Crohn's Disease and Ulcerative Colitis. The Company is eligible to receive milestone payments totaling up to 155 million euros, upon and subject to the achievement of certain specified developmental and commercial milestones. We have not received any milestones from 4SC. In addition, the Company is eligible to receive royalties of 3.25% on net sales of KIO-101.

On September 12, 2013, the Company (through its subsidiary, Jade Therapeutics, Inc.) entered into an agreement with Lineage Cell Therapeutics, Inc. ("Lineage"), formerly known as BioTime, Inc. granting to the Company the exclusive worldwide right to commercialize cross-linked thiolated carboxymethyl hyaluronic acid ("modified HA") for ophthalmic treatments in humans. The agreement requires the Company to pay an annual fee of \$30,000 and a royalty of 6% on net sales of KIO-201 to Lineage based on revenue relating to any product incorporating the modified HA technology. The agreement expires when patent protection for the modified HA technology lapses in August 2027.

On November 17, 2014, we (through our subsidiary Kiora Pharmaceuticals GmbH) entered into an intellectual property and know-how licensing agreement with Laboratoires Leurquin Mediolanum S.A.S. ("Mediolanum") for the commercialization of KIO-101 (the "Mediolanum agreement") in specific territories. Under the Mediolanum agreement, we out-licensed rights to commercialize KIO-101 for uveitis, dry eye and viral conjunctivitis in Italy, and France. This Agreement was amended on December 10, 2015 to also include Belgium and The Netherlands. Under the Mediolanum Agreement, Mediolanum is obligated to pay up to approximately \$20.0 million EUROs in development and commercial milestones and a 7% royalty on net sales of KIO-101 in the territories through the longer of the expiry of the valid patents covering KIO-101 or 10 years from the first commercial sale. The royalty is reduced to 5% after patent expiry.

On September 26, 2018, the Company entered into an intellectual property licensing agreement (the "SentrX Agreement") with SentrX, a veterinary medical device company that develops and manufactures veterinary wound care products. Under the SentrX Agreement, the Company in-licensed the rights to trade secrets and know-how related to the manufacturing of KIO-201. The SentrX Agreement enables the Company to pursue a different vendor with a larger capacity for manufacturing and an FDA-inspected facility for commercialization of a product for human use. Under the SentrX Agreement, SentrX is eligible to receive milestone payments totaling up to \$4.75 million, upon and subject to the achievement of certain specified developmental and commercial milestones. The term of the agreement is until the Product is no longer in the commercial marketplace.

On May 1, 2020, the Company (through its subsidiary, Kiora Pharmaceuticals Pty Ltd) entered into an agreement with the University of California ("UC") granting to the Company the exclusive rights to its pipeline of photoswitch molecules. The agreement requires the Company to pay an annual fee to UC of \$5,000, as well as payments to UC upon the achievement of certain development milestone and royalties based on KIO-301 revenue. The Company is obligated to pay royalties on net sales of two percent (2%) of the first \$250 million of net sales, one and a quarter percent (1.25%) of net sales between \$250 million and \$500 million, and one half of one percent (0.5%) of net sales over \$500 million. The agreement expires on the date of the last-to-expire patent included in the licensed patent portfolio which is January 2030.

On May 1, 2020, the Company (through its subsidiary, Kiora Pharmaceuticals Pty Ltd) entered into an agreement with Photoswitch Therapeutics, Inc. ("Photoswitch") granting to the Company access to certain patent applications and IP rights with last-to-expire patent terms of January 2030. The agreement calls for payments to Photoswitch upon the achievement of certain development and upon first commercial sale of the product.

### COVID-19

The continued spread of the COVID-19 pandemic could adversely impact the Company's clinical studies. In addition, COVID-19 has resulted in significant governmental measures being implemented to control the spread of the virus, including quarantines, travel restrictions, and business shutdowns. COVID-19 has also caused volatility in the global financial markets and threatened a slowdown in the global economy, which could negatively affect the Company's ability to raise additional capital on attractive terms or at all. The extent to which COVID-19 may impact the Company's business will depend on future developments, which are highly uncertain and cannot be predicted with confidence, such as the duration of the outbreak, the emergence of new variants, and the effectiveness of actions to contain and treat COVID-19. The Company cannot presently predict the scope and severity of any potential disruptions to its business, including to ongoing and planned clinical studies. Any such shutdowns or other business interruptions could result in material and negative effects to the Company's ability to conduct its business in the manner and on the timelines presently planned, which could have a material adverse impact on its business, results of operation, and financial condition. As of the date of this report, there have been no material adverse effects to the Company's ongoing business operations from COVID-19.

### 15. Employee Benefit Plans

The Company has an employee benefit plan for its United States-based employees under Section 401(k) of the Internal Revenue Code. The Plan allows all eligible employees to make contributions up to a specified percentage of their compensation. Under the Plan, the Company may, but is not obligated to, match a portion of the employee contribution up to a defined maximum. The Company made no matching contribution for the year ended December 31, 2021.

As a result of the 401(k) plan compliance review for the year ended December 31, 2020, the Company contributed \$25,905 to eligible participants during the third quarter of 2021. As of December 31, 2021, the Company has accrued an additional estimate of \$20,334 for contributions likely due as a result of the 401(k) plan compliance review to be performed for the year ended December 31, 2021.

#### 16. Acquisitions

Bayon Therapeutics, Inc. Acquisition

Effective October 21, 2021, the Company acquired all of the capital stock of Bayon, a privately held ophthalmic specialty pharmaceutical company focused on developing light sensitive small molecules. With the Bayon acquisition, Bayon became a whollyowned subsidiary of Kiora. The assets acquired and liabilities assumed have been recorded at fair value on the date of the acquisition. The excess of the purchase price over the fair value of the net assets acquired is recorded as goodwill, which is not expected to be deductible for tax purposes.

Under the terms of the Bayon acquisition agreement, in consideration for 100% of the outstanding equity interests in Bayon, the Company paid cash in the amount of \$0.097 million to certain sellers and creditors and issued 33,798 shares of Kiora common stock. The former stockholders of Bayon are also eligible to receive up to \$7.135 million in additional cash or stock payments based on clinical trial and FDA approval milestones for Bayon's product candidates, as set forth in the Purchase Agreement. If milestone payments are exercised for shares, shares will be issued at a price of \$2.01 per share for the Phase 1b milestones. The remaining milestones will be calculated at a \$3.30 per share. The cash or stock earn-out payments were recorded as contingent consideration and fair valued at \$1.008 million at the acquisition date.

The fair value of the shares issued in the Bayon acquisition was approximately \$0.068 million based on the average closing price of the Company's Common Stock for five trading days immediately preceding the closing date, or \$2.01 per share.

The following table summarizes the preliminary purchase price allocation and the estimated fair value of the net assets acquired and liabilities assumed in the Bayon acquisition at the date of acquisition.

	Bayon
Current Assets (1)	\$ 5,290
In-Process R&D	1,063,000
Goodwill	406,599
Accounts Payable	(36,525)
Deferred Tax Liability	(265,808)
Total Consideration	\$ 1,172,556

(1) Current Assets include cash and receivables of \$3,910 and \$1,380, respectively.

	Common Shares	Price per Share(a)	Amount
Contingent consideration at fair value	_	_	\$ 1,007,556
Cash Consideration	_	_	97,066
Kiora Common Stock	33,798	\$ 2.01	67,934
Total Fair Value of Consideration			\$ 1,172,556

Net loss in the Consolidated Statement of Operations for the twelve months ended December 31, 2021 includes net losses of Bayon of \$0.128 million from the date of acquisition. The acquired intangible assets, which consist solely of in-process research and development, will not be amortized until the underlying development programs are completed. Upon obtaining regulatory approval, the intangible assets are then accounted for as finite-lived intangible assets and amortized on a straight-line basis over its estimated useful life.

The Company recognized approximately \$0.090 million of acquisition-related costs for the Bayon acquisition that were expensed in the year ended December 31, 2021 as a component of general and administrative expense.

Pro forma disclosure for Bayon acquisition

The following table includes the pro forma results for Bayon the year ended December 31, 2021 of the combined companies as though the Bayon Acquisition had been completed as of January 1, 2020.

	Year Ended December 31, 2021 (unaudited)	Year Ended December 31, 2020 (unaudited)		
Operating Expenses	\$ 14,257,347	\$ 7,082,768		
Net Loss	\$ (13.792.265)	\$ (6.873.698)		

The unaudited pro forma financial information may not necessarily reflect the Company's future results of operations or what the results of operations would have been had the Company owned and operated Bayon as of the beginning of the period presented.

Panoptes Pharma Ges.m.b.H. Acquisition

Effective December 18, 2020, the Company acquired all of the capital stock of Panoptes Pharma Ges.m.b.H. ("Panoptes"), a privately held clinical stage biotech company focused on developing a novel proprietary small molecule for the treatment of severe eye diseases with a high unmet medical need, as well as for conditions outside the ocular space. With the Panoptes acquisition, Panoptes became a wholly-owned subsidiary of Kiora. The assets acquired and liabilities assumed have been recorded at fair value on the date of the acquisition. The excess of the purchase price over the fair value of the net assets acquired is recorded as goodwill, which is not expected to be deductible for tax purposes.

Under the terms of the Panoptes acquisition agreement, in consideration for 100% of the outstanding equity interests in Panoptes, the Company paid cash in the amount of \$0.445 million to certain founders and creditors, issued 884,222 shares of Kiora common stock, and issued 45.893 shares (convertible into 13,000 shares of common stock) of Kiora Series D Convertible Preferred Stock at closing. Additionally, holdback shares in the amount of 1,500 shares of Series D Convertible Preferred Stock (convertible into 424,685 shares of common stock) will be issued after a period of 18 months from closing, subject to post-closing adjustments or indemnification obligations, and are recorded as equity at the acquisition date. A cash payment due to a creditor in December 2021 has been recorded at a fair value of \$0.212 million.

The Panoptes acquisition also includes milestone payments in cash or stock upon (1) the enrollment and randomization of a first patient into the first FDA Phase III pivotal study of a Panoptes product for \$4.750 million and (2) the FDA approval of the first New Drug Application of a Panoptes product for \$4.750 million. If milestones are satisfied in shares, the shares will be issued at a price of not less than \$2.4725 per share or more than \$4.5917 per share. The cash or stock milestone payments were recorded as contingent consideration and fair valued at \$2.280 million at the acquisition date.

The fair value of the shares issued in the Panoptes acquisition was approximately \$3.169 million and the fair value of the holdback shares was approximately \$1.500 million based on the 30-day volume weighted average price of the Company's Common Stock as reported by Bloomberg on the closing date of the acquisition, or \$3.5321 per share.

The following table summarizes the purchase price allocation and the estimated fair value of the net assets acquired and liabilities assumed in the Panoptes acquisition at the date of acquisition.

<b>Panoptes</b>
\$ 410,863
5,624,100
2,105,316
2,042
(87,777)
(351,507)
(312,852)
\$ 7,390,185

<sup>(1)</sup> Current Assets include cash, receivables, and prepaid expenses of \$333,860, \$73,368, and \$3,635, respectively.

	Common Shares	Price	e per Share <sup>(a)</sup>	Amount
Contingent consideration at fair value	_		_	\$ 2,279,525
Cash Consideration	_		_	441,552
Holdback shares	424,685	\$	3.5321	1,500,030
Kiora Common Stock	897,222	\$	3.5321	3,169,078
Total Fair Value of Consideration				\$ 7,390,185

Net loss in the Consolidated Statement of Operations for the twelve months ended December 31, 2020 includes net losses of Panoptes of \$0.034 million from the date of acquisition. The Company's intangible assets, which consist solely of in-process research and development, will not be amortized until the underlying development programs are completed. Upon obtaining regulatory approval, the intangible assets are then accounted for as finite-lived intangible assets and amortized on a straight-line basis over its estimated useful life.

The Company recognized approximately \$0.050 million and \$0.414 million of acquisition-related costs for the Panoptes acquisition that were expensed in the years ended December 31, 2021 and 2020, respectively, as a component of general and administrative expense.

Pro forma disclosure for Panoptes acquisition

The following table includes the pro forma results for Panoptes the year ended December 31, 2020 of the combined companies as though the Panoptes Acquisition had been completed as of the beginning of the period presented.

	Year Ended December 31, 202( (unaudited)	)
Revenues	\$ 558,063	Ī
Operating Expenses	\$ 8,498,798	
Net Loss	\$ (7,942,031)	)

The unaudited pro forma financial information may not necessarily reflect the Company's future results of operations or what the results of operations would have been had the Company owned and operated Panoptes as of the beginning of the period presented.

### 17. Quarterly Financial Information (Unaudited)

The following tables contain unaudited condensed consolidated quarterly financial information for the quarterly periods ended March 31, June 30, and September 30, 2021, that has been updated to reflect the restatement and revision of the Company's consolidated financial statements as described in Note 2—Restatement of Financial Statements. The restatement and revision had an impact on net cash flows from financing activities. The Company has not amended its previously filed Quarterly Reports on Form 10-Q for the Affected Periods. The financial information that has been previously filed or otherwise reported for the Affected Periods is superseded by the information in this Annual Report, and the consolidated financial statements and related financial information for the Affected Period contained in such previously filed reports should no longer be relied upon.

## Balance Sheet as of March 31, 2021

	As of March 31, 2021						
Balance Sheet	_	As Previously Reported	2020 restatements		2021 restatements		As Restated
Total Current Assets	\$	6,991,086	- restatements	-	—	\$	6,991,086
Property and Equipment, Net		84,264	_		_		84,264
Restricted Cash		45,000	_		_		45,000
Goodwill		3,484,607	\$ 146,605		_		3,631,212
Intangible Assets and In-process R&D, Net		9,723,914	_		_		9,723,914
Operating Leases Assets with Right-of-Use		242,730	_		_		242,730
Other Assets		49,001	_		_		49,001
Total assets	\$	20,620,602	\$ 146,605			\$	20,767,207
Liabilities and stockholders' equity							
Total current liabilities	\$	1,425,598	212,281			\$	1,637,879
Contingent Consideration		5,342,950	(2,795,876)	\$	(570,203)		1,976,871
Deferred Tax Liability		728,926					728,926
Paycheck Protection Program Loan		278,190	_		_		278,190
Non-current Operating Lease Liabilities		159,938	_				159,938
Total liabilities		7,935,602	(2,583,595)		(570,203)		4,781,804
Stockholders' equity							
Preferred Stock, \$0.01 par value		41	_		_		41
Common Stock, \$0.01 par value		70,979	_		_		70,979
Additional paid-in-capital		123,523,964	1,500,030		_		125,023,994
Accumulated deficit	(	(110,919,655)	1,230,170		570,203		(109,119,282)
Accumulated Other Comprehensive Income		9,671	_		_		9,671
Total stockholders' equity		12,685,000	2,730,200		570,203		15,985,403
Total liabilities and stockholders' equity	\$	20,620,602	\$ 146,605		_	\$	20,767,207

# Statement of Operations and Comprehensive Loss for the 3 months ended March 31, 2021

	For the 3 months ended March 31, 2021				
Statement of Operations and Comprehensive Loss	As Previously Reported	2021 restatements	As restated		
Research and Development	\$ 1,280,242	_	\$ 1,280,242		
General and Administrative	1,300,143	_	1,300,143		
Change in Fair Value of Contingent Consideration	_	\$ (570,203)	(570,203)		
Total Operating Expenses	2,580,385	(570,203)	2,010,182		
Operating Loss before Other Income	(2,580,385)	570,203	(2,010,182)		
Interest Income	250	_	250		
Interest Expense	(686)	_	(686)		
Total other (expense) income	(436)		(436)		
Loss before Income Tax Benefit (Expense)	(2,580,821)	570,203	(2,010,618)		
Income Tax Benefit (Expense)	_	_	_		
Net loss	\$ (2,580,821)	\$ 570,203	\$ (2,010,618)		
Weighted Average Shares Outstanding - Basic and Diluted	6,954,438	403,461	7,357,899		
Basic and Diluted net loss	\$ (0.37)		\$ (0.27)		
Other comprehensive loss:					
Net Loss	\$ (2,580,821)	\$ 570,203	\$ (2,010,618)		
Foreign Currency Translation Adjustments	10,473	_	10,473		
Comprehensive Loss	\$ (2,570,348)	\$ 570,203	\$ (2,000,145)		

# Stockholders' Equity as of March 31, 2021

	As of March 31, 2021				
Stockholders' equity	As Previously Reported	2020 restatements	2021 restatements	As restated	
Preferred Stock, \$0.01 par value	\$ 41	_	_	\$ 41	
Common Stock, \$0.01 par value	70,979	_	_	70,979	
Additional paid-in-capital	123,523,964	\$ 1,500,030	_	125,023,994	
Accumulated deficit	(110,919,655)	1,230,170	\$ 570,203	(109,119,282)	
Accumulated Other Comprehensive Income	9,671	_	_	9,671	
Total stockholders' equity	\$ 12,685,000	\$ 2,730,200	\$ 570,203	\$ 15,985,403	

## Statement of Cash Flows for the 3 months ended March 31, 2021

	As of March 31, 2021			
Statement of Cash Flows	As Previously Reported	2021 Restatement Adjustment	As restated	
Operating Activities				
Net loss	\$ (2,580,821)	\$ 570,203	\$ (2,010,618)	
Adjustments to Reconcile Net Loss to Net Cash Used in Operating Activities:				
Depreciation and Amortization of Intangible Assets	10,599	_	10,599	
Reduction of Right-of-Use Assets	39,490	_	39,490	
Stock-Based Compensation	216,945	_	216,945	
Change in Fair Value of Contingent Consideration	_	(570,203)	(570,203)	
Deferred Taxes	_	_	_	
Paycheck Protection Program Loan Forgiveness	_	_	_	
Goodwill Impairment Loss	_	_	_	
Intangible Asset Impairment Loss	_	_	_	
Changes in Operating Assets and Liabilities, Net of Effects of Business Acquired:	_	_		
Prepaid Expenses and Other Current Assets	216,078	_	216,078	
Refundable Tax Credit Receivable	(59,706)	_	(59,706)	
Other Assets	8,073	_	8,073	
Accounts Payable	22,583	_	22,583	
Lease Liabilities	(39,490)	_	(39,490)	
Accrued Expenses	(403,802)		(403,802)	
Net cash used in operating activities	(2,570,051)		(2,570,051)	
Net cash used in investing activities	(58,119)	_	(58,119)	
Financing Activities				
Proceeds from stock offerings	7,988,861	_	7,988,861	
Stock issuance costs	_	_	_	
Exercise warrants	50,001	_	50,001	
Repayment of Loan Payable	_	_	_	
Net cash provided by financing activities	8,038,862		8,038,862	
Effects of Exchange Rate Changes on Cash	14,123	_	14,123	
Net Cash Increase or decrease	5,424,815		5,424,815	
Cash, Including Restricted Cash, Beginning of Year	1,230,677		1,230,677	
Cash, Including Restricted Cash, End of Year	\$ 6,655,492		\$ 6,655,492	

## Balance Sheet as of June 30, 2021

	As of June 30, 2021							
	As Previously			2020	_	021		
Balance Sheet	_	Reported	rest	atements	resta	tements	_	As Restated
Total Current Assets	\$	4,415,173		_		_	\$	4,415,173
Property and Equipment, Net		83,682		_		_		83,682
Restricted cash		45,000		_		_		45,000
Goodwill		3,484,607	\$	146,605		_		3,631,212
Intangible Assets and In-process R&D, Net		9,717,664		_		_		9,717,664
Operating Leases Assets with Right-of-Use		308,013		_				308,013
Other Assets		45,921		_				45,921
Total assets	\$	18,100,060	\$	146,605			\$	18,246,665
Liabilities and stockholders' equity								
Total current liabilities	\$	1,436,440		212,281			\$	1,648,721
Contingent Consideration		5,342,950	(2,	795,876)	\$ (49	6,486)		2,050,588
Deferred Tax Liability		728,926		_				728,926
Non-current Operating Lease Liabilities		137,957		_				137,957
Total liabilities		7,646,273	(2,	583,595)	(49	6,486)		4,566,192
Stockholders' equity								
Preferred Stock, \$0.01 par value		41		_		_		41
Common Stock, \$0.01 par value		70,979		_		_		70,979
Additional paid-in-capital		123,786,856	1,	500,030				125,286,886
Accumulated deficit	(	113,388,953)	1,	230,170	49	6,486		(111,662,297)
Accumulated Other Comprehensive Income		(15,136)		_				(15,136)
Total stockholders' equity		10,453,787	2,	730,200	49	6,486		13,680,473
Total liabilities and stockholders' equity	\$	18,100,060	\$	146,605			\$	18,246,665

## Statement of Operations and Comprehensive Loss for the 3 months ended June 30, 2021

	For the 3 months ended June 30, 2021				
	As Previously	2021	,		
Statement of Operations and Comprehensive Loss	Reported	Restatement	As restated		
Research and Development	\$ 1,439,922	_	\$ 1,439,922		
General and Administrative	1,305,865	_	1,305,865		
Change in Fair Value of Contingent Consideration Expense		\$ 73,717	73,717		
Total Operating Expenses	2,745,787	73,717	2,819,504		
Operating Loss before Other Income	(2,745,787)	(73,717	(2,819,504)		
Other (expense) income:		'			
Gain on Forgiveness of Loan	278,190	_	278,190		
Interest Income	332		332		
Interest Expense	(2,033)	_	(2,033)		
Total other (expense) income	276,489	'-	276,489		
Loss before Income Tax Benefit (Expense)	(2,469,298)	(73,717	(2,543,015)		
Income Tax Benefit (Expense)	_		_		
Net Loss	\$ (2,469,298)	\$ (73,717	\$ (2,543,015)		
Weighted Average Shares Outstanding - Basic and Diluted	7,062,750	403,461	7,466,211		
Basic and Diluted net loss	\$ (0.35)		\$ (0.34)		
Other comprehensive loss:					
Net Loss	\$ (2,469,298)	\$ (73,317	) \$ (2,543,015)		
Foreign Currency Translation Adjustments	(24,807)	ψ (75,517 —	(24,807)		
Comprehensive Loss	\$ (2,494,105)	\$ (73,317			

# Statement of Operations and Comprehensive Loss for the 6 months ended June 30, 2021

	For the 6	For the 6 months ended June 30, 2021			
Statement of Operations and Comprehensive Loss	As Previously Reported	2021 restatements	As restated		
Research and Development	\$ 2,720,164	_	\$ 2,720,164		
General and Administrative	2,606,008	_	2,606,008		
Change in Fair Value of Contingent Consideration		\$ (496,486)	(496,486)		
Total Operating Expenses	5,326,172	(496,486)	4,829,686		
Operating Loss before Other Income	(5,326,172)	496,486	(4,829,686)		
Other (expense) income:					
Gain on Forgiveness of Loan	278,190	_	278,190		
Interest Income	582	_	582		
Interest Expense	(2,719)	_	(2,719)		
Total other (expense) income	276,053		276,053		
Loss before Income Tax Benefit (Expense)	(5,050,119)	496,486	(4,553,633)		
Income Tax Benefit (Expense)	_	_	_		
Net Loss	\$ (5,050,119)	\$ 496,486	\$ (4,553,633)		
Weighted Average Shares Outstanding - Basic and Diluted	7,005,902	403,461	7,409,363		
Basic and Diluted net loss	\$ (0.72)		\$ (0.61)		
Other comprehensive loss:					
Net Loss	\$ (5,050,119)	\$ 496,486	\$ (4,553,633)		
Foreign Currency Translation Adjustments	(14,334)		(14,334)		
Comprehensive Loss	\$ (5,064,453)	\$ 496,486	\$ (4,567,967)		

# Stockholders' Equity as of June 30, 2021

	As of June 30, 2021				
	As Previously	2020	2021		
Stockholders' equity	Reported	restatements	restatements	As restated	
Preferred Stock, \$0.01 par value	\$ 41	_	_	\$ 41	
Common Stock, \$0.01 par value	70,979	_	_	70,979	
Additional paid-in-capital	123,786,856	\$ 1,500,030	_	125,286,886	
Accumulated deficit	(113,388,953)	1,230,170	\$ 496,486	(111,662,297)	
Accumulated Other Comprehensive Income	(15,136)			(15,136)	
Total stockholders' equity	\$ 10,453,787	\$ 2,730,200	\$ 496,486	\$ 13,680,473	

# Statement of Cash Flows for the 6 months ended June 30, 2021

	As of June 30, 2021		
Statement of Cash Flows	As Previously Reported	2021 Restatement Adjustment	As restated
Operating Activities			
Net loss	\$ (5,050,119)	\$ 496,486	\$ (4,553,633)
Adjustments to Reconcile Net Loss to Net Cash Used in Operating Activities:			
Depreciation and Amortization of Intangible Assets	23,203	_	23,203
Reduction of Right-of-Use Assets	86,387	_	86,387
Stock-Based Compensation	479,837	_	479,837
Change in Fair Value of Contingent Consideration	_	(496,486)	(496,486)
Deferred Taxes	_	_	
Paycheck Protection Program Loan Forgiveness		(278,190)	(278,190)
Goodwill Impairment Loss	_	_	_
Intangible Asset Impairment Loss	_	_	_
Changes in Operating Assets and Liabilities, Net of Effects of Business Acquired:	_	_	
Prepaid Expenses and Other Current Assets	8,786	_	8,786
Refundable Tax Credit Receivable	(222,645)	_	(222,645)
Other Assets	11,153	_	11,153
Accounts Payable	(142,444)	_	(142,444)
Lease Liabilities	(86,387)	_	(86,387)
Accrued Expenses	(315,196)		(315,196)
Net cash used in operating activities	(5,207,425)	(278,190)	(5,485,615)
Net cash used in investing activities	(63,865)	_	(63,865)
Financing Activities			
Proceeds from stock offerings	7,988,861	_	7,988,861
Stock Issuance Costs	_		_
PPP Loan Forgiveness	(278,190)	278,190	
Exercise of Warrants	50,001	_	50,001
Repayment of Loan Payable	_	_	_
Net cash provided by financing activities	7,760,672	278,190	8,038,862
Effects of Exchange Rate Changes on Cash	(11,835)	_	(11,835)
Net Cash Increase or decrease	2,477,547	_	2,477,547
Cash, Including Restricted Cash, Beginning of Year	1,230,677		1,230,677
Cash, Including Restricted Cash, End of Year	\$ 3,708,224	\$	\$ 3,708,224

# Balance Sheet as of September 30, 2021

	As of September 30, 2021							
	1	As Previously		2020	_	021		
Balance Sheet	_	Reported	res	tatements	Resta	tement	_	As Restated
Total Current Assets	\$	11,870,019		_		_	\$	11,870,019
Property and Equipment, Net		78,833		_		_		78,833
Restricted cash		45,000		_		_		45,000
Goodwill		3,484,607	\$	146,605		_		3,631,212
Intangible Assets and In-process R&D, Net		9,711,414		_		_		9,711,414
Operating Leases Assets with Right-of-Use		259,217		_		_		259,217
Other Assets		44,249		_		_		44,249
Total assets	\$	25,493,339	\$	146,605			\$	25,639,944
Liabilities and stockholders' equity						,		
Total current liabilities	\$	1,958,942		212,281		_	\$	2,171,223
Contingent Consideration		5,342,950	(2	,795,876)	\$ (42)	3,480)		2,118,594
Deferred Tax Liability		728,926		_		_		728,926
Non-current Operating Lease Liabilities		114,475						114,475
Total liabilities		8,145,293	(2	,583,595)	(42	3,480)		5,133,218
Stockholders' equity								
Preferred Stock, \$0.01 par value		_		_		_		_
Common Stock, \$0.01 par value		126,193		_		_		126,193
Additional paid-in-capital		133,637,500	1	,500,030		_		135,137,530
Accumulated deficit	(	(116,355,777)	1	,230,170	42	8,480		(114,697,127)
Accumulated Other Comprehensive Income		(59,870)		_		_		(59,870)
Total stockholders' equity		17,348,046	2	,730,200	42	8,480		20,506,726
Total liabilities and stockholders' equity	\$	25,493,339	\$	146,605			\$	25,639,944

# Statement of Operations and Comprehensive Loss for the 3 months ended September 30, 2021

	For the 3 months ended September 30, 2021				
Statement of Operations and Comprehensive Loss	As Previously Reported	Restatement Adjustment	As restated		
Research and Development	\$ 1,628,467		\$ 1,628,467		
General and Administrative	1,338,616	_	1,338,616		
Change in Fair Value of Contingent Consideration	_	\$ 68,006	68,006		
Total Operating Expenses	2,967,083	68,006	3,035,089		
Operating Loss before Other Income	(2,967,083)	(68,006)	(3,035,089)		
Other (expense) income:					
Interest Income	259	_	259		
Total other (expense) income	259		259		
Loss before Income Tax Benefit (Expense)	(2,966,824)	(68,006)	(3,034,830)		
Income Tax Benefit (Expense)	_	_	_		
Net Loss	\$ (2,966,824)	\$ (68,006)	\$ (3,034,830)		
Weighted Average Shares Outstanding – Basic and Diluted	10,265,108	403,461	10,668,569		
Basic and Diluted net loss	\$ (0.29)		\$ (0.28)		
Other comprehensive loss:					
Net Loss	\$ (2,966,824)	\$ (68,006)	\$ (3,034,830)		
Foreign Currency Translation Adjustments	(44,734)		(44,734)		
Comprehensive Loss	\$ (3,011,558)	\$ (68,006)	\$ (3,079,564)		

# Statement of Operations and Comprehensive Loss for the 9 months ended September 30, 2021

Statement of Operations and Comprehensive Loss Reported restat	ements As restated  As 1249 (21)
Research and Development \$ 4,348,631	- \$ 4,348,631
General and Administrative 3,944,624	<b>—</b> 3,944,624
<u> </u>	(428,480)
Total Operating Expenses 8,293,255 (42)	7,864,775
Operating Loss before Other Income (8,293,255) 42	(7,864,775)
Other (expense) income:	
Gain on Forgiveness of Loan 278,190	<b>—</b> 278,190
Interest Income 841	— 841
Interest Expense (2,719)	<u>(2,719)</u>
Total other (expense) income 276,312	<b>—</b> 276,312
Loss before Income Tax Benefit (Expense) (8,016,943) 42	(7,588,463)
Income Tax Benefit (Expense)	
Loss before Income Tax Benefit (Expense) \$\\\\\\\\\\\\\\\\\\\\\\\\\\\\\\\\\\\\	\$ (7,588,463)
Weighted Average Shares Outstanding - Basic and Diluted 8,101,004 40	3,461 8,504,465
Basic and Diluted net loss \$ (0.99)	\$ (0.89)
Other comprehensive loss:	
Net Loss \$ (8,016,943) \$ 42	28,480 \$ (7,588,463)
Foreign Currency Translation Adjustments (59,068)	<b>—</b> (59,068)
Comprehensive Loss \$ (8,076,011) 42	\$ (7,647,531)

# Stockholders' Equity as of September 30, 2021

	As of September 30, 2021					
	As Previously	2020	2021 Restatements			
Stockholders' equity	Reported	Restatements		As restated		
Preferred Stock, \$0.01 par value	_	_	_	_		
Common Stock, \$0.01 par value	\$ 126,193	_	_	\$ 126,193		
Additional paid-in-capital	133,637,500	\$ 1,500,030	_	135,137,530		
Accumulated deficit	(116,355,777)	1,230,170	\$ 428,480	(114,697,127)		
Accumulated Other Comprehensive Income	(59,870)	_	_	(59,870)		
Total stockholders' equity	\$ 17,348,046	\$ 2,730,200	\$ 428,480	\$ 20,506,726		

# Statement of Cash Flows for the 9 months ended September 30, 2021

	As of September 30, 2021			
Statement of Cash Flows	As Previously Reported	2021 Restatement Adjustment	As restated	
Operating Activities				
Net loss	\$ (8,016,943)	\$ 428,480	\$ (7,588,463)	
Adjustments to Reconcile Net Loss to Net Cash Used in Operating Activities:				
Depreciation and Amortization of Intangible Assets	34,260	_	34,260	
Reduction of Right-of-Use Assets	133,514	_	133,514	
Stock-Based Compensation	629,306	_	629,306	
Change in Fair Value of Contingent Consideration	_	(428,480)	(428,480)	
Deferred Taxes	_	_	_	
Paycheck Protection Program Loan Forgiveness	_	(278,190)	(278,190)	
Goodwill Impairment Loss	_	_	_	
Intangible Asset Impairment Loss	_	_	_	
Changes in Operating Assets and Liabilities, Net of Effects of Business Acquired:	_		_	
Prepaid Expenses and Other Current Assets	107,940	_	107,940	
Refundable Tax Credit Receivable	(335,096)	_	(335,096)	
Other Assets	12,826	_	12,826	
Accounts Payable	(9,875)	_	(9,875)	
Lease Liabilities	(133,514)	_	(133,514)	
Accrued Expenses	100,050	_	100,050	
Net cash used in operating activities	(7,477,532)	(278,190)	(7,755,722)	
Net cash used in investing activities	(63,865)		(63,865)	
Financing Activities				
Proceeds from stock offerings	17,745,207	_	17,745,207	
Stock Issuance Costs	_	_	_	
Exercise of Warrants	50,001	_	50,001	
PPP loan forgiveness	(278,190)	278,190	_	
Repayment of Loan Payable	_	_	_	
Net cash provided by financing activities	17,517,018	278,190	17,795,208	
Effects of Exchange Rate Changes on Cash	(54,371)	_	(54,371)	
Net Cash Increase or decrease	9,921,250		9,921,250	
Cash, Including Restricted Cash, Beginning of Year	1,230,677		1,230,677	
Cash, Including Restricted Cash, End of Year	\$ 11,151,927	<u> </u>	\$ 11,151,927	

# Table of Contents

Item 16.Form 10-K/A Summary.

None.

### **SIGNATURES**

Pursuant to the requirements of Section 13 and 15(d) of the Securities Exchange Act of 1934, the registrant has duly caused this report to be signed on its behalf by the undersigned, thereunto duly authorized.

Date: July 6, 2022 By: /s/ Brian Strem

President and Chief Executive Officer

Pursuant to the requirements of the Securities Exchange Act of 1934, this report has been signed below by the following persons on behalf of the registrant and in the capacities and on the dates indicated:

Signature	Title	Date
/s/ Brian Strem Brian Strem	President and Chief Executive Officer (Principal executive officer, principal financial officer, and principal accounting officer)	July 6, 2022
/s/ Paul Chaney Paul Chaney	Director	July 6, 2022
/s/ Kenneth Gayron Kenneth Gayron	Director	July 6, 2022
/s/ Praveen Tyle Praveen Tyle	Director	July 6, 2022
/s/ David Hollander David Hollander	Director	July 6, 2022
/s/ Aron Shapiro Aron Shapiro	Director	July 6, 2022
/s/ Erin Parsons Erin Parsons	Director	July 6, 2022

# EXHIBIT INDEX

The following exhibits are filed as part of this Annual Report on Form 10-K/A. Where such filing is made by incorporation by reference to a previously filed document, such document is identified.

Exhibit Number	Description of Exhibit
2.1	Stock Purchase Agreement, dated as of March 7, 2016, by and among the Registrant and the Sellers named therein (previously filed as an exhibit to the Registrant's Current Report on Form 8-K filed on March 7, 2016 and incorporated by reference thereto).
2.2	Share Purchase Agreement, dated as of December 18, 2020, by and among the Registrant and the Sellers named therein (previously filed as an exhibit to the Registrant's Current Report on Form 8-K filed on December 21, 2020 and incorporated by reference thereto).
2.3	Stock Purchase Agreement, dated as of October 21, 2021, by and among the Registrant and the Sellers named therein (previously filed as an exhibit to the Registrant's Current Report on Form 8-K filed on October 26, 2021 and incorporated by reference thereto).
3.1	Restated Certificate of Incorporation of the Registrant (previously filed as an exhibit to the Registrant's Current Report on Form 8-K filed on February 20, 2015 and incorporated by reference thereto).
3.2	Certificate of Amendment to the Restated Certificate of Incorporation of the Registrant, filed July 10, 2018 (previously filed as an exhibit to the Registrant's Current Report on Form 8-K filed on July 11, 2018 and incorporated by reference thereto).
3.3	Certificate of Amendment to the Restated Certificate of Incorporation of the Registrant, filed August 28, 2019 (previously filed as an exhibit to the Registrant's Current Report on Form 8-K filed on August 29, 2019 and incorporated by reference thereto).
3.4	Certificate of Amendment to the Restated Certificate of Incorporation of the Registrant, filed June 25, 2020 (previously filed as an exhibit to the Registrant's Current Report on Form 8-K filed on November 8, 2021 and incorporated by reference thereto).
3.5	Certificate of Ownership and Merger of the Registrant, filed November 5, 2021 (previously filed as an exhibit to the Registrant's Current Report on Form 8-K filed on June 26, 2020 and incorporated by reference thereto).
3.6	Second Amended and Restated By-laws of the Registrant (previously filed as an exhibit to the Registrant's Current Report on Form 8-K filed on November 8, 2021 and incorporated by reference thereto).
3.7	Certificate of Designation of Preferences, Rights and Limitations of Series A Convertible Preferred Stock (previously filed as an exhibit to the Registrant's Current Report on Form 8-K filed on June 27, 2016 and incorporated by reference thereto).
3.8	Certificate of Designation of Preferences, Rights and Limitations of Series B Convertible Preferred Stock (previously filed as an exhibit to the Registrant's Current Report on Form 8-K filed on June 14, 2017 and incorporated by reference thereto).
3.9	Certificate of Designation of Preferences, Rights and Limitations of Series C Convertible Preferred Stock (previously filed as an exhibit to the Registrant's Current Report on Form 8-K filed on April 17, 2018 and incorporated by reference thereto).
3.10	Certificate of Designation of Preferences, Rights and Limitations of Series D Convertible Preferred Stock (previously filed as an exhibit to the Registrant's Current Report on Form 8-K filed on December 21, 2020 and incorporated by reference thereto).
	82

4.1	Description of Securities (previously filed as an exhibit to the Registrant's Annual Report on Form 10-K filed on March 24, 2020 and incorporated by reference thereto).
4.2	Specimen Stock Certificate evidencing the shares of common stock (previously filed as an exhibit to the Registrant's Registration Statement on Form S-1 filed on July 30, 2014 and incorporated by reference thereto).
4.4	Form of Common Stock Purchase Warrant, dated June 14, 2017 (previously filed as an exhibit to the Registrant's Registration Statement on Form S-1 filed on June 5, 2017 and incorporated by reference thereto).
4.5	Form of Common Stock Purchase Warrant, dated April 17, 2018 (previously filed as an exhibit to the Registrant's Current Report on Form 8-K filed on April 13, 2018 and incorporated by reference thereto).
4.6	Form of Common Stock Purchase Warrant, dated October 2, 2019 (previously filed as an exhibit to the Registrant's Current Report on Form 8-K filed on September 30, 2019 and incorporated by reference thereto).
4.7	Form of Common Stock Purchase Warrant, dated January 3, 2020 (previously filed as an exhibit to the Registrant's Current Report on Form 8-K filed on December 31, 2019 and incorporated by reference thereto).
4.8	Form of Common Stock Purchase Warrant, dated January 6, 2021 (previously filed as an exhibit to the Registrant's Current Report on Form 8-K filed on January 6, 2021 and incorporated by reference thereto).
4.9	Form of Common Stock Purchase Warrant, dated August 11, 2021 (previously filed as an exhibit to the Registrant's Current Report on Form 8-K filed on August 10, 2021 and incorporated by reference thereto).
4.10	Form of Placement Agent Warrant, dated August 11, 2021 (previously filed as an exhibit to the Registrant's Current Report on Form 8-K filed on August 10, 2021 and incorporated by reference thereto).
10.1#	2005 Equity Incentive Plan, as amended (previously filed as an exhibit to the Registrant's Registration Statement on Form S-1 filed on July 30, 2014 and incorporated by reference thereto).
10.2#	2014 Equity Incentive Plan, as amended (previously filed as an exhibit to the Registrant's Quarterly Report on Form 10-Q filed on August 12, 2021 and incorporated by reference thereto).
10.3#	Employee Stock Purchase Plan (previously filed as an exhibit to Amendment No. 3 to the Registrant's Registration Statement on Form S-1 filed on September 12, 2014 and incorporated by reference thereto).
10.4	Form of Indemnification Agreement (previously filed as an exhibit to the Registrant's Registration Statement on Form S-1 filed on July 30, 2014 and incorporated by reference thereto).
10.5#	Form of Notice of Stock Option Grant pertaining to the 2014 Equity Incentive Plan (previously filed as an exhibit to the Registrant's Registration Statement on Form S-1 filed on July 30, 2014 and incorporated by reference thereto).
10.6#	Form of Notice of Stock Unit Award pertaining to the 2014 Equity Incentive Plan (previously filed as an exhibit to the Registrant's Registration Statement on Form S-1 filed on July 30, 2014 and incorporated by reference thereto).
10.7†	Intellectual Property License Agreement, dated as of September 26, 2018, by and between the Registrant and SentrX Animal Care, Inc. (previously filed as an exhibit to the Registrant's Current Report on Form 8-K filed on October 2, 2018 and incorporated by reference thereto).
10.8	Kiora Pharmaceuticals, Inc. Amended and Restated Change in Control Severance Plan (previously filed as an exhibit to the Registrant's Current Report on Form 8-K filed on December 3, 2019 and incorporated by reference thereto).
10.9††	Exclusive Sub-License Agreement, dated as of September 12, 2013, by and between Jade Therapeutics, Inc. and Biotime, Inc. (previously filed as an exhibit to the Registrant's Annual Report on Form 10-K filed on March 4, 2020 and incorporated by reference thereto).

# Table of Contents

10.10††	Amendment No. 1 to Sub-License Agreement, dated as of September 18, 2015, by and between Jade Therapeutics, Inc. and Biotime, Inc. (previously filed as an exhibit to the Registrant's Annual Report on Form 10-K filed on March 4, 2020 and incorporated by reference thereto).
10.11††	Amendment No. 2 to Sub-License Agreement, dated as of February 17, 2016, by and between Jade Therapeutics, Inc. and Biotime, Inc. (previously filed as an exhibit to the Registrant's Annual Report on Form 10-K filed on March 4, 2020 and incorporated by reference thereto).
10.12	Registration Rights Agreement, dated as of December 18, 2020, by and among the Registrant and the Sellers listed therein (previously filed as an exhibit to the Registrant's Current Report on Form 8-K filed on December 21, 2020 and incorporated by reference thereto).
10.13	Registration Rights Agreement, dated as of January 5, 2021, by and among the Registrant and the Purchasers listed therein (previously filed as an exhibit to the Registrant's Current Report on Form 8-K filed on January 6, 2021 and incorporated by reference herein).
10.14#	Separation Agreement, dated as of January 31, 2022, by and between the Registrant and Stephen From. (previously filed as an exhibit to the Registrant's Current Report on Form 8-K filed on February 1, 2022 and incorporated by reference thereto)
10.15††	Patent and Know How Assignment Agreement, dated as of July 2, 2013, by and between Panoptes Pharma Ges.m.b.H and 4SC Discovery GmbH (previously filed as an exhibit to the Registrant's Annual Report on Form 10-K filed on March 25, 2021 and incorporated by reference thereto).
10.16††	Patent License Agreement, dated as of July 2, 2013, by and between Panoptes Pharma Ges.m.b.H. and 4SC Discovery GmbH (previously filed as an exhibit to the Registrant's Annual Report on Form 10-K filed on March 25, 2021 and incorporated by reference thereto).
10.17#	Employment Agreement, dated as of July 22, 2021, by and between the Registrant and Brian M. Strem (previously filed as an exhibit to the Registrant's Current Report on Form 8-K filed on July 26, 2021 and incorporated by reference thereto).
10.18#	Employment Agreement, dated as of October 21, 2021, by and between the Registrant and Eric J. Daniels (previously filed as an exhibit to the Registrant's Current Report on Form 8-K filed on October 26, 2021 and incorporated by reference thereto).
21.1	Subsidiaries of the Registrant (previously filed as an exhibit to the Registrant's Annual Report on Form 10-K filed on April 15, 2022 and incorporated by reference thereto).
23.1*	Consent of Independent Registered Public Accounting Firm.
31.1*	Certification of principal executive officer and principal financial and accounting officer pursuant to Rules 13a-15(e) and 15d-15(e), as adopted pursuant to Section 302 of the Sarbanes-Oxley Act of 2002.
32.1**	Certification of principal executive officer and principal financial and accounting officer pursuant to 18 U.S.C. Section 1350, as adopted pursuant to Section 906 of the Sarbanes-Oxley Act of 2002.
101.INS*	XBRL Instance Document.
101.SCH*	XBRL Taxonomy Extension Schema Document.
101.CAL*	XBRL Taxonomy Extension Calculation Linkbase Document.
101.DEF*	XBRL Taxonomy Extension Definition Linkbase Document.
101.LAB*	XBRL Taxonomy Extension Labels Linkbase Document.

- 101.PRE\* XBRL Taxonomy Extension Presentation Linkbase Document.
- 104\* Cover Page Interactive Data File (embedded within the Inline XBRL document)
- Filed herewith.
- \*\* This certification shall not be deemed "filed" for purposes of Section 18 of the Securities Exchange Act of 1934, or otherwise subject to the liability of that section, nor shall it be deemed to be incorporated by reference into any filing under the Securities Act of 1933 or the Securities Exchange Act of 1934.
- † Confidential treatment requested as to portions of the exhibit. Confidential materials omitted and filed separately with the Securities and Exchange Commission.
- †† Certain confidential portions of this exhibit were omitted because the identified confidential portions (i) are not material and (ii) would be competitively harmful if publicly disclosed.
- # Management contract or compensatory plan or arrangement.

#### CONSENT OF INDEPENDENT REGISTERED PUBLIC ACCOUNTING FIRM

We consent to the incorporation by reference in the registration statements (Nos. 333-255311, 333-231204 and 333-234255) on Form S-3 and (Nos. 333-241657, 333-202207, 333-209441, 333-216227, 333-223431 and 333-231207) on Form S-8 of Kiora Pharmaceuticals, Inc. (formerly Eyegate Pharmaceuticals, Inc.), of our report dated April 15, 2022, except for the effects of the restatement discussed in Note 2 to the financial statements, as to which the date is July 6, 2022, with respect to the balance sheets of Kiora Pharmaceuticals, Inc., as of December 31, 2021 and 2020, and the related statements of operations and comprehensive loss, stockholders' equity and cash flows for each of the years in the two-year period ended December 31, 2021, and the related notes (collectively the "financial statements"), which report appears in the December 31, 2021 annual report on Amendment No 1 to Form 10-K/A of Kiora Pharmaceuticals, Inc. Our report includes an explanatory paragraph about the existence of substantial doubt concerning the Company's ability to continue as a going concern.

/s/ EisnerAmper LLP EISNERAMPER LLP Iselin, New Jersey July 6, 2022

#### Certification

- I, Brian M. Strem, Ph.D., certify that:
- 1. I have reviewed this Annual Report on Form 10-K/A of Kiora Pharmaceuticals, Inc.;
- 2. Based on my knowledge, this report does not contain any untrue statement of a material fact or omit to state a material fact necessary to make the statements made, in light of the circumstances under which such statements were made, not misleading with respect to the period covered by this report;
- 3. Based on my knowledge, the financial statements, and other financial information included in this report, fairly present in all material respects the financial condition, results of operations and cash flows of the registrant as of, and for, the periods presented in this report;
- 4. I am responsible for establishing and maintaining disclosure controls and procedures (as defined in Exchange Act Rules 13a-15(e) and 15d-15(e)) and internal control over financial reporting (as defined in Exchange Act Rules 13a-15(f) and 15d-15(f)) for the registrant and have:
- a. Designed such disclosure controls and procedures, or caused such disclosure controls and procedures to be designed under our supervision, to ensure that material information relating to the registrant, including its consolidated subsidiaries, is made known to us by others within those entities, particularly during the period in which this report is being prepared;
- b. Designed such internal control over financial reporting, or caused such internal control over financial reporting to be designed under our supervision, to provide reasonable assurance regarding the reliability of financial reporting and the preparation of financial statements for external purposes in accordance with generally accepted accounting principles;
- c. Evaluated the effectiveness of the registrant's disclosure controls and procedures and presented in this report our conclusions about the effectiveness of the disclosure controls and procedures, as of the end of the period covered by this report based on such evaluation; and
- d. Disclosed in this report any change in the registrant's internal control over financial reporting that occurred during the registrant's most recent fiscal quarter (the registrant's fourth fiscal quarter in the case of an annual report) that has materially affected, or is reasonably likely to materially affect, the registrant's internal control over financial reporting; and
- 5. I have disclosed, based on my most recent evaluation of internal control over financial reporting, to the registrant's auditors and the audit committee of the registrant's board of directors (or persons performing the equivalent functions):
- a. All significant deficiencies and material weaknesses in the design or operation of internal control over financial reporting which are reasonably likely to adversely affect the registrant's ability to record, process, summarize and report financial information; and
- b. Any fraud, whether or not material, that involves management or other employees who have a significant role in the registrant's internal control over financial reporting.

Date: July 6, 2022

/s/ Brian M. Strem, Ph.D.

Brian M. Strem, Ph.D.
President and Chief Executive Officer
(Principal executive officer and principal financial and accounting officer)

### CERTIFICATION OF PERIODIC FINANCIAL REPORT PURSUANT TO 18 U.S.C. SECTION 1350

The undersigned officer of Kiora Pharmaceuticals, Inc. (the "Company") hereby certifies to his knowledge that the Company's Annual Report on Form 10-K/A for the year ended December 31, 2021 (the "Report") to which this certification is being furnished as an exhibit, as filed with the Securities and Exchange Commission on the date hereof, fully complies with the requirements of Section 13(a) or 15(d), as applicable, of the Securities Exchange Act of 1934, as amended (the "Exchange Act"), and that the information contained in the Report fairly presents, in all material respects, the financial condition and results of operations of the Company. This certification is provided solely pursuant to 18 U.S.C. Section 1350 and Item 601(b)(32) of Regulation S-K ("Item 601(b)(32)") promulgated under the Securities Act of 1933, as amended (the "Securities Act"), and the Exchange Act. In accordance with clause (ii) of Item 601(b)(32), this certification (A) shall not be deemed "filed" for purposes of Section 18 of the Exchange Act, or otherwise subject to the liability of that section, and (B) shall not be deemed to be incorporated by reference into any filing under the Securities Act or the Exchange Act, except to the extent that the Company specifically incorporates it by reference.

Date: July 6, 2022

/s/ Brian M. Strem, Ph.D.

Brian M. Strem, Ph.D.
President and Chief Executive Officer
(Principal executive officer and principal financial and accounting officer)